DYAL BAHAMAS POLICE FORCE



Statement of Common Purpose & Values

The Royal Bahamas Police Force, in partnership with all citizens, residents and visitors, exist to provide total quality law enforcement service, with emphasis on the maintenance of law and order, the preservation of peace, the prevention and detection of crime, the apprehension of offenders and the enforcement of all laws with which it is charged.

We shall perform our duties in a manner which respects individual human rights and which reflects fairness, sensitivity and compassion. Yet, we shall act in firm pursuit of all offenders of our laws, so as to ensure a safe and just society, where neither crime nor the fear of crime adversely affects the quality of life.

We shall accomplish these goals with a high degree of professionalism, through leadership and teams of individuals who are competent, ethical and dedicated. We shall discharge our duties with courage, integrity, loyalty and, being ever mindful of a changing environment, with a willingness to embrace justified criticism and the need for change.



Please address reply to: **Commissioner of Police**

Royal Bahamas Police Force Police Headquarters East Street P.O. Box N-458 Nassau, Bahamas

and quote Ref:

The Hon. Wayne R. Munroe, Q.C. Minister of National Security Ministry of National Security John F. Kennedy Drive Nassau, Bahamas

Dear Sir:

It is my distinct honor and pleasure to submit this report on the policing of the Islands of The Commonwealth of The Bahamas for the year ending December 31, 2023.

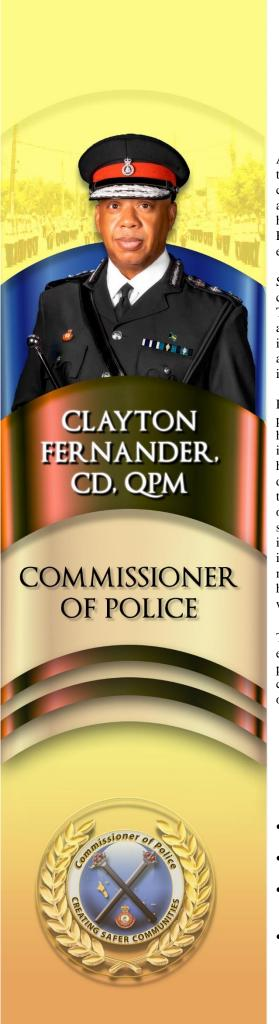
Clayton Fernander, CD, QPM. Commissioner of Police Royal Bahamas Police Force

Table of Contents

Commissioner's Foreword	
Organization and Administration	12
The Budget	14
Research & Policy Branch	16
Compstat - Nationwide Crime Analysis	
Nationwide Crime Statistics 2023 vs 2022	
Murder	
Sexual Offences	
Armed Robbery	
Housebreaking	
Stolen Vehicle	
New Providence District Crime Statistics 2023 vs 2022	
National Reported Crimes Breakdown 2023	
Grand Bahama & Northern Bahamas District (Abaco & Bimini) 2023 vs 2022	
Grand Bahama & Northern Bahamas District (Abaco & Bimini) Breakdown 2023	
Family Islands District Crimes 2023 vs 2022	
Family Islands District Crimes Breakdown 2023	
Cybercrime	40
Crime Scene Investigations	
Illegal Firearm Discovery and Seizure 2023	42
Dangerous Drugs Discoveries, Seizures and Arrests 2023	42
Missing Persons	
Other Police Activities	
Complaints Against Police Officers 2023	
Fire Calls – All Bahamas 2023 vs 2022	
Miscellaneous Incidents All Bahamas 2023 vs 2022	
Miscellaneous Breakdown 2023	
Domestic Related Cases	
Domestic Related Cases Breakdown	
Police Involved Shootings	
Suicide Incidents	
Drowning Incidents	
Sudden Death – Natural Causes	
Financial Crimes	
Immigration Violations	
Trafficking in Persons	
Traffic Incidents - All Bahamas 2023	
Training 2023	
Persons Arrested and Charged	
Quality Control Unit	65
Staff Office	
Central Intelligence Bureau/Justice Protection Unit	
Public Affairs & Communications.	69
Court Liaison Section	
Police Prosecutions Division	73
Magistrate's Court Police Division.	74
Disciplinary Tribunal	
Complaints & Corruption Branch	76
Acklins, Crooked Island & Cays Division	79
Andros Division.	
Berry Island & Chub Cay Division	81
Cat Island Division	82
Eleuthera Division	
Exuma, Ragged Island & Cays Division	85
Inagua Division	
Long Island Division	87
Mayaguana Division	88

San Salvador & Rum Cay Division	
Central Division	
Northwestern Division	
Paradise Island Division	
Tourism Police Division	95
Business Inspection and Licensing Section	
Canteen	
Police Transport Garage Department	
Maintenance Division	
Police Band Division	
Police Store	
Financial Support Services Section	
Communications Technology Branch	
Information Technology Department	
Real-Time Crime Centre	
Northeastern Division	
Southeastern Division	
Criminal Investigation Department	
Financial Crime Investigations Branch	
Interpol	
Electronic Monitoring Unit	
Firearms & Anti-Gang Task Force	
Cease Fire	
Drug Enforcement Unit	
Marine Division	
Abaco Division	
Abaco Prosecutions Department	132
Bimini, Cat Cay & Ocean Cay Division	
Business Licensing Division (GB)	
Communications Department (GB)	135
Complaints & Corruption Branch (GB)	136
Central Intelligence Bureau (GB)	137
Criminal Investigations Department (GB)	139
Drug Enforcement Unit (GB)	139
Financial Services & Police Canteen (GB)	
Fire Services (GB)	141
Information Technology Department (GB)	144
Maintenance Section (GB)	145
Mobile Patrol Division / Police Control Room (GB)	145
Rapid Response Unit, (GB)	146
Prosecution Division (GB)	148
Police Dog Section (GB)	149
Police Transport / Stores, GB	150
Traffic Division (GB)	152
Urban Renewal (GB)	155
Security & Intelligence Branch (GB)	155
West End Division (GB)	156
Anti-Gang & Firearms (GB)	157
Police Training College, (GB)	
Airport/ Harbor Division (GB)	
Central Division (GB)	
Eight Mile Rock Division (GB)	
Northeastern Division (GB)	
Southwestern Division (GB)	
Scientific Support Services	
Criminal Record Office	
Southwestern Division	
Cable Beach Division	
Western Division	
	173

Secure City Operation	176
Mobile Division	177
Fire Services	179
Traffic Division	182
Internal Security Division	
Urban Renewal	189
Police Reserve Division	
Human Resources Division	191
Employee Assistance Program Office	192
Domestic Violence Task force Unit	
Police Legal Division	197
Fox Hill Division	198
Eastern Division	199
Police Training College	202
Southern Division	204
South Central Division	
Security & Intelligence Branch	208
•	



Commissioner's Foreword

As Commissioner of Police, it is my honor to present the 2023 Annual Report for the Royal Bahamas Police Force. This report provides an overview of the prevailing crime landscape across our communities, offering insights into the challenges faced and the strategies employed to address them effectively. Moreover, the report highlights the collaborative endeavors undertaken by the Royal Bahamas Police Force in conjunction with relevant stakeholders to foster a safer and more secure environment for all inhabitants of The Bahamas.

Since stepping into the leadership role as Commissioner, I have reaffirmed my commitment to prioritizing and upholding transparency as the bedrock of my tenure. Through every word spoken and every action taken, I have held true to this ethos, as evident in our comprehensive public disclosures, community engagement initiatives, and presenting this annual report. It reinforces my pledge to openness and accountability in communicating the state of the organization's efforts and their implications for the well-being and protection of our communities.

Reflecting on the past year, the Force has encountered considerable hurdles, particularly in contending with quality-of-life offenses. These challenges have heightened apprehensions about crime levels, despite ongoing statistical evidence indicating a decline in major offenses compared to the preceding year. This highlights the complex landscape of law enforcement, where perceptions sometimes diverge from statistical realities. Recognizing the urgency of the current situation, the force acted swiftly, implementing focused initiatives to tackle not just major offenses, but also to assuage public concerns about crime. Through concerted efforts such as increased police presence, targeted operations, and proactive community involvement, we observed a marked reduction in crimes across the board in 2023, including property crimes and crimes against the person, particularly in incidents of murder, armed robbery, and housebreaking. This highlights the success of our holistic strategy and resolute focus, confirming our dedication to protecting the welfare of our communities.

The 2023 Commissioner's Policing Plan served as a strategic roadmap for our efforts throughout the year, guiding us towards tangible outcomes and results. Each priority area outlined in the plan played an integral role in shaping our approach to crime prevention and law enforcement. Here's how these priorities helped us achieve our goals:

- 1. Enhance Community Policing to Prevent Crime: Recognizing the public as a vital asset, we took immediate steps to strengthen our ties with the communities we serve. By augmenting our manpower and expanding programs at the various urban renewal centers, we partnered with civic groups to implement a series of impactful initiatives:
- After-school tutoring programs that offer academic support and mentorship to students from underserved communities;
- Seniors' fitness programs aimed at promoting physical well-being, social interaction, and healthy aging among older adults;
- Community outreach events, such as prayer walks, feeding programs, and youth mentorship sessions that fostered unity, resilience, and a sense of belonging among residents;
- Job readiness workshops, vocational training programs, and entrepreneurship initiatives that provide residents with opportunities for economic empowerment and self-sufficiency; and



 Demolition of abandoned buildings that serve as havens for drugs and crime, removal of derelict vehicles, and other efforts aimed at enhancing community safety and cleanliness.

This approach enabled us to cultivate trust, gather valuable intelligence, and proactively address issues before they escalated. By spearheading community engagement initiatives and outreach programs, we built stronger partnerships with residents, empowering them to play an active role in crime prevention efforts.

2. Adopt a Zero-Tolerance Approach to Minor and Major Crimes: Implementing a zero-tolerance policy sent a clear message that criminal behavior would not be tolerated, regardless of its scale. I mandated that, alongside major crimes, we prioritize targeting small offenses without exception. This included addressing traffic infractions, business liquor license violations, petty thefts, assaults and other miscellaneous crimes with the same rigor as more serious offences. This holistic strategy ensured that no crime, big or small, was overlooked. Moreover, it allowed us to maintain a proactive stance in deterring criminal activity at all levels and swiftly taking action against offenders. As a result, our community became safer for all residents and businesses.

3. Restructure Internal Processes to Support Crime Prevention Strategies:

Overhauling internal processes proved pivotal in our efforts to combat crime. Streamlining our operations enabled us to allocate resources more effectively. We optimized workflows and fostered seamless coordination between departments, instituting measures such as facilitating officer transfers to supplement human resources at different police stations and expanding the array of training courses available at our training academy. Additionally, we eliminated bureaucratic obstacles that hindered the procurement of essential resources crucial to officers executing their duties effectively. These reforms bolstered our capacity to implement immediate crime prevention strategies to our communities.

- **4.** Collaborate with Law Enforcement Partners to Enhance Policing Capacity: Our collaboration with various law enforcement agencies proved helpful in strengthening our crime-fighting efforts. By joining forces with partners such as the Royal Bahamas Defense Force and the US Coast Guard, we tapped into additional resources and expertise. Through joint operations and robust information-sharing initiatives, we not only amplified our collective impact but also fortified our overall policing capacity. These collaborative efforts significantly heightened our ability to address crime effectively across multiple fronts, including at sea rescues and drug seizures.
- 5. Implement Proactive Measures to Address Youth and Gang Violence: Taking a proactive approach to addressing youth and gang violence involved engaging with at-risk populations, providing support and intervention programs, and targeting known gang hotspots and prolific offenders. We placed police resource officers in our high schools to provide not only safety and security but to serve as role models through positive behavior and mentorship. By addressing root causes and intervening early, we aimed to prevent the escalation of violence and reduce crime rates in affected communities.
- **6. Utilize Technology for Crime Prevention and Police Operations**: Embracing technology played another key role in enhancing our crime prevention and police operations. By leveraging tools such as surveillance cameras, drones, body-worn cameras and communication systems, we improved our ability to detect, investigate, and respond to criminal activity more effectively. Overall, the implementation of these priority areas enabled us to make significant strides in our mission to uphold transparency, public safety and security. Through a combination of community engagement, strategic partnerships, proactive measures, and technological advancements, we were able to address emerging challenges and achieve tangible



results in reducing crime rates and enhancing the quality of life for all visitors and residents.

Preliminary figures for 2023 indicate that overall crime throughout the Commonwealth of The Bahamas decreased by 21% when compared to 2022. Crimes against the person decreased by 26% and crimes against the property decreased by 19%. The rate of crime in New Providence and the Grand Bahama District decreased by 23% and 15% respectively. The Family Islands District crimes remained unchanged when compared to 2022.

In 2023, the hardworking efforts of the police resulted in the arrest of 16,406 individuals for a range of offenses across the Commonwealth of the Bahamas. Among them, 11,516 individuals were formally charged and brought before the courts, reflecting a notable 69% charge rate for major and minor crimes. This marks a 16% increase compared to the previous year, when 9,918 individuals faced charges. Additionally, there were 5,101 court returns from the Magistrates Court, including 3,477 convictions, 23 cases were discharged due to the defendant's death, 159 cases were acquitted at the end of the trial, 963 cases were discharged by the court, and 479 cases were withdrawn by the virtual complainant.

In conjunction with the strategies outlined in the Commissioner's Policing Plan 2022, the Force's remarkable accomplishments can also be attributed to a spectrum of initiatives, including a steadfast commitment to our strategy of bolstering police visibility throughout the Commonwealth. Recognizing the preventive impact of heightened police presence, we procured 100 trucks to facilitate daily operations aimed at targeting hotspots and prolific offenders, ensuring swift response and effective deterrence. This investment is complemented by our organization's allocation of over \$600,000 towards the maintenance of its current fleet of vehicles, aircraft, marine resources, police stations, and other work spaces in order to maintain compliance with the Health and Safety at Work Act.

In line with our commitment to enhancing police visibility, a pivotal aspect of our strategy encompassed the ongoing implementation of several key operations, including CEASFIRE, Secure City, and Saturation Patrol, which formed the backbone of our proactive approach to crime prevention and control. The objectives for the operations included:

- Flooding our streets with saturated patrols, particularly in hotspot areas;
- Tracking down wanted suspects for serious crimes and hauling them before court:
- Targeting and disrupting prolific gang members;
- Targeting and disrupting prolific drug peddlers within communities; and
- Engaging in intelligence-led operations using on the ground optics as well as state of the art technology.

As a direct outcome of our intensified police presence and our commitment to crime deterrence, rigorous road checks and aggressive stop-and-search tactics were employed, resulting in the removal of 355 illegal firearms and 8,995 rounds of ammunition from the streets. This led to 474 suspects charged with possession of illegal firearms. Simultaneously, our efforts to combat drug-related offenses were substantial, with the seizure of 10,385.57lbs of marijuana and 4,598.13lbs of cocaine resulting in the arrest of 1,504 suspects, of which, 1,184 were charged.

Our traffic initiatives, another key priority, bore fruit with a notable 14% decrease in traffic fatalities for the second consecutive year. Through thousands of traffic stops, strict enforcement of traffic laws, and the utilization of speed guns, we endeavored to create safer roadways. Over 25,000 fixed penalty notices were issued, and 11,023 road accident reports were investigated, contributing to a safer traffic environment for all.



Remaining at the forefront of technological advancements, our Real Time Crime Center integrated tools such as ShotSpotter, CCTV, police body-worn cameras, and Marco's Alert to facilitate crime investigations, leading to the arrest and prosecution of countless individuals involved in criminal activities. We leverage various social media platforms to share information about crime and preventive measures, actively encouraging community feedback and engagement. The deployment of drones further enhanced our crime-fighting capabilities, reflecting our commitment to staying on the cutting edge of law enforcement technology.

Investing in our human resources was pivotal in elevating our policing standards. Ongoing training initiatives have improved the professionalism and investigative abilities of our officers. Notably, the case file preparation process underwent enhancements, resulting in more successful prosecutions and higher conviction rates. The training of 735 law enforcement officers, including recruits and officers from partner agencies, exemplifies our commitment to continuous improvement. We graduated 4 squads of recruits from the training college, totaling 138 officers, and 3 squads of Police Reserves, totaling 116 officers. With these new additions, the end of 2023, RBPF manpower stood at 3,956, including 2,698 sworn officers and 1,258 police reserves, despite the loss of 94 officers due to attrition. However, challenges loom on the horizon as the Force faces further attrition, with additional officers expected to retire or commence pre-retirement leave by the end of 2024. The recruitment exercise planned for the year aims to rebuild the force's strength. Navigating these challenges requires strategic realignment of the force's ranks to efficiently manage manpower resources at all police stations throughout the Bahamas.

Building on our ongoing investments in human resources, I was pleased to announce the promotion of 721 dedicated officers to various ranks within our esteemed force as part of our attrition review. This includes the elevation of 36 Superintendents to Chief Superintendents, 85 Assistant Superintendents to Superintendents, 129 Inspectors to Assistant Superintendents, 251 Sergeants to Inspectors, 115 Corporals to Sergeants, and 105 Constables to Corporals. These promotions reflect our commitment to recognizing the hard work, dedication, and excellence demonstrated by our officers. They will significantly enhance our force's capacity to manage crime effectively by empowering these officers with greater responsibilities and leadership roles. This strategic move will bolster our operational efficiency, improve oversight and mentorship, and ensure a higher level of supervision and discipline within the ranks. I am confident that these newly promoted officers will bring renewed energy, innovative approaches, and a steadfast commitment to their roles, thereby significantly contributing to our mission of maintaining law and order and ensuring the safety and security of our communities.

Despite the organization's overall success over the year, it grapples with persistent productivity challenges stemming from sick leave and prolonged sedentary work hours. In the past year alone, the company suffered significant financial setbacks, including approximately \$7.5m in lost productivity due to sick leave, \$1.85m due to employee absences for industrial reasons, and an additional \$19k attributable to extended sedentary work periods. However, it's noteworthy that these losses have seen an increase in cost by \$1.1m compared to 2022, when overall productivity losses were valued at \$6.4m.

Our community outreach programs, including Urban Renewal, the National Crime Prevention Office, and the National Neighborhood Watch Council, played a crucial role in educating the public on road safety, domestic violence, and crime prevention. These initiatives served a dual purpose by fostering closer ties between the police and the community.

Compassion remained at the forefront of our interactions with victims of serious crimes. Through family meetings, follow-up telephone calls, and agency referrals



for counseling, we endeavored to provide support and assistance to those affected. Collaborative efforts with other law enforcement agencies, such as the Royal Bahamas Defense Force, the Bahamas Department of Immigration, and the Bahamas Customs Department, were instrumental in addressing the overall fight against crime.

As the Commissioner of Police, I am proud to highlight the significant enhancements we have made to our human resources, resulting in a positive transformation in our interactions with the public. The dedicated men and women of our organization consistently demonstrate the resilience to navigate and overcome the challenging demands placed upon them. They confront each challenge with determination, yielding commendable results. I wholeheartedly endorse and support these proactive measures. I extend my sincere gratitude to each member of the force for their commitment, dedication, and the unparalleled job they consistently deliver. Thank you all for your unwavering dedication and outstanding performance.

The dynamic nature of the environment in which the Force operates demands constant adaptation. This journey has illuminated a crucial truth: our response to crime and our engagement with the public must be in a perpetual state of refinement. The evolving landscape of 21st-century policing necessitates a deep understanding of the motivations driving criminal behavior and the application of viable techniques. Our crime-fighting strategies and policing initiatives are not static; they evolve to build safer communities through sustained public support, open discourse, and active participation.

As we forge ahead in our shared mission to cultivate a society where safety and justice are for all, my vision extends into the horizon of 2024. Policing, a collective endeavor, hinges on the unwavering support of every facet of our society and each citizen to decide that maintaining rule and order is paramount. I wholeheartedly commit to actively collaborating with the criminal justice system, civic organizations, community leaders, and all those fervently yearn to witness our nation prosper. The Royal Bahamas Police Force stands resolute in its duty, poised not to retreat but to fortify its efforts with even greater boldness, reaching beyond conventional bounds to safeguard peace for all who visit and call this land home. To realize this commitment, I have identified 7 pivotal priority areas that will steer and strengthen the force's efforts, including:

- Priority 1: Expand Urban Renewal Initiatives to Bolster "Clear, Hold and Build" Strategy;
- Priority 2: Infuse Community Participation in Crime Prevention;
- Priority 3: Activate Comprehensive Gang Intervention and Rehabilitation Protocol to Prevent Recruitment;
- Priority 4: Amplify School-Based Policing using Crime Prevention Initiatives to Protect at-Risk Youth;
- Priority 5: Coordinate Intelligence Sharing and Collaboration to Aid Police Operations, Avert Criminal Risk and Prevent Crime;
- Priority 6: Dynamic Integration of Police Technologies to Prevent and Detect Crime; and
- Priority 7: Enhance Prosecutorial Product to Increase Conviction Rate and Reduce Recidivism.

With these priorities shaping our journey ahead, I am confident that we will continue to make substantial progress in creating a safer, more prosperous future that welcomes all who visit and reside in our communities.

Organization and Administration

The Royal Bahamas Police Force is commanded by the Commissioner of Police, Clayton Fernander, QPM. The Commissioner is supported by the Deputy Commissioner of Police, Mr. Leamond Deleveaux, who is charged with Discipline, Prosecutions, Family Islands and Grand Bahama. The Commissioner is further supported by 1 Senior Assistant Commissioner and 12 Assistant Commissioners of Police.

The responsibility for the daily management of the Force is shared between the members of the Senior Executive Leadership Team under the following restructured portfolios:

- SACP Kirkwood Andrews Corporate Services
- ACP Zhivago Dames Information & Communications Technology
- ACP Kenwood Taylor -Family Islands District
- ACP Warren Johnson Crime
- ACP Roberto Goodman Drug Enforcement
- ACP Shanta Knowles Grand Bahama & Northern Bahamas
- ACP Earl Thompson Scientific Support
- ACP Damien Robinson Saturation Patrols, Operations & National Events
- ACP Anthony Rolle Urban Renewal
- ACP Janet McKenzie Human Resources
- ACP Rodger Thompson Legal Affairs
- ACP Dr. Chaswell Hanna School Based Policing & Training
- ACP Dwight Adderley Intelligence

The Force remained divided into 3 districts including:

- New Providence District;
- Grand Bahama and the Northern Bahamas (including Bimini and Abaco); and
- The Family Islands District (including the Central and Southern Bahamas).

Strength of the Force

The strength of the Royal Bahamas Police Force as at December 31, 2023 stood at 3,956 members. This figure includes 2,698 sworn police officers, 1,258 police reserves.



ROYAL BAHAMAS POLICE FORCE





MR. LEAMOND DELEVEAUX, OM, KPM DEPUTY COMMISSIONER OF POLICE



MR. CLAYTON FERNANDER, CD, QPM COMMISSIONER OF POLICE



MR. KIRKWOOD ANDREWS, OM, MSc SR. ASSISTANT COMMISSIONER



ASSISTANT COMMISSIONER



MR. ZHIVAGO DAMES, OM, MBA ASSISTANT COMMISSIONER



MR. KENWOOD TAYLOR, OM ASSISTANT COMMISSIONER



MR. ANTHONY ROLLE, BA ASSISTANT COMMISSIONER



MRS. JANET MCKENZIE, MSc ASSISTANT COMMISSIONER



MR. WARREN JOHNSON ASSISTANT COMMISSIONER



MR. ROBERTO GOODMAN ASSISTANT COMMISSIONER



DR. RODGER THOMPSON **ASSISTANT COMMISSIONER**



MS. SHANTA KNOWLES ASSISTANT COMMISSIONER



ASSISTANT COMMISSIONER

SENIOR EXECUTIVE LEADERSHIP TEAM



JULY 2022 – JUNE 2023 PERSONAL EMOLUMENTS

Items Approved Estimation (Budget Amount) Revised Alloc		Revised Allocation
Wages & Salaries	\$99,336,981	\$97,327,115
Allowances	\$15,641,940	\$15,715,317
TOTAL	\$114,978,921	\$113,042,432

RECURRENT EXPENDITURE

Approved Estimation	Revised Allocation
\$12,130,633	-

TOTAL RBPF EXPENSES, for period in review

Revised Approved Estimates (Budget)	Approved Estimation	Revised Allocation
-	\$127,109,554	\$123,808,795

ROYAL BAHAMAS POLICE FORCE JULY 2023 – JUNE 2024 BUDGET PERIOD

PERSONAL EMOLUMENTS

Items	Approved Estimation (Budget Amount)	Revised Allocation	Amount Released	Commitment & Expenditure
Wages & Salaries	\$99,336,981	\$97,327,115	\$97,357,115	\$98,399,440
Allowances	\$15,641,940	\$15,715,317	\$15,685,317	\$16,577,854
TOTAL	\$114,978,921	\$113,042,432	\$113,042,432	\$114,977,294

RECURRENT EXPENDITURE, for period in review

Approved Budget Amount	Amount Released	Amount Used	Amount Available In Budget
\$12,130,633	\$10,784,063	\$5,020,363	-\$1,539,718

TOTAL RBPF EXPENSES

Revised Approved Estimates (Budget)	Approved Estimation	Revised Allocation	Amount Released	Commitment & Expenditure	Uncommitted Balance
-	\$127,109,554	\$123,808,795	\$123,826,495	\$127,283,376	\$3,456,819



JANUARY 2023 – JUNE 2023 PERSONAL EMOLUMENTS

Items	Approved Estimation (Budget Amount)	Revised Allocation
Wages & Salaries	\$97,717,381	\$97,717,381
Allowances	\$15,906,930	\$15,156,930
TOTAL	\$113,624,311	\$112,874,311

RECURRENT EXPENDITURE

Approved Estimation	Revised Allocation
\$12,972,466	\$12,972,466

ROYAL BAHAMAS POLICE FORCE JULY 2023 – DECEMBER 2023 BUDGET PERIOD

PERSONAL EMOLUMENTS

Items	Approved Estimation (Budget Amount)	Revised Allocation	Amount Released	Commitment & Expenditure
Wages & Salaries	\$97,717,381	\$97,717,381	\$73,303,036	\$49,146,877
Allowances	\$15,906,930	\$15,156,930	\$8,925, 965	\$7,840,062
TOTAL	\$113,624,3111	\$112,874,311	\$82,229,001	\$56,986,939

RECURRENT EXPENDITURE, for period in review

Approved Budget Amount	Amount Released
\$12,972,466	\$6,692,866

TOTAL RBPF EXPENSES

Revised Approved Estimates (Budget)	Approved Estimation
\$126,596,777	\$126,596,777

Research & Policy Branch



Mr. Ricardo Adderley, MBA Chief Superintendent of Police Director of Research and Policy Branch

The Research and Policy Branch (RPB) is responsible for the organizational growth of the Royal Bahamas Police Force through empirical research, policy development and a systematic review of functional processes in an overall effort to improve procedural efficiencies and effectiveness.

The Branch is responsible for amalgamating the Force's Annual Reports, Productivity Reports, Deficiency Reports and other Special Reports requested by the Commissioner of Police. The daily operation of the Research and Policy Branch is headed by Chief Superintendent Ricardo J. Adderley, who is assisted by 1 Assistant Superintendent, 2 Inspectors, 1 Sergeant, 2 Corporals, 8 Constables and 1 Civilian.

The Branch has oversight of the following portfolios:

- Annual Reports, Quarterly Reports, Mid-Year Reports, and Productivity Reports;
- COMPSTAT Documentation and Facilitation;
- Statistics and Crime Analysis:
- Policy Development, Analysis, Audits, and Assessment Reports;
- Empirical Research, Questionnaires, Discussion Papers, and Documentation;
- Special Projects;
- Organizational Development and Restructuring;
- Geographic Information System (GIS);
- Data Integrity;
- Vetting, Normalizing and Curing Data;
- COGNOS Queries, IJS Cure & Transfer, & AS400 (CMS) Architecture;
- Graphic Designs and Desktop Publishing;
- Website, Intranet & Social Media Update and Maintenance; and
- Website: www.royalbahamaspolice.org, Twitter: @RBPFPolice, Facebook: RBPF Force, YouTube: Police RBPF, TikTok: @royalbahamaspoliceforce

RPB Activity

For the period in review, the Research and Policy Branch engaged in a total of 5,477 activities, including research, consultations, and documentation as outlined in table below.

Activity	Total
COMPSTAT Report	52
COMPSTAT PowerPoint Presentations	52
Productivity Delinquency Report	52
Quality Control Deficiency Report	52
Year to Date Report	52
Monthly Reports	12
Quarterly Reports	4
Half Year Report	2
End of Year Report (Preliminary Stats)	1
Murder Demographics 2023	1
Traffic Fatality Demographics 2023	1
GIS Weekly Crime Maps	52
OTH Report – Ministry of National Security	10
PMDU Report – Ministry of National Security	12
Data for National Budget 2023 – Ministry of National Security	1
Domestic Matters 2023	1
Police Involved Shootings 2023	1

Statistics for Crimes Committed from 2016 to October 2023 – Ministry of Social Services &	1
Urban Development	
Biography for Commanding Officers	1
Suicides 2023	1
Attempted Suicides 2023	1
Drowning 2023	1
BOLOS & Traffic Warrants 2016 – 2023	1
Active Criminal Warrants 2023	1
Social Media & Cyber Crimes 2022-2023	1
National Reported Crimes Crime & Detection Rates 2020 – 2023	1
Hurricane Preparedness Manual 2023	1
ShotSpotter Demographics	52
Weekly Productivity Reports	52
YTD National Crime Statistics – Crimes Against Persons 2023 vs 2022 vs 2021 – Ministry of	1
National Security	1
YTD Crimes – US Embassy	1
Human Rights Questionnaire – US Embassy	1
Violent Crimes and Prosecutions – US Embassy	1
Update of Organizational Charts & Remits	2
External Documentation Support – Print & Bind	20
COP to PM Weekly Brief- Document amalgamation/printing/binding	52
Total	550

Activity- Web & Social Media	Total
Intranet Update –Circulars	13
Intranet Update – Force Orders	38
Intranet Update – Operation Orders	106
Intranet Banner	17
Intranet Highlights	36
Website Update – Crime Reports	221
Website Update – Breaking News	20
Website Update – Police News	38
Firearm/Ammunition Ticker Update	52
In Memoriam Update (Website, Twitter, FB, Instagram)	56
Missing Person Update (Website, Twitter, FB, Instagram)	26
Wanted Person Update (Website, Twitter, FB, Instagram)	144
Live Streams/Video Upload (Website, Twitter, FB, Instagram, YouTube)	62
Social Media Highlights	3,788
Total	4,617

Activity – Graphic Designs, Desktop Publishing & Printing					
184 Years Logo	1				
184 Years Logo Water Bottle Labels	5				
BPF & COP Christmas Card 2023	1				
Commissioner's Meet The Press 2023 Cover	1				
COMPSTAT Commander Name Cards	26				
COMPSTAT Notes 2023 Cover Page	20				
End of Year Report Cover	1				
Happy New Year Remarks from COP	1				
Hurricane Preparedness Manual 2023 (Front Cover)	1				
Hurricane Preparedness Manual 2023 (Rear Cover)	1				
Monthly Report Cover	12				

Nationwide Crime Statistics Cover	1
Police Month Web Poster	1
Mother's Day Poster	1
Father's Day Poster	1
RBPF Business Card Design	200
SELT Website Banner	1
Weekly Productivity Report Cover	35
Total	310

Productivity Loss

For the period in review, the Branch recorded a total of 576 certified sick days at a productivity loss of \$150,528. The Division also recorded 365 industrial sick days.

Compstat Nationwide Crime Analysis 2023 vs 2022

Preliminary figures for 2023 indicate that major crimes decreased by 21% with 3,153 cases, compared to 3,979 in 2022. There were regional decreases in New Providence and Grand Bahama and the Northern Bahamas at rates of 23% and 15% respectively, compared to 2022. The rate of crime in the Family Islands District remain unchanged when compared to 2022.

Crimes against the property decreased by 19% with 2,356 incidents, compared to 2,907 in 2022. There were regional decreases in crimes against the property across the board for 2023 at rates of 22% in New Providence, 10% in Grand Bahama and 4% in the Family Islands District. Crimes against the person decreased by 26%, with 797 incidents, compared to 1,072 in 2022. There were regional decreases at rates of 27% in New Providence and 35% in Grand Bahama. Crimes against the person in the Family Islands District increased by 33%.

Homicides decreased by 14% with 110 incidents, compared to 128 in 2022. There were 106 murders in New Providence, 3 in Grand Bahama and 1 in the Family Islands District, with an overall solvency rate of 65%. Victims between the ages of 18 and 45 represent 89% of all homicides. Retaliation, gang and conflict were the most common motives for murder, representing 65% collectively. Based on preliminary figures, homicides were more likely to occur on a Saturday and Sunday than any other day of the week. Homicides were more prevalent in the **Southern**, **Southeastern** and **Southern Divisions**, accounting for 41% of the overall total. Firearms were used in the commission of 98 homicides and fatal gunshot wounds remain the leading cause of death in these matters.

Armed Robberies decreased by 34% with 368 incidents, compared to 555 in 2022. Armed robberies were more prevalent in the **Southwestern** and **Southeastern Divisions**, accounting for 37% of the overall total. Based on preliminary figures, armed robberies were more likely to occur on a Thursday and Sunday than any other day of the week and these incidents peak between the hours of 5pm and 11pm. Most armed robberies occurred at the street level, residences and at businesses respectively. Firearms continue to be the weapon of choice for the commission of armed robberies. Notably, there were 171 vehicles taken in the commission of armed robbery incidents for 2023. Twelve percent of vehicles taken during armed robberies were recovered. Males represent the highest percentage of victims of armed robbery at 60%, compared to female victims at 40%.

Robberies decreased by 44% with 70 incidents, compared to 124 in 2022. Robberies were more prevalent in the **Central**, **Southeastern** and **South Central Divisions**, accounting for 50% of the overall total. Based on preliminary figures, robberies were more likely to occur on a Friday and Sunday than any other day of the week and these incidents peak between the hours of 8am and 4pm. Males represent the highest percentage of victims at 67%, compared to female victims at 33%.

Stolen vehicles decreased by 22% with 257 incidents, compared to 330 in 2022. **Nissans** were the most targeted vehicles of choice, representing 36% of all vehicles stolen. The Nissan Note and March were the predominant models stolen, while residences were the most targeted locations. Stolen vehicles were mostly reported in the **Southwestern Division**, accounting for 15% of the overall total. Thirty-six percent of all stolen vehicles in 2023 were recovered.

N.B. These are preliminary figures and are subject to change. Research and Policy Branch, RBPF

Stealing from vehicles decreased by 38% with 253 incidents, compared to 410 in 2022. The most frequent items stolen included cash, cellular phones, and personal effects. Nissan Notes were mostly targeted, with Honda Accords trending close behind. Based on preliminary figures, stealing from vehicles were more likely to occur on a Saturday than any other day of the week. Stealing from vehicle cases were mostly reported in the **South Central Division**, accounting for 18% of recorded cases.

Housebreakings decreased by 27% with 372 incidents, compared to 507 in 2022. The **New Providence District** accounted for 254 or 68% of all housebreakings, most of which occurred in the **Southwestern Division**, accounting for 19% of all cases. **Grand Bahama**, including **Abaco and Bimini**, accounted for 59 or 16% of housebreakings, most of which occurred in **Abaco** and the **Southwestern Divisions**, accounting for 36 incidents. The **Family Islands District** accounted for 59 or 16%, most of which occurred in Andros with 21 incidents.

Shop Breakings decreased by 28% with 375 incidents, compared to 524 in 2022. The **New Providence District** accounted for 239 or 64% of all Shop Breakings, most of which occurred in the **Northeastern Division**, accounting for 15% of all cases. **Grand Bahama**, including **Abaco and Bimini**, accounted for 62 or 17% of Shop Breakings, most of which occurred in the **Central and Abaco Divisions**, accounting for 31 incidents. The **Family Islands District** accounted for 74 or 20%, most of which occurred in Eleuthera, Exuma and Andros with a collective 54 incidents. Based on preliminary figures, Shop Breakings were more likely to occur on a Saturday than any other day of the week.

For the period in review, a total of 355 **firearms** and 8,995 rounds of ammunition were discovered and/or seized throughout the Commonwealth of The Bahamas. As a result, 474 persons were charged with possession of illegal firearms. Additionally, **ShotSpotter** detected a total of 1,357 gunshot incidents, consisting of 789 multiple shots, 441 single shots and 127 probable shot incidents, totaling 4,989 rounds discharged.

Notably, the officers of the Royal Bahamas Police Force conducted 16,406 field check patrols, 45,655 stop and search profiles, 683 road checks and 668 search warrants throughout the Commonwealth of The Bahamas. As a result of these efforts, 16,950 persons were arrested for various major and minor offences. Of this number, 11,516 persons were charged and placed before the Court, representing a 69% charge rate. This figure represents a 16% increase over 2022 when 9,918 persons charged. There were 5,101 court returns from the Magistrates Court including 3,477 convictions, 23 cases were discharged due to the defendant's death, 159 cases were acquitted at the end of trial, 963 cases were discharged by the court and 479 cases were withdrawn by the virtual complainant.

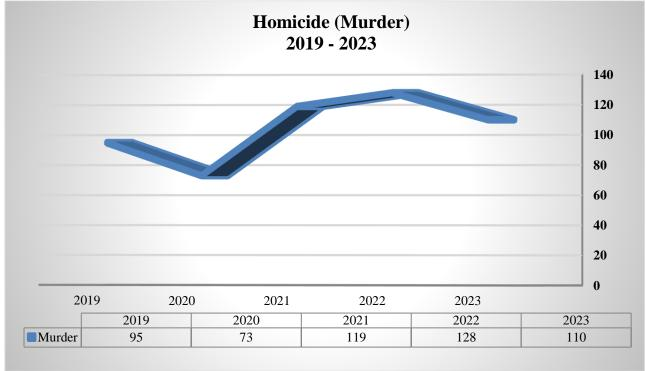
Nationwide Crime Statistics All Bahamas - 2023 vs 2022

Crimes Against Person	2023	2022	% CHANGE
Murder	110	128	-14
Attempted Murder	35	47	-26
Manslaughter	3	4	-25
Rape	61	55	11
Attempted Rape	9	10	-10
Unlawful Sexual Intercourse	134	139	-4
Armed Robbery	368	555	-34
Robbery	70	124	-44
Attempted Robbery	7	10	-30
Sub-Total	797	1072	-26
Crimes Against Property	2023	2022	% CHANGE
Burglary	61	98	-38
Housebreaking	372	507	-27
Shop Breaking	375	524	-28
Stealing	1038	1038	0
Stealing from Vehicle	253	410	-38
Stolen Vehicle	257	330	-22
Sub-Total	2356	2907	-19
Total	3153	3979	-21

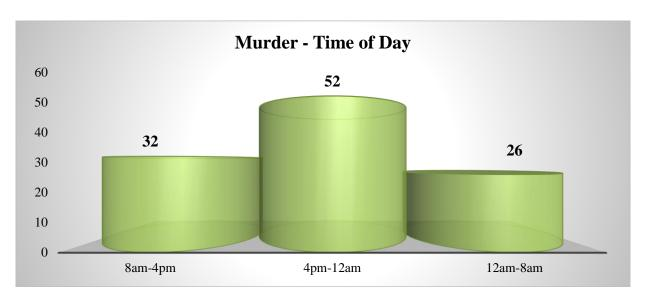
 $\it N.B.$ These are preliminary figures and are subject to change. Research and Policy Branch, $\it HQ.$

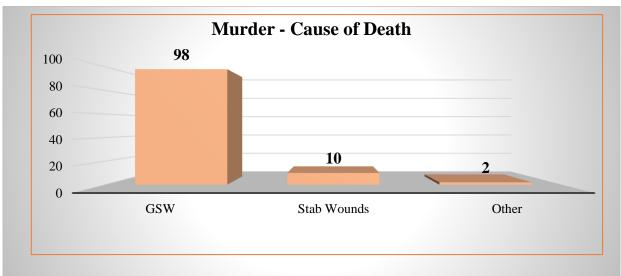
Murder

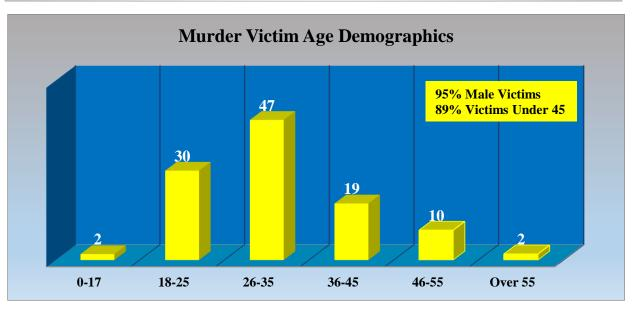
In 2023, murders decreased by 14% with 110 cases compared to 128 in 2022.

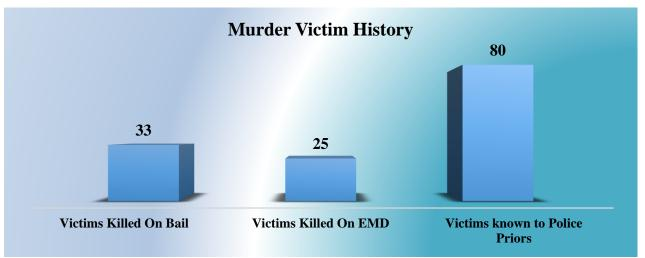




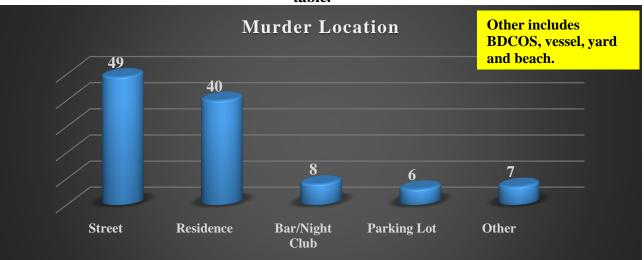








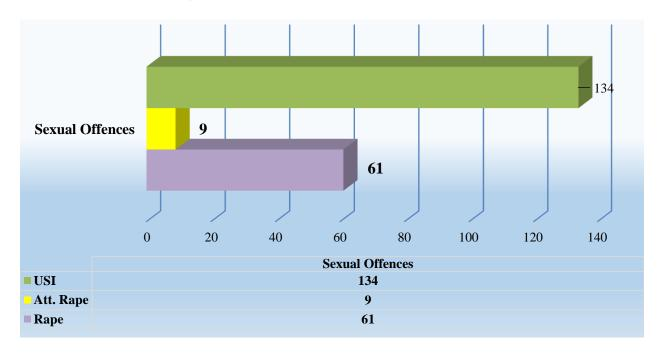
NB. More than one condition maybe true in the 1st three bars at the same time in the above table.



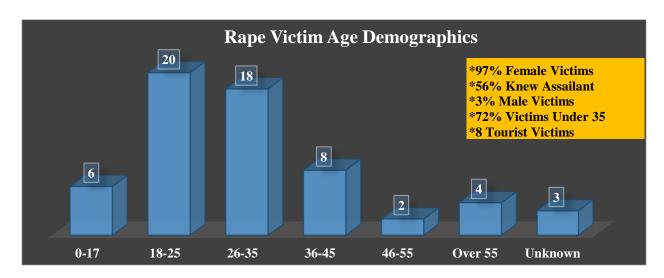


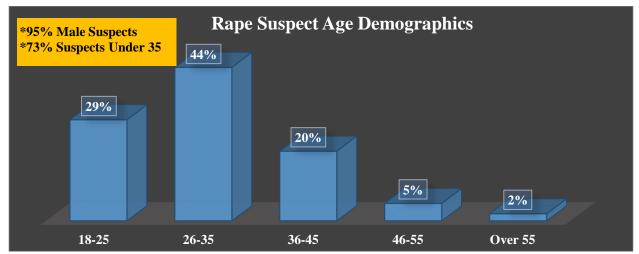
Sexual Offences

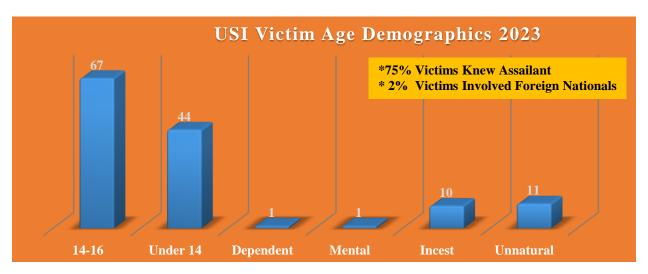
For the period in review, reports of sexual offences remain unchanged with 204 incidents. These offences include rape, unlawful sexual intercourse and attempted rape. (N.B. Unlawful sexual intercourse includes incest).





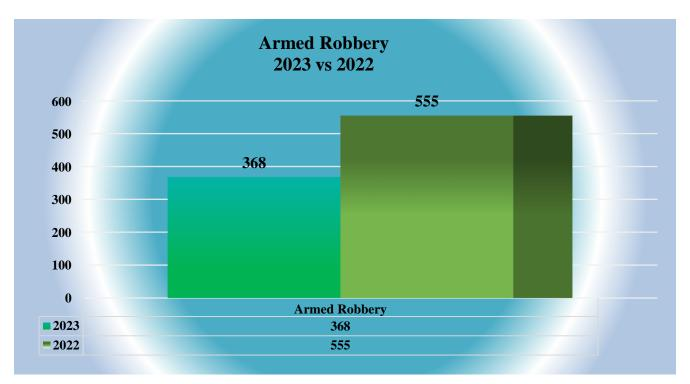


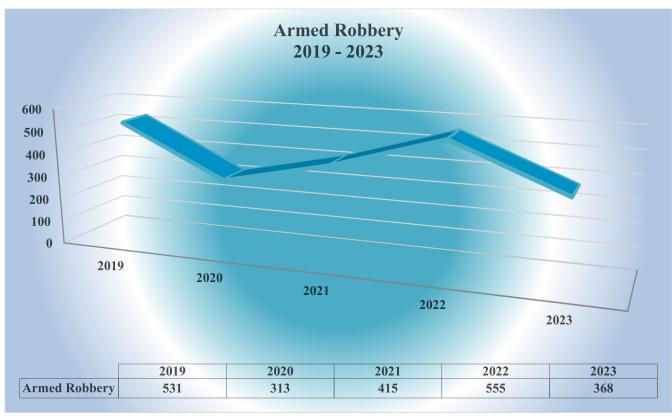


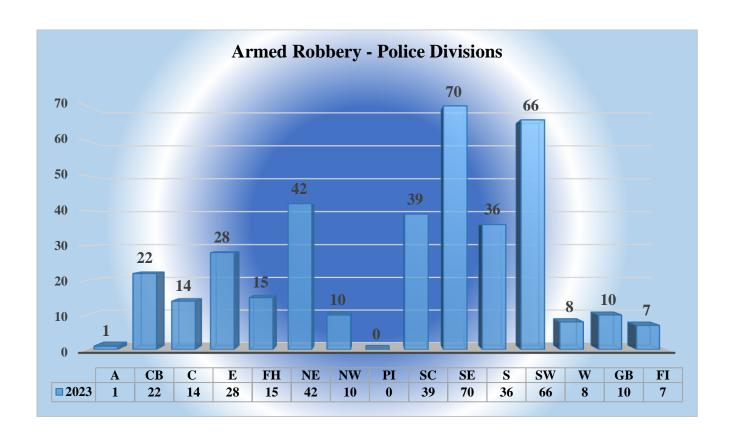


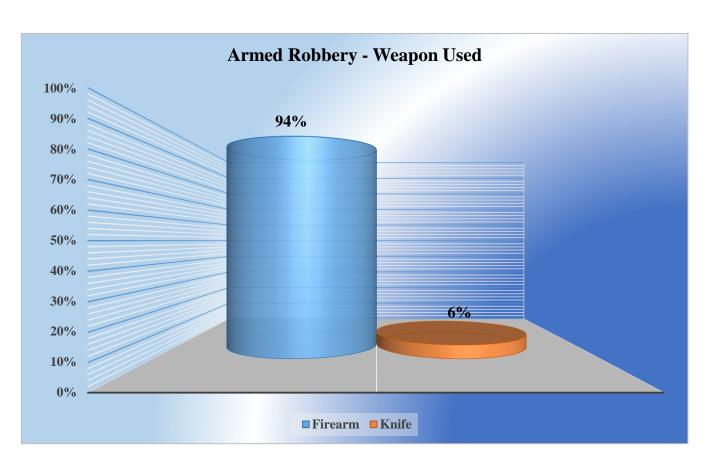
Armed Robbery

In 2023, armed robberies decreased by 34% with 368 incidents, compared to 555 in 2022.

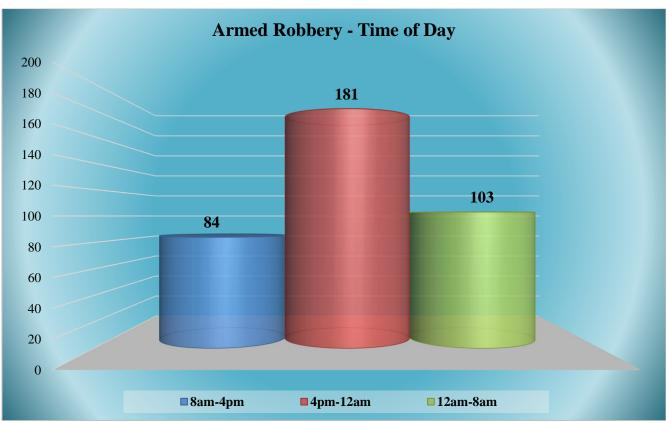


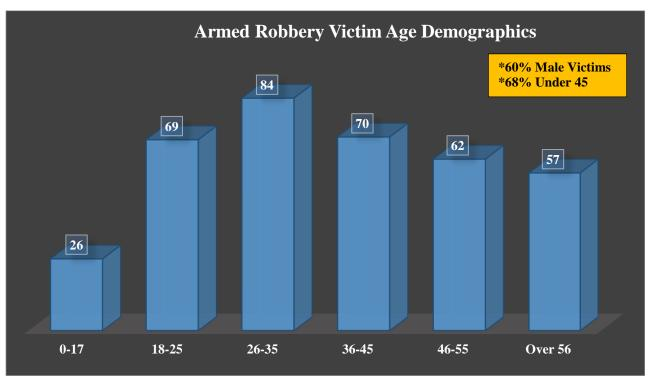


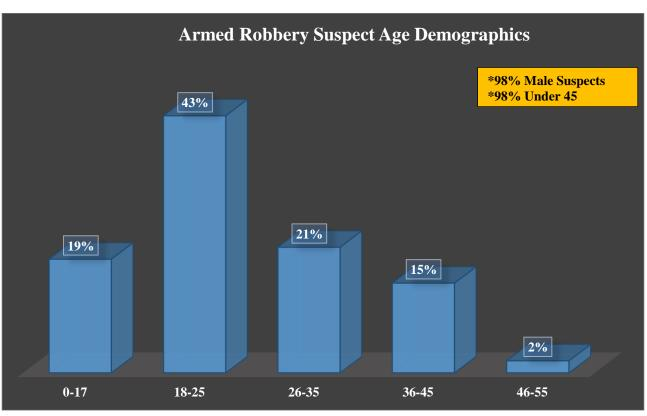






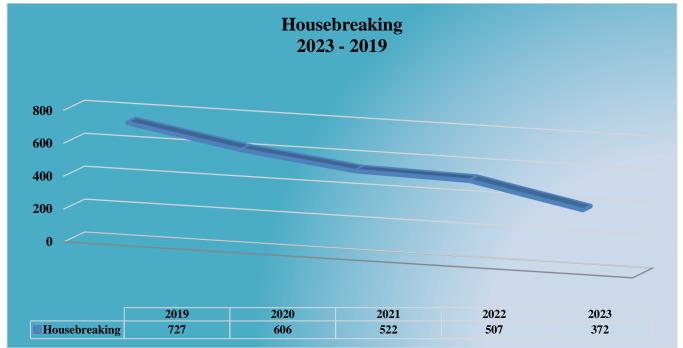


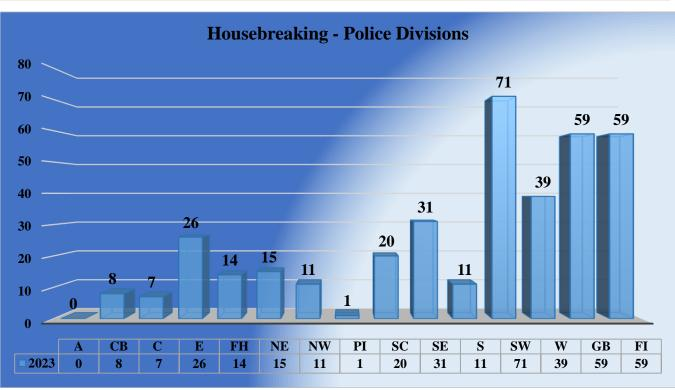




Housebreakings

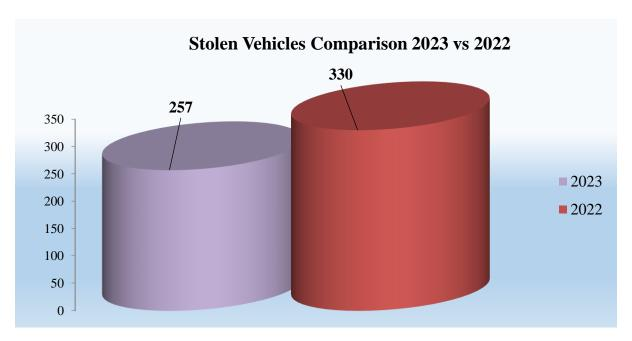
In 2023, housebreakings decreased by 27% with 372 incidents, compared to 507 in 2022.



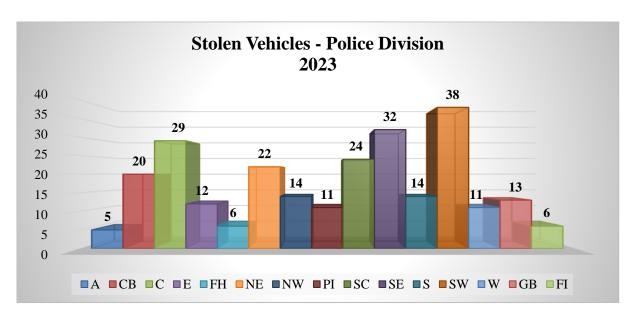


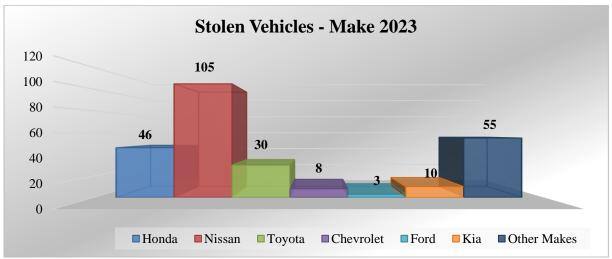
Stolen Vehicles

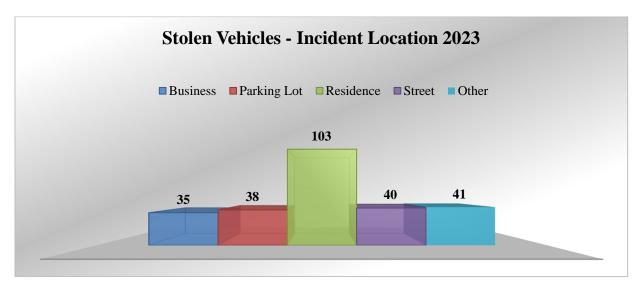
In 2023, stolen vehicles decreased by 22% with 257 incidents, compared to 330 in 2022. Ninety-three or 36% of vehicles stolen for the year were recovered.











New Providence District Reported Crime Statistics 2023 vs 2022

Crimes Against Person	2023	2022	% CHANGE
Murder	106	113	-6
Attempted Murder	26	42	-38
Manslaughter	3	3	0
Rape	49	37	32
Attempted Rape	9	7	29
Unlawful Sex	91	99	-8
Armed Robbery	351	536	-35
Robbery	68	118	-42
Attempted Robbery	6	10	-40
Sub-Total	709	965	-27
Crimes Against Property	2023	2022	% CHANGE
Burglary	44	75	-41
Housebreaking	254	345	-26
Shop Breaking	239	395	-39
Stealing	796	812	-2
Stealing from Vehicle	228	371	-39
Stolen Vehicle	238	309	-23
Sub-Total	1799	2307	-22
Total	2508	3272	-23

 $\it N.B.$ These are preliminary figures and are subject to change. Research and Policy Branch, $\it HQ.$

National Reported Crimes New Providence District Breakdown 2023

Crimes Against the Person	A	СВ	C	E	FH	NE	NW	PI	SC	SE	S	sw	W	Total
Murder	0	1	5	4	7	9	3	0	15	26	19	14	3	106
Attempted Murder	0	0	0	0	0	6	2	0	4	6	6	2	0	26
Manslaughter	0	1	0	0	0	0	0	0	0	1	0	1	0	3
Rape	0	7	4	1	1	3	2	0	5	7	2	17	0	49
Attempted Rape	0	0	0	1	0	0	1	1	2	1	1	2	0	9
Unlawful Sex	0	2	3	11	1	7	3	0	14	19	9	17	5	91
Armed Robbery	1	22	14	28	15	42	10	0	39	70	36	66	8	351
Robbery	1	5	10	0	1	3	5	2	14	10	7	9	1	68
Attempted Robbery	0	1	1	0	0	1	1	1	0	0	0	1	0	6
Sub Total	2	39	37	45	25	71	27	4	93	140	80	129	17	709
Crimes Against the Property	A	СВ	C	E	FH	NE	NW	PI	SC	SE	S	SW	W	Total
Burglary	0	2	1	1	0	5	5	0	4	7	4	4	11	44
Housebreaking	0	8	7	26	14	15	11	1	20	31	11	71	39	254
Shop Breaking	0	10	25	5	4	56	20	0	18	21	17	36	27	239
Stealing	8	51	74	81	21	55	39	25	53	114	45	169	61	796
Stealing from Vehicle	1	9	22	22	5	30	12	3	45	27	12	31	9	228
Stolen Vehicle	5	20	29	12	6	22	14	11	24	32	14	38	11	238
Sub Total	14	100	158	147	50	183	101	40	164	232	103	349	158	1799
TOTAL	16	139	195	192	75	254	128	44	257	372	183	478	175	2508

N.B. These are preliminary figures and are subject to change. Research and Policy Branch, HQ.

National Reported Crimes Grand Bahama & Northern Bahamas District (Abaco & Bimini) 2023 vs 2022

Crimes Against Person	2023	2022	% CHANGE
Murder	3	12	-75
Attempted Murder	8	5	60
Manslaughter	0	0	0
Rape	9	13	-31
Attempted Rape	0	3	N/A
Unlawful Sex	20	29	-31
Armed Robbery	10	14	-29
Robbery	1	4	-75
Attempted Robbery	1	0	N/A
Sub-Total	52	80	-35
Crimes Against Property	2023	2022	% CHANGE
Burglary	10	16	-38
Housebreaking	59	73	-19
Shop Breaking	62	74	-16
Stealing	141	126	12
Stealing from Vehicle	18	30	-40
Stolen Vehicle	13	17	-24
Sub-Total	303	336	-10
Total	355	416	-15

N.B. These are preliminary figures and are subject to change. Research and Policy Branch, HQ.

National Reported Crimes Grand Bahama & Northern Bahamas District (Abaco & Bimini) Breakdown 2023

Crimes Against the Person	A	C	EMR	NE	SW	WE	AB	BI	Total
Murder	0	0	0	0	0	0	3	0	3
Attempted Murder	0	3	2	0	2	0	1	0	8
Manslaughter	0	0	0	0	0	0	0	0	0
Rape	0	1	0	1	1	1	2	3	9
Attempted Rape	0	0	0	0	0	0	0	0	0
Unlawful Sex	0	3	1	1	3	2	9	1	20
Armed Robbery	0	2	0	0	5	0	3	0	10
Robbery	0	0	0	0	1	0	0	0	1
Attempted Robbery	0	1	0	0	0	0	0	0	1
Sub Total	0	10	3	2	12	3	18	4	52
Crimes Against the Property	A	C	EMR	NE	SW	WE	AB	BI	Total
Burglary	0	0	1	1	4	1	3	0	10
Housebreaking	0	9	8	3	18	0	18	3	59
Shop Breaking	0	17	11	5	7	7	14	1	62
Stealing	1	34	7	12	38	1	40	8	141
Stealing from Vehicle	0	7	1	0	6	0	4	0	18
Stolen Vehicle	0	3	1	0	4	0	5	0	13
Sub Total	1	70	29	21	77	9	84	12	303
TOTAL	1	80	32	23	89	12	102	16	355

N.B. These are preliminary figures and are subject to change. Research and Policy Branch, HQ.

National Reported Crimes Family Islands District (Central & Southern Bahamas) 2023 vs 2022

Crimes Against Person	2023	2022	% CHANGE
Murder	1	3	-67
Attempted Murder	1	0	N/A
Manslaughter	0	1	N/A
Rape	3	5	-40
Attempted Rape	0	0	0
Unlawful Sexual Intercourse	23	11	109
Armed Robbery	7	5	40
Robbery	1	2	-50
Attempted Robbery	0	0	0
Sub-Total	36	27	33
Crimes Against Property	2023	2022	% CHANGE
Burglary	7	7	0
Housebreaking	59	89	-34
Shop Breaking	74	55	35
Stealing	101	100	1
Stealing from Vehicle	7	9	-22
Stolen Vehicle	6	4	50
Sub-Total	254	264	-4
Total	290	291	0

N.B. These are preliminary figures and are subject to change. Research and Policy Branch, HQ.

National Reported Crimes Family Islands District Breakdown (Central & Southern Bahamas) 2023

Crimes Against the Person	AC	AN	BE	CI	EL	EX	IN	LI	M	RC	SS	Total
Murder	0	0	0	0	1	0	0	0	0	0	0	1
Attempted Murder	0	1	0	0	0	0	0	0	0	0	0	1
Manslaughter	0	0	0	0	0	0	0	0	0	0	0	0
Rape	0	1	0	0	0	2	0	0	0	0	0	3
Attempted Rape	0	0	0	0	0	0	0	0	0	0	0	0
Unlawful Sex	1	5	0	1	15	0	0	0	1	0	0	23
Armed Robbery	0	1	0	0	2	2	1	1	0	0	0	7
Robbery	0	1	0	0	0	0	0	0	0	0	0	1
Attempted Robbery	0	0	0	0	0	0	0	0	0	0	0	0
Sub Total	1	9	0	1	18	4	1	1	1	0	0	36
Crimes Against the Property	AC	AN	BE	CI	EL	EX	IN	LI	M	RC	SS	Total
Burglary	0	1	0	0	1	5	0	0	0	0	0	7
Housebreaking	0	21	1	3	11	16	2	2	0	0	3	59
Shop Breaking	0	17	8	1	18	19	6	3	0	0	2	74
Stealing	0	26	7	2	30	26	3	5	1	0	1	101
Stealing from Vehicle	0	2	1	1	1	1	0	0	0	0	1	7
Stolen Vehicle	0	2	0	0	2	1	1	0	0	0	0	6
Sub Total	0	69	17	7	63	68	12	10	1	0	7	254
TOTAL	1	78	17	8	81	72	13	11	2	0	7	290

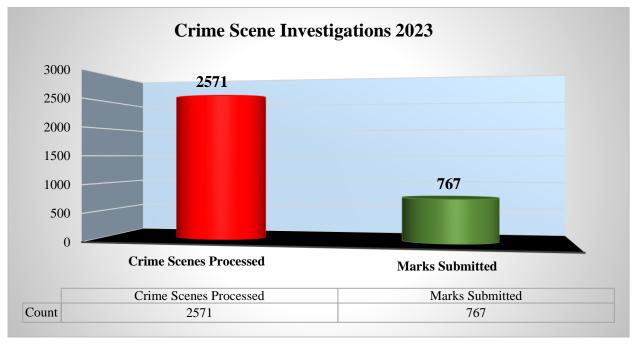
N.B. These are preliminary figures and are subject to change. Research and Policy Branch, HQ.

Cybercrime

In 2023, cybercrimes decreased by 7% with 98 cases, compared to 105 in 2022. These cases include libel, hacking, extortion, computer misuse, threats and so on.

Cybercrime	2023	2022	% Change
Libel	80	79	1
Hacking	0	1	N/A
Computer Misuse	1	0	N/A
Unauthorized Access	2	0	N/A
Child Porn	4	2	100
Civil Fraud	3	0	N/A
Misuse Telecommunications	0	10	N/A
Voyeurism	0	7	N/A
Extortion	0	1	N/A
Computer Threats	0	5	N/A
Police Information	8	0	N/A
Total	98	105	-7

In 2023, there were 2,571 crimes scenes investigated. Of this figure, 767 of 30% of incidents provided identifications.



Illegal Firearm Discovery and Seizure 2023

Illegal Firearm Discovery/Seizure - Firearm Type								
Pistol	Revolver	Rifle	Shotgun	Total				
300	15	30	10	355				

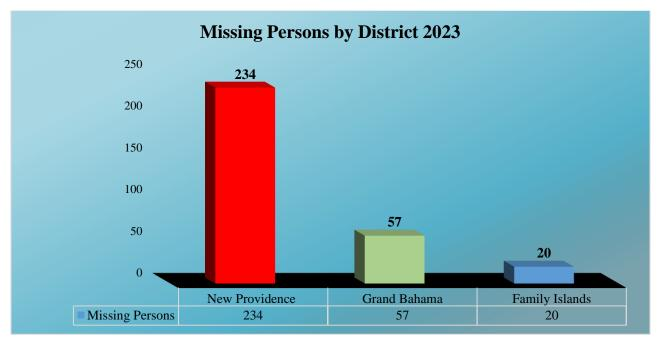
Firearm Discovery/Seizure By Division						
Unit	Firearm					
Airport	3					
Cable Beach	5					
Central	11					
Eastern	16					
Fox Hill	12					
Northeastern	27					
Northwestern	13					
Paradise Island	0					
South Central	48					
Southeastern	41					
Southern	45					
Southwestern	61					
Western	4					
Airport GB	0					
Central GB	33					
Eight Mile Rock GB	5					
Northeastern GB	0					
Southwestern GB	4					
West End GB	0					
Abaco	6					
Bimini	3					
Eleuthera	6					
Exuma	5					
Inagua	1					
DEU	0					
Andros	3					
Tourism	2					
Rum Cay and San Salvador	1					
Total	355					

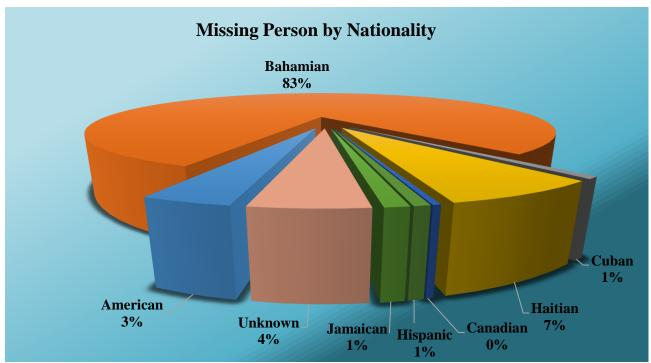
Dangerous Drugs Discoveries, Seizures and Arrests 2023

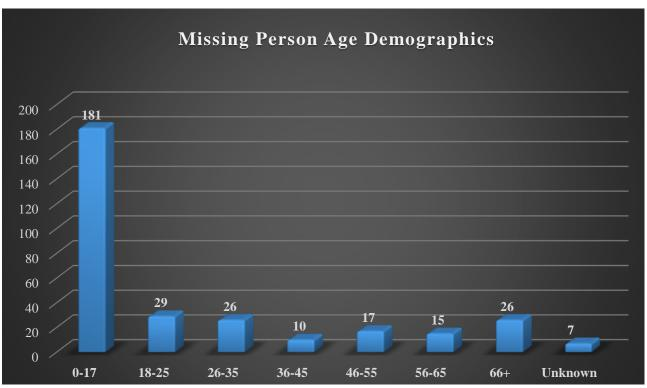
	Type of Drugs	Grand Total
	Cocaine	4,598.13 lbs.
	Hashish	113.12 lbs.
	Marijuana	10,385.57 lbs.
	Hydroponic Marijuana	165.89 lbs.
	Marijuana Plants	266 plants
	Marijuana Cookies	93 packages
	Crushed Marijuana Cookies	9 grams
	Marijuana Sugar	1 container
	Marijuana Candies	22 packages, 7loose
~	Marijuana Cereal Treats	2 packages, 12 loose
2023	Marijuana Rice Krispies	45 rice Krispies
January - December 2023	Marijuana Gummie-bears	4 packages 10 loose
есеп	Marijuana Gummies	349 packages
- D	Marijuana Chocolate Bars	5 bars
ıary	Marijuana Mushrooms	4 mushrooms
fanu	Marijuana Paste	3 pastes
•	Marijuana Vape Pen	504 vape pens
	Marijuana Oil	4 grams
	Marijuana Nerd Candy	8 loose
	Amphetamine Tablets	926 tablets
	Methamphetamine Tablets	167 tablets
	Ecstasy Tablets	2 tablets
	Methylendioxyamphetamine Tablet	226 tablets
	Total Cases	1,295
	Cases Prosecuted	885
	Persons Arrested	1,504
	Persons Charged	1,184
	Persons Not Charged	320

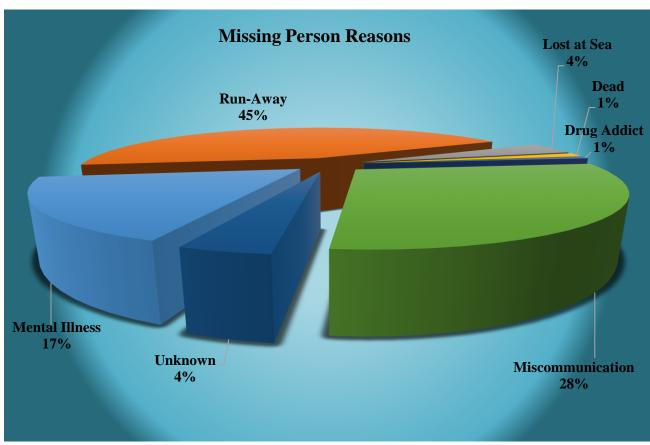
Missing Persons

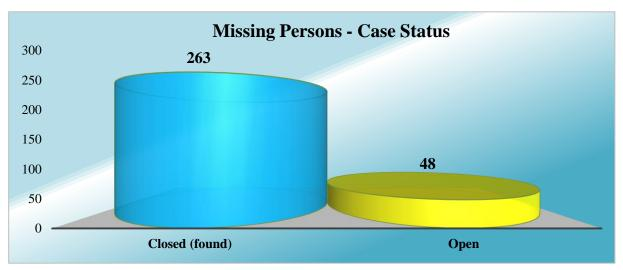
The Royal Bahamas Police Force investigated 311 cases of missing persons throughout the Commonwealth of The Bahamas. A total of 263 cases have been solved and the missing individuals were found safe. Forty-eight cases remain open under investigation.











Other Police Activities All Bahamas 2023

Other Activities	2023	2022	% CHANGE
Police Field Check Patrols	16,406	25,200	-35
Assistance Requested	4,413	5,582	-21
Persons Searched	245	261	-6
Electronic Monitoring Breach	238	193	23
Breach of Bail – Witness Tampering	0	31	N/A
Breach of Bail – Fail to sign in	27	0	N/A
Police Stop and Search	45,655	1,631	2699
Alarm Activation	432	554	-22
Fire Alarms	91	70	30
Road Checks	683	1,110	-38
Search Warrants Executed	668	663	-1
Grand Total	68,858	35,295	95

N.B. These are preliminary figures and are subject to change. Research and Policy Branch, HQ.

Other Community Activities	2023	2022	% CHANGE
Police Escorts	2,264	2,605	-13
Police Visits	13,248	13,282	-1
School Visits	2,010	1,947	3
Community Policing Initiatives	1,801	2,691	-33
Grand Total	19,323	20,525	-6

Complaints Against Police Officers 2023

Complaints Against Police Officers 2023											
			Co	omplai	nts Agair	nst Polic	e Officer	S			
Ca	se Type		2023				2022		% CHANGE		
C	ivilians			19	92		170		13%		
]	Police			12	28		58			121%	
Co	rruption			(9		7			29%	
	Total			32	29		235			40%	
				Case S	Status - C	ivilian I	Matters				
Under Investigation	K.I. Inforn Resol	v/ nally I	nsufficient		cient Officer Civil Action Advised/Warning				Forwarded to CID	Pending Trial	Total
							5				
101	10)	59		2	;	5		1	14	192
101	10			se Stat	2 us – Polic			ers	1	14	192
Under Investigation	Discharg / Acquitta	e ,		vn /		e Intern		11.	Unfounded/ nsubstantiated/ Insufficient Evidence		192 Total
Under	Discharg	e ,	Cas Withdraw	vn /	us – Polic	n/Retired	al Matte	11.	Unfounded/ nsubstantiated/ Insufficient	Before	
Under Investigation	Discharg / Acquitta	e ,	Cas Withdraw Further A	vn / Action	us – Polic Resignatio	e Intern	Conviction 22	n Uı	Unfounded/ nsubstantiated/ Insufficient Evidence	Before Tribunal	Total
Under Investigation	Discharg / Acquitta	e ,	Case Withdraw Further A	vn / Action e Status Uns	us — Polic Resignatio	ce Internation/Retired	Conviction 22	n Uı	Unfounded/ nsubstantiated/ Insufficient Evidence	Before Tribunal	Total

Fire Calls – All Bahamas 2023 vs 2022

Fire Calls – All Bahamas								
Type of Call	2023	2022	% CHANGE					
Building	142	145	-2					
Vehicles	217	192	13					
Bush	119	103	16					
Special Service	50	42	19					
False Alarms	310	255	22					
Boat	11	13	-15					
Bomb Threat	5	1	400					
Electrical	81	57	42					
Rubbish	223	206	8					
Miscellaneous	42	22	91					
Total Calls	1200	1,036	16					
Total Estimated Damages	\$7,670,103.00	\$5,557,780.00	38					

Fire Calls – Breakdown								
Category	2023	2022	% CHANGE					
Death by Fire	3	1	200					
Fire Injuries	8	14	-43					
Investigated Fires	174	151	15					
Arson Matters	67	97	-31					
Extrication	24	15	60					
Family Island Fires	8	11	-27					
Family Island Deaths	0	1	N/A					
Family Island Injuries	0	0	0					
Major Fires	1	0	100					
Accidental Fires	11	26	-58					
Insured Estimated Damages	\$3,323,253.00	\$2,393,910.00	39					
Uninsured Estimated Damages	\$4,346,850.00	\$3,163,870.00	37					

Miscellaneous Incidents All Bahamas 2023 vs 2022

Misce	llaneous Incidents – A	ll Bahamas	
Category	2023	2022	% CHANGE
Alarm Activation	522	545	-4
Assault	2,241	2107	6
Assault Police Officer	124	147	-16
Attempted Breaking	76	92	-17
Attempted Stealing	84	93	-10
Bomb Threat	17	13	31
Causing Damage	1,647	1705	-3
Causing Harm	1,094	1148	-5
Child Abuse	48	60	-20
Child Neglect	51	45	13
Disturbance	1,373	1501	-9
Gunshot Reports	1,386	1253	11
Lost Passport	1,481	1353	9
Loud Music	84	106	-21
Stealing from Vehicle (Minor)	284	598	-53
Stealing (Minor)	1,191	1540	-23
Sudden Death (Natural Causes)	1,181	1230	-4
Threats of Death	1,096	1180	-7
Threats of Harm	1,065	1030	3
Wounding	64	83	-23
TOTAL	15,109	15,829	-5

N.B. These are preliminary figures and are subject to change. Research and Policy Branch, HQ.

Miscellaneous Incidents – Divisional Breakdown All Bahamas 2023

					Mis	cellaneo	ous Incid	ents –	Police I	Divisions	5					
Category	A	СВ	C	E	FH	NE	NW	PI	SC	SE	S	SW	W	GB	FI	Total
Alarm Activation	1	4	17	10	6	20	5	6	3	7	9	8	11	362	53	522
Assault	4	38	179	137	100	224	94	35	226	187	171	315	51	260	220	2,241
Assault Police Officer	1	1	13	5	6	8	14	2	10	11	2	8	0	33	10	124
Attempted Breaking	0	2	3	5	2	10	6	0	1	7	5	3	8	11	13	76
Attempted Stealing	0	2	5	13	7	8	4	1	4	12	0	15	0	10	3	84
Bomb Threat	0	1	1	0	0	0	1	0	2	0	1	0	0	8	3	17
Causing Damage	7	40	72	99	42	126	56	12	180	197	106	195	48	318	149	1,647
Causing Harm	0	18	36	27	28	77	36	11	108	97	82	88	8	290	188	1,094
Child Abuse	0	1	1	3	1	4	1	0	4	7	1	6	1	11	7	48
Child Neglect	0	1	3	3	0	6	3	0	7	5	3	5	1	9	5	51
Disturbance	12	29	41	47	27	50	28	20	33	66	75	55	22	666	202	1,373
Gunshots Report	0	9	87	45	48	163	98	0	115	269	248	226	14	53	11	1,386
Lost Passport	10	36	55	135	68	85	39	14	105	151	64	179	52	348	140	1,481
Loud Music	0	5	1	3	0	3	3	0	2	3	0	11	2	44	7	84
Stealing from Vehicle (Minor)	1	9	20	26	10	36	14	0	21	51	16	20	9	39	12	284
Stealing (Minor)	16	43	91	77	38	119	43	20	88	191	49	131	26	176	83	1,191
Sudden Death (Natural Causes)	2	29	54	86	50	119	28	4	72	132	61	145	35	228	136	1,181
Threats of Death	5	26	67	69	57	93	56	24	93	127	89	130	20	128	112	1,096
Threats of Harm	5	32	80	53	32	88	48	35	102	88	93	72	34	154	149	1,065
Wounding	0	1	8	3	5	5	3	0	7	4	14	12	2	0	0	64
Total	64	327	834	846	527	1244	580	184	1183	1612	1089	1624	344	3148	1503	15,109

Domestic Related Cases All Bahamas 2023 vs 2022

Domestic Related Cases	2023	2022	% CHANGE
Murder	3	6	-50
Attempted Murder	1	6	-83
Assault	500	553	-10
Assault With a Deadly Weapon	46	46	0
Assistance Requested	386	507	-24
Causing Damage	170	186	-9
Causing Harm	259	328	-21
Disturbance	170	129	32
Domestic Reports (General)	567	498	14
Fighting	24	8	200
Grievous Harm	11	11	0
Harassment	51	82	-38
Shooting	3	0	N/A
Stabbing	9	11	-18
Threat of Arson	6	4	50
Threat of Harm	131	123	7
Threat of Death	184	197	-7
Trespassing	19	15	27
Wounding	1	1	0
Total	2541	2711	-6

N.B. These are preliminary figures and are subject to change. Research and Policy Branch, HQ.

Domestic Related Cases Divisional Breakdown – 2023

Domestic Related Cases	A	СВ	C	E	FH	NE	NW	PI	SC	SE	S	SW	W	GB	FI	Total
Murder	0	0	0	0	0	0	0	0	0	1	2	0	0	0	0	3
Attempted Murder	0	0	0	0	0	0	0	0	0	1	0	0	0	0	0	1
Assault	1	5	17	50	34	52	26	6	46	54	23	87	9	51	39	500
Assault with a deadly weapon	0	1	1	2	2	6	2	0	6	6	4	5	0	5	6	46
Assistance Requested	0	0	4	16	17	7	15	3	35	37	8	31	4	144	65	386
Causing Damage	0	3	2	14	13	7	5	0	11	28	8	26	1	38	14	170
Causing Harm	0	5	3	7	4	16	11	2	29	39	14	22	3	62	42	259
Disturbance	0	3	4	7	4	3	3	2	5	8	4	6	0	93	28	170
Domestic Reports	0	26	10	48	23	19	13	12	7	39	7	60	12	161	130	567
Fighting	0	4	0	0	0	0	0	0	0	9	0	0	0	5	6	24
Grievous Harm	0	0	0	1	0	0	0	0	2	0	0	4	0	2	2	11
Harassment	0	1	3	1	2	3	3	2	7	6	3	5	1	7	7	51
Shooting	0	0	0	0	0	0	0	0	2	1	0	0	0	0	0	3
Stabbing	0	0	1	1	0	1	0	0	0	2	0	1	0	0	3	9
Threat of Arson	0	0	0	0	0	1	0	0	0	1	1	1	0	1	1	6
Threat of Harm	0	2	3	10	2	3	6	1	19	19	8	21	5	16	16	131
Threat of Death	0	1	4	13	15	15	8	2	16	33	11	33	2	14	17	184
Trespassing	0	0	1	2	0	0	0	0	2	1	0	1	1	2	9	19
Wounding	0	0	0	0	0	0	0	0	0	0	1	0	0	0	0	1
Total	1	51	53	172	116	133	92	30	187	285	94	303	38	601	385	2,541

Police Involved Shootings All Bahamas 2023

	Encounters with Armed Suspects by Division 2023 VS 2022															
Year	Year A CB C E FH NE NW PI SC SE S SW W GB FI Total															
2022	2022 0 0 1 2 0 2 2 0 3 4 0 2 0 0 16															
2023	0	0	0	0	1	1	1	0	3	2	0	2	0	2	0	12

Encounters with Armed Suspects							
Incidents 2023 2022 % CHANGE							
Police Involved Shootings	12	16	-25				

Status of Armed Victim/Suspect 2023									
Status 2023 2022 % CHANGE									
Deceased	5	10	-50						
Injured	7	6	-17						

 $\it N.B.$ These are preliminary figures and are subject to change. Research and Policy Branch, $\it HQ.$

Suicide Incidents 2023

Category	2023	2022	% CHANGE
Suicide	6	8	-25
Attempted Suicide	80	43	86

Category	New Providence	Grand Bahama	Family Islands	Total
Suicide	4	0	2	6
Attempted Suicide	57	18	5	80

	Suicide by Gender								
A. D.	M	ales	Fem	ales	Total				
Age Range	2023	2022	2023	2022	2023	2022			
0-17	0	1	0	0	0	1			
18-30	2	1	1	1	3	2			
31-45	1	0	0	0	1	0			
46-60	2	1	0	1	2	2			
61 & Older	0	1	0	0	0	1			
Unknown	0	2	0	0	0	2			
Total	5	6	1	2	6	8			

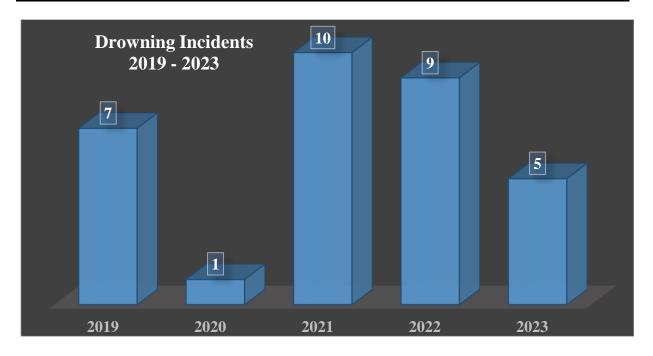
	Attempted Suicide by Gender								
A as Danas	Ma	ales	Fem	ales	Total				
Age Range	2023	2022	2023	2022	2023	2022			
0-17	3	2	12	8	15	10			
18-30	12	8	15	4	27	12			
31-45	10	5	13	1	23	6			
46-60	7	2	4	2	11	4			
61 & Older	2	4	1	0	3	4			
Unknown	1	5	0	2	1	7			
Total	35	26	45	17	80	43			

 $\it N.B.$ These are preliminary figures and are subject to change. Research and Policy Branch, $\it HQ.$

Drowning Incidents 2023 vs 2022

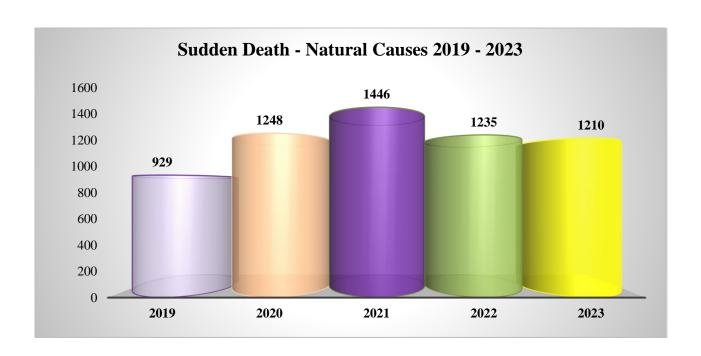
Category	2023	2022	% Change
Drowning	5	9	-44

Drownings by Gender						
A co Donos	Ma	Males Females		To	tal	
Age Range	2023	2022	2023	2022	2023	2022
0-17	0	3	0	0	0	3
18-30	0	2	0	0	0	2
31-45	0	1	0	0	0	1
46-60	4	0	0	0	4	0
61 & Older	1	1	0	2	1	3
Unknown*	0	0	0	0	0	0
Total	5	7	0	2	5	9



Sudden Death – Natural Causes 2023 vs 2022

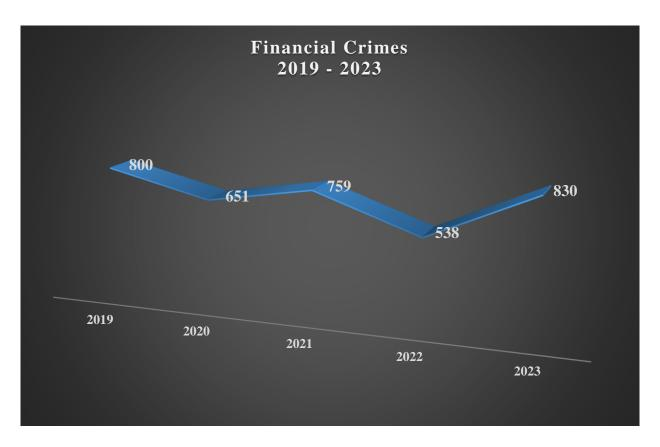
Incident	2023	2022	% CHANGE
Sudden Death (Natural Causes)	1,210	1,235	-2

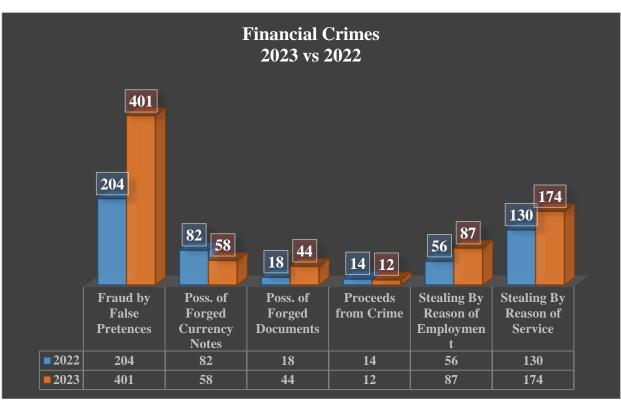


Financial Crimes 2023 vs 2022

Incident	2023	2022	% Change
Bribery	0	0	0
Extortion	11	10	10
Falsification of Accounts	0	3	N/A
Forgery	30	15	100
Fraud by False Pretenses	401	204	97
Possession of Forged Currency Notes	58	82	-29
Possession of Forged Documents	44	18	144
Proceeds from Crime	12	14	-14
Stealing By Reason Of Employment	87	56	55
Stealing By Reason Of Service	174	130	34
Uttering Forged Currency Notes	13	4	225
Uttering Forged Documents	0	2	N/A
Sub-Total	830	538	54

Incident	2023	2022	2021	2020	2019
Bribery	0	0	2	1	3
Extortion	11	10	8	12	12
Falsification of Accounts	0	3	3	1	1
Forgery	30	15	25	5	10
Fraud by False Pretenses	401	204	313	245	281
Possession of Forged Currency Notes	58	82	64	59	92
Possession of Forged Documents	44	18	97	46	32
Proceeds from Crime	12	14	8	12	22
Stealing By Reason Of Employment	87	56	80	60	108
Stealing By Reason Of Service	174	130	148	208	225
Uttering Forged Currency Notes	13	4	9	2	10
Uttering Forged Documents	0	2	2	0	4
Sub-Total	830	538	759	651	800

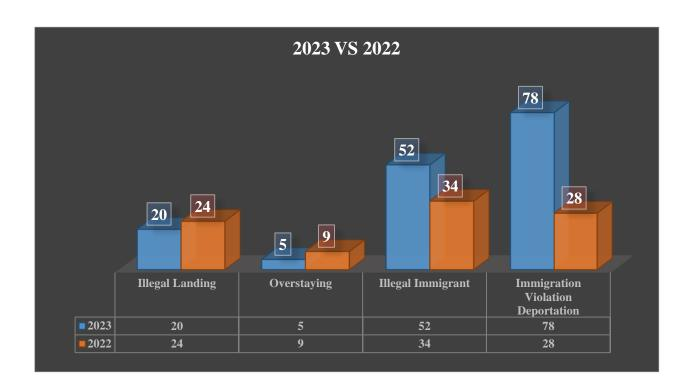




Immigration Violations 2023 vs 2022

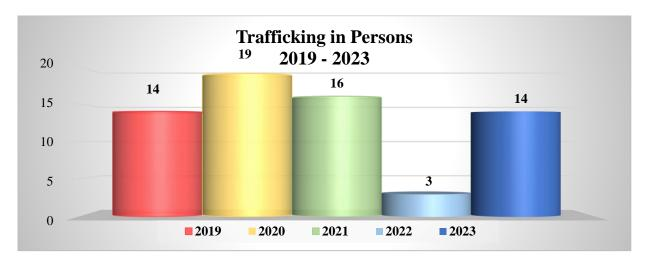
Category	2023	2022	% Change
Illegal Landing	20	24	-17
Overstaying	5	9	-44
Illegal Immigrant	52	34	53
Immigration Violation - Deportation	78	28	179
Total	155	95	63

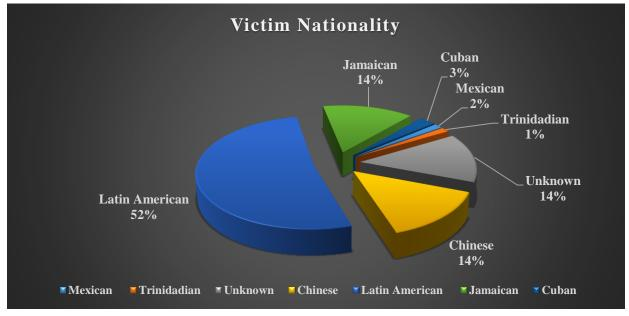
Incident	2023	2022	2020	2019	2018
Illegal Landing	20	24	10	17	3
Overstaying	5	9	3	11	2
Illegal Immigrant	52	34	34	38	31
Immigration Violation - Deportation	78	28	25	40	47
Total	155	95	72	106	83



Trafficking in Persons 2023 vs 2022

Category	2023	2022	% Change
Trafficking in Persons	14	3	367





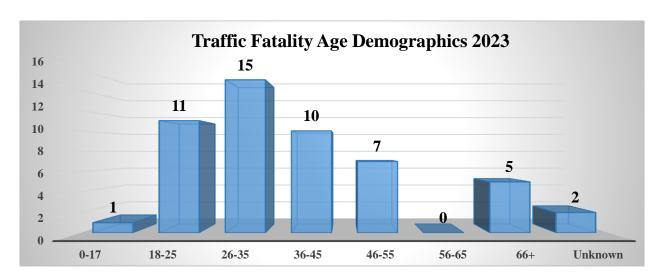
Traffic Incidents - All Bahamas 2023

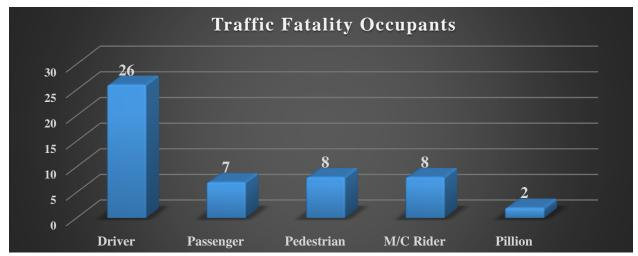
Fixed Penalty Notices – All Bahamas				
Category	2023	2022	% CHANGE	
Fixed Penalty Notices	25,720	23,815	8	

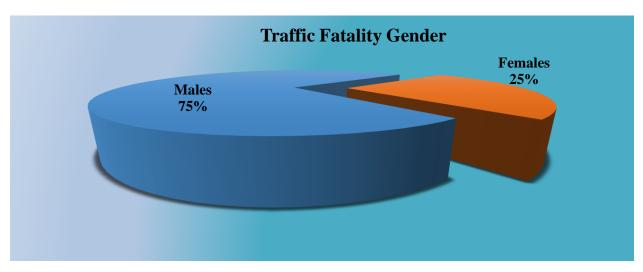
Road Accident Reports					
Category	2023	2022	% CHANGE		
Fatal Accidents	51	59	-14		
Damage only	7,371	6,947	6		
Hit & Run	1,354	1,377	-2		
Minor Injuries	2,135	2,077	3		
Serious Injuries	112	126	-11		
Total	11,023	10,586	4		

Victims of Fatal Accidents					
Category	2023	2022	% CHANGE		
Fatal Crash Victims	51	59	-14		

Road Accident Reports by District					
Accident Type	New Providence	Grand Bahama	Family Islands	Total	
Fatality	24	17	10	51	
Damage only	6319	818	234	7371	
Hit & Run	1251	86	17	1354	
Minor Injuries	1706	311	118	2135	
Serious Injuries	40	34	38	112	







Training 2023 Internal, External & International

Course/Seminar	Number of Officers Trained
Fire Appliance/Driving Course	10
SIB VIP Protection Course	50
AS400 Supervisory Training	1
As400- Basic Refresher (CDU)	28
Statement Taking & Report Writing Elizabeth Estates	9
Role & Responsibility of Security Officers –Commonwealth Bank/Wemco	15
As400- Basic Training	7
VIP Protection Course (Multi Agency)	45
Traffic Cyclist Course	25
Defensive Driving (Trucks) Saturation Patrol July 2023	50
BahWEN Environmental Planning and Protection	38
Defensive Driving (Trucks) Bah-Wen	12
Tactical Course (SWAT) Prison Officers	10
School Resource Officers Course	27
Defensive Driving (Trucks) August 2023	20
Defensive Driving September 2023	14
Firearms Instructors Course	10
Firearms Armour's Course	21
CBSI Content Creator Course	16
CBSI Site Administrators Course	3
Fraud Investigation and Money Laundering	10
Firearms Instructors Course	10
Defensive Driving (Trucks) October 2023	2
Defensive Driving (Trucks) November 2023	16
AS400	2
Firearms	30
Sub-Total	483
In-house Training	
A, B & C Squads 2023	104
D Squad 2023	34
A, B & C Squad Reserves 2023	116
Sub-Total	254
Total	737

Police Hetivity Persons Hrrested and Charged

Persons Arrested Analysis

For the period January 1 to December 31, 2023, the police arrested a total of 16,950 persons for various major and minor offences throughout the Commonwealth of The Bahamas. Males accounted for 87% or 14,708 arrests and females accounted for 13% or 2,242 arrests. Accordingly, 11,516 persons were charged and placed before the Court. Overall, 68% of all persons arrested were charged.

The **New Providence District** accounted for 73% or 12,285 of all persons arrested. Males accounted for 63% or 10,659 arrests and females accounted for 10% or 1,626 arrests. Adult males accounted for 61% or 10,342 arrests, and juvenile males accounted for 2% or 317 arrests. Similarly, adult females accounted for 9% or 1,564 arrests and juvenile females accounted for less than 1% or 62 arrests.

The **Grand Bahama District including Abaco and Bimini** accounted for 17% or 2,925 of all persons arrested. Males accounted for 15% or 2,562 arrests and females accounted for 2% or 363 arrests. Adult males accounted for 15% or 2,460 arrests and juvenile males accounted for 1% or 102 arrests. Similarly, adult females accounted for 2% or 340 arrests and juvenile females accounted for less than 1% or 23 arrests.

The **Family Islands District** accounted for 10% or 1,740 of all persons arrested. Males accounted for 9% or 1,487 arrests and females accounted for 1% or 253 arrests. Adult males accounted for 8% or 1,399 arrests and adult females accounted for 1% or 240 arrests. Similarly, Juvenile males accounted for less than 1% or 88 arrests and juvenile females accounted for less than 1% or 13 of the arrests.

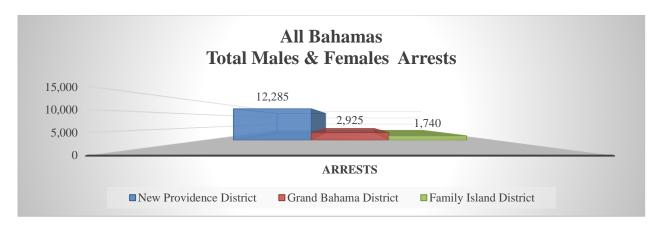
	Aı	rrests by Age G	roup and Geno	der	Total Arrest	Total	
District	Males		Fen	nales	All All		Arrested
	Adult	Juvenile	Adult	Juvenile	Males	Females	121100000
New Providence	10,342	317	1,564	62	10,659	1,626	12,285
Grand Bahama	2,460	102	340	23	2,562	363	2,925
Family Island	1,399	88	240	13	1,487	253	1,740
Total	14,201	507	2,144	98	14,708	2,242	16,950

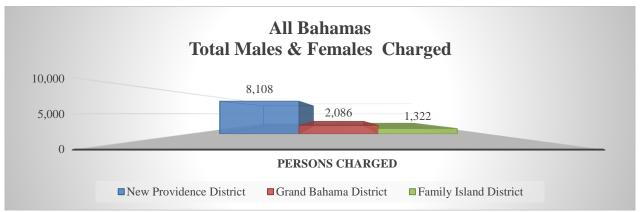
Persons Charged Analysis

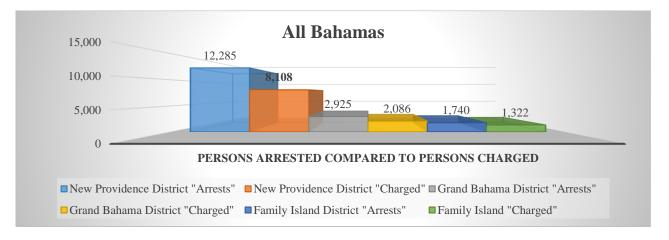
For the period in review, there were a total of 11,516 persons charged with different offences. Males accounted for 9,846 persons charged. Adult males accounted for 83% or 9,531 persons charged and juvenile males accounted for 3% or 315 persons charged. Adult females accounted for 14% or 1,608 of persons charged and juvenile females accounted for less than 1% or 62 of females charged. The New Providence District accounted for 70% or 8,108 persons charged. Grand Bahama and the Northern Bahamas District accounted for 18% or 2,086 persons charged. The Family Islands District accounted for 12% or 1,322 persons charged.

	Person	s Charged by A	ge Group and (Gender	Total Charge	Total	
District	Ma	ales	Fen	nales	All	All	Charged
	Adult	Juvenile	Adult	Juvenile	Males	Females	Chargeu
New Providence	6,694	183	1,198	33	6,877	1,231	8,108
Grand Bahama	1,766	64	236	20	1,830	256	2,086
Family Island	1,071	68	174	9	1,139	183	1,322
Total	9,531	315	1,608	62	9,846	1,670	11,516

District	Persons Arrested	Persons Charged	% Persons Charged
New Providence	12,285	8,108	66
Grand Bahama	2,925	2,086	71
Family Island	1,740	1,322	76
Total	16,950	11,516	68







Quality Control Unit



Mr. Ricardo Adderley, MBA Chief Superintendent of Police Officer in Charge Quality Control Unit

The Quality Control Unit (QCU) was established in January 2023 to provide resolute data assurances that are reliable and trustworthy to support crime prevention initiatives and enhance human resource management. The Unit ensures data integrity standards are maintained at the highest levels within the Crime Management Module of the AS400 database.

The Unit functions as a regulatory data authority liaising with all police divisions throughout the Commonwealth of The Bahamas in order to vet new and existing data entered into the AS400 database as well as to resolve any ambiguities in data entries.

The daily operation of the Quality Control Unit is headed by Chief Superintendent Ricardo J. Adderley, who is assisted by 2 Inspectors, 2 Sergeants, 1 Corporal, 3 Constables and 1 Police Reserve.

The responsibilities of the Unit include, but are not limited to:

- Tracking all entries into the AS400 database on a daily basis and request feedback on updates initiated and/or investigated by any division within the Force
- Requesting updates on cases that are left pending and/or have obvious lines of investigations that have not been updated into the AS400 database;
- Tracking and reporting on General Information, Other Activity, Miscellaneous Offences, and Assistance Requested to guide divisions in curing misclassifications;
- Monitoring misclassifications and providing feedback on resolution to all cases.

QCU Activity

For the period in review, the Quality Control Unit engaged in a total of 11,704 activities, including report generation, deficiency audits, and case resolution as outlined in the table below.

Activity	Total
Deficiency Report	39
Bolo Report	25
ACP Report	5
Saturation Report	5
Crime Report	5
Monthly Report	12
Quarterly Report	4
Half Year Report	2
End of Year Report	1
Deficiency Audit	5,226
Other Cases Audit	3,721
Cases Resolved	2,659
Total	11,704





The Staff Office is responsible for the Commissioner and Deputy Commissioner's chauffeurs, the Quarter Guard, dispatch, foyer personnel, security and patrols of the Police Headquarters compound, the Commissioner's residence, and the safety and well-being of SELT, police officers, and civilian staff working at and visiting Headquarters. The division is headed by ASP D. Davis, who is assisted by 3 Inspectors, 4 Sergeants, 4 Corporals, And 1 Constable.

Productivity Loss

Mr. Delvin Davis, AA
Assistant Superintendent of Police
Executive Assistant

For the period in review, the productivity loss of \$62,951.00

Commissioner's Office

For the period in review, the Staff Office recorded 496 certified sick days at a productivity loss of \$62,951.00

Retirements, Resignations, Re-engagements and Dismissals

For the period in review, the following officers re-engaged for various time periods as outlined below.

- Cpl. 3910 Brandon Bethel
- Cpl. 3960 Kendace Robinson

Training

For the period in review, officers attached to the Division attended the following training courses and seminars as outlined in the following table.

Course/Seminar	Number of Officers
Cpl. 3464 Collie (Security Intelligence Course)	1
PC 4052 Kelly (Defensive Driving Course)	1
Total	2

Social Events

In an effort to create synergy and build camaraderie among all staff members, the Division hosted the following social events during the period.

- New Year Social (January 2023)
- Social September 22, 2023
- Birthday Social for R/Cpl. 1737 Sawyer October 2023.



Mr. Darron Nixon Chief Superintendent of Police O/C Central Intelligence Bureau

Central Intelligence Bureau/Justice Protection Unit

The Bureau is headed by Chief Superintendent Darron Nixon, who is assisted by 1 Superintendent, 3 Assistant Superintendents, 8 Inspectors, 5 Sergeants, 5 Corporals, 4 Constables, 2 Chief Petty Officers, and 2 Petty Officers.

Police Activity

For the period in review, the Bureau provided intelligence which led to the arrest of 475 persons for various criminal offences. This figure represents an increase of 136% over 2022 when 201 persons were arrested. As a result, 101 persons were charged and

placed before the courts, representing a 21% charge rate.

The Bureau is charged with a range of responsibilities, including vetting for other law enforcement organizations. The table below gives details for Criminal Intelligence vetting.

		Criminal l	Intelligence	Vetting			Total	
Agency/Department	Total	Search	Results	C	ender	Total Vetting	Vetting	
Agency/Department	Vetting	Traced	Not	Genuel		Completed	Pending	
	Received	Traceu	Traced	Male	Female		rending	
Royal Bahamas Police Force	259	20	239	220	39	259	0	
Royal Bahamas Defense Force	178	6	172	170	8	178	0	
Bahamas Customs Department	64	0	64	64	0	64	0	
Bahamas Dept. of Corrections	114	0	114	69	45	114	0	
Bahamas Investment Authority	1	0	1	0	1	1	0	
Department of Immigration	4	0	4	2	2	4	0	
Security Intelligence Branch	637	11	626	550	87	637	0	
Criminal Records Office	397	73	324	361	36	397	0	
Prerogative of Mercy	83	21	62	78	5	83	0	
Financial Crime Investigations	4	3	1	4	0	4	0	
Federal Bureau of Investigation	22	0	22	16	6	22	0	
University of the Bahamas	16	1	15	6	10	16	0	
Total	1,779	135	1,644	1,540	239	1,779	0	

		Persons Profile	ed		T	04	
Nationality		Males	Hamalac		Out Custody	Total	
	Adult	Juvenile	Adult	Juvenile	Custody	Custody	
Bahamian	286	1	21	1	0	0	309
Chinese	1	0	0	0	0	0	1
Jamaican	1	0	0	0	0	0	1
Total	288	1	21	1	0	0	311

	Prison Activity						
Prisoner Escape	Prisoners Interviewed	Persons of Interest Released	Persons on Bail	Persons Time Served	Release Alerts		
Nil	10	281	930	1,341	277		

Productivity Loss

For the period in review, the Division recorded 882 certified sick days at a productivity loss of \$107,814.00.

Training

For the period in review, officers attached to the Division attended the following training courses and seminars as outlined in the following table. The table also highlights in-house training conducted by the Division.

Course/Seminar/Presentations	Number of Times	Officers Attending
BITMAP	1	2
Brief Cam/Fusus Seminar c/o Real Time Crime	1	8
CCTV Training	1	2
Cyber Threat and Open Source Tool Training	1	3
Gangs in the Caribbean	1	4
Homeland Security Field Intelligence	1	3
IACP Conference 2023	1	2
National Gender Equality & Equity Policy	1	1
OAS Cybersecurity Symposium	1	1
V.I.P Protection Course	1	2
Weekly Crime Analysis Presentation – Operation Secure	60	multiple
In-house Training		
Informant handling/DIO Training	1	9
Webinar		
Introduction to Artificial Intelligence (A.I)	1	1
Trans-National Crime	1	1
WCO Project BOLT Cyber Crime Webinar	1	2
DIO Meetings		
Weekly Meetings	39	multiple

Social Events

In an effort to create synergy and build camaraderie among all staff members, the Division hosted a number of social events inclusive of the following:

• 57 Social Events – Monthly Socials, Mother's Day Appreciation, Father's Day Appreciation, Officer of the Quarter and Director's Award Recipient, Thanks Giving Day, etc.



The daily operation of the Public Affairs & Communication Department is headed by Chief Superintendent Chrislyn Skippings, who is assisted by 1 Superintendent, 3 Inspectors, 2 Sergeants, 1 Corporals, 2 Constables, 1 Police Reserve Assistant Superintendent and 1 Civilian.

Police Activity

For the period in review, the Department spearheaded 1,268 initiatives geared towards preventing crime and the fear of crime throughout our communities. The tables below give further details on the breakdown of the initiatives and news releases:

Productivity Loss

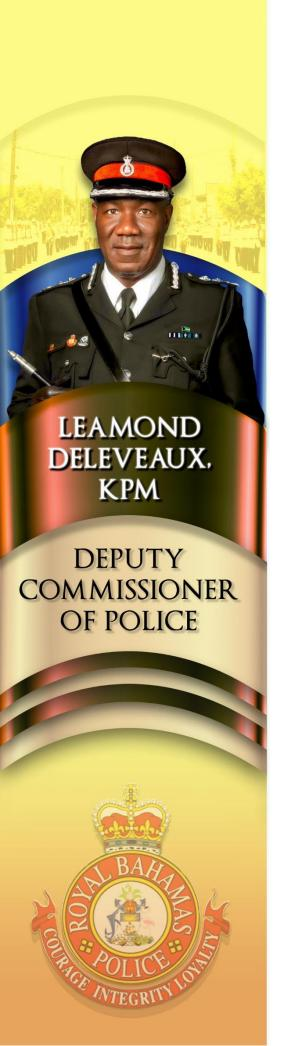
For the period in review, the Department recorded a total of 43 certified sick days at a productivity loss of \$5,677.00.

Initiatives	No.
News Release	712
Bahamas Crime	
Report	156
Billboard	5
Crime Scene	
Interviews	24
Flyers	7
Funeral Protocol	21
Live Stream	7
Media Partnership	37
Newspaper Articles	7
Photographic Events	192
Press Briefings	12
Protocol Event	25
Radio Interviews	2
Recorded PSA	6
Scene Visited	1
Speaking	
Engagements	21
Television Interview	1
Victim Support	3
Video	8
Viewing Protocol	17
Walk-a-Bout	4
TOTAL	1268

No.	News Release Topics	No.
1.	Abduction	2
2.	Accident	4
2. 3.	Advisory	55
4.	Armed Robbery	264
5.	Arraignment	141
6.	Arson	3
7.	Assault	3
8.	Attempted Abduction	3 2
9.	Attempted Armed Robbery	3
10.	Attempted Murder	1
11.	Attempted Suicide	13
12.	Boat Accident	6
13.	Bomb Threat	4
14.	Breach of Bail	8
15.	Burglary	2
16.	Counterfeit	1
17.	Daily Update	94
18.	Damage	13
19.	Dog Attack	2
20.	Drowning	17
21.	Drug Arrest	176
22.	Emergency Landing	3
23.	Erroneous Report	2
24.	Escapee	2

25.	Explosion	1
26.	Fatality	31
27.	Fire	8
28.	Firearm Arrest	186
29.	Fixed Penalty Notice	2
30.	Found Ammunition	1
31.	Found Drugs	81
32.	Found Firearm	51
33.	Fraud	3
34.	Fraudulent Documents	1
35.	Grievous Harm	2
36.	Gunshots	1
37.	House Breaking	1
38.	Illegal Immigrants	13
39.	Incest	1
40.	Incident at Sea	10
41.	Industrial Accident	1
42.	Industrial Fatality	1
43.	Infanticide	1
44.	Initiative	1
45.	Manslaughter	1
46.	Missing Person	5
47.	Murder	81
48.	Near Drowning	4
49.	Officer Shot	3
50.	Operation	110

51.	Plane Crash	4
52.	Police Shooting	11
53.	Robbery	5
54.	Sexual Assault	35
55.	Shooting	128
56.	Shop Breaking	2
57.	Stabbing	68
58.	Stealing	3
59.	Stolen Vehicle	43
60.	Stolen Vessel	7
61.	Sudden Death	27
62.	Suicide	4
63.	Traffic Injury	4
64.	Unlawful Assembly	1
65.	Update	73
66.	Weekly Update	350
	TOTAL	2187



R_{EMIT} OF DEPUTY COMMISSIONER

DISCIPLINE,
PROSECUTIONS
&
FAMILY ISLANDS

Court Liaison Section



The daily operation of this section is headed by Superintendent Mr. Raymond Hanna, who is assisted by 1 Assistant Superintendent, 2 Inspectors, 9 Sergeants, 11 Corporals, 10 Constables, and 2 Reservists.

Police Activity

For the period under review, the Court Liaison Section arranged 310 matters in the Supreme Court. There were 3,227 persons served with summonses to appear in court for these matters: 2,142 officers and 1,085 civilians. The following table gives details on the type of offenses, VBIs, bail or amount of acquittals, sentencing, and case dispositions.

Mr. Raymond Hanna, LLM Superintendent of Police O/C Court Liaison Section

	Convictions	Bail Granted	Warrants	Case Management	Bail Variation	Bail Denied
TOTAL	56	87	42	1674	2	33

Productivity Loss

For the period in review, the Court Liaison Section recorded a total of 615 certified sick days at a productivity loss of \$85,637.00

Retirements, Resignations, Re-engagements and Dismissals

For the period in review, the following officers retired or resigned from the Royal Bahamas Police Force:

- ASP Nathan Mackey
- Sgt. 1879 Ann Robinson

For the period in review, the following officers re-engaged for various time periods with the Royal Bahamas Police Force:

- Sgt. 329 Albury
- Sgt. 235 Allen Ferguson

Police Prosecutions Division



The daily operation of the Police Prosecutions Division is headed by Chief Superintendent Clifford Daxon, who is assisted by 2 Superintendents, 4 Assistant Superintendents, 6 Inspectors, 12 Sergeants, 5 Corporals, 7 Constables, and 3 Civilians.

Productivity Loss

For the period in review, the Police Prosecution Division recorded 1,481 certified sick days at a productivity loss of \$178,277.00.

Training

For the period in review, officers attached to the Division attended the following training seminars as outlined in the table below:

Mr. Clifford Daxon Chief Superintendent of Police O/C Police Prosecutions Division

Course/Seminar	Number of Officers
Five Stone International - Fort Lauderdale Florida (fraud and money laundering)	2
Total	2

Police Activity

During the period in review, the Division pursued 12,851 court matters from the Magistrates Court, reflecting an 11% increase from the 11,568 matters prosecuted in 2022. Out of the 3,838 matters concluded in 2023, there were 2,509 convictions, 23 cases discharged due to the defendant's demise, 127 cases acquitted post-trial, 921 cases discharged by the court, and 407 cases withdrawn by the virtual complainant.

Police Prosecutions Adult

Cases for Prosecution	New Cases	VBI Served	Trial Adj.	Adj. for Service of V.B.I.	Final Adj. Pros	Adj. For Sentencing & Or Report	Final Adj. Defense	Adj. Decision PF Case	Adj. Court Ruling	W.O.A Issued	Total
Total	3776	341	5264	978	16	1388	183	36	56	813	12,851

Police Prosecutions Adult

Completed	Court Case Disposition								
Cases Offence Type	Conviction & Sentenced	Discharge 230(2)b(i)/ (ii)	Withdrawn by Complainant	Conviction Conditional Discharge	Community Service/ Counseling	Conviction Absolute Discharge	Acquit tal	Deceased	Total
Total	1685	867	387	423	10	317	127	23	3838

Police Prosecutions Juvenile Court

Cases for Prosecution	New Cases	VBI Served	Trial Adj.	Adj. for Service of V.B.I.	Final Adj. Pros	Adj. For Sentencing & Or Report	Final Adj. Defense	Adj. Decision PF Case	Adj. Court Ruling	W.O.A Issued	Total	
Total	126	5	198	14	-	23	02	284	-	41	693	

Police Prosecutions Juvenile Court

Completed	Completed Juvenile Court Case Disposition							
Cases Offence Type	Conviction & Sentenced	Discharge 230(2)b(i)/ (ii)	Withdrawn by Complainant	Conviction Conditional Discharge	Community Service/ Counseling	Conviction Absolute Discharge	Acquittal	Total
Total	29	54	20	25	20	-	-	148

Remand Court-Prisoners Processed

MAGI	MAGISTRATE COURT			SUPREME COURT			RT OF APP	EAL
Male	Female	Total	Male Female		Total	Male	Female	Total
15957	717	16674	1968	29	1997	206	25	231

Warrants Section-Warrants Disposition

Supreme Court Received	Criminal Received	Traffic Received	Committal Received	Civil Rec'd	Warrant Entered	Warrant Executed	Warrants Cancelled
97	538	6460	65	226	6737	1285	4545

Magistrate's Court Police Division



Productivity Loss

Constables and 1 Local Constable.

For the period in review, the Magistrate Court Police Division recorded 1,200 certified sick days at a productivity loss of \$144,197.00

The daily operation of the Magistrate's Court Police Division is headed by Chief Superintendent Clifford Daxon, who is assisted by 3 Inspectors, 2 Sergeants, 6 Corporals, 6

Police Activity

Mr. Clifford Daxon Chief Superintendent of Police O/C Police Prosecution Division For the period in review, the Division assisted with the safe keeping and transit of 10,271 prisoners. The table below provides further details.

January 1st to December 31st Year 2023						
Inmates from BDOC	First Pleas	Released	Remanded/ Sentenced	Total Prisoners for the Year		
3,709	6,562	4,923	5,348	10,271		

Suspect Intake					
M	ale	Female			
Adult	Juvenile	Adult	Juvenile		
6,969	310	715	27		

Disciplinary Tribunal



The daily operation of the Tribunal Court of Enquiry is headed by Presidents' Chief Superintendents Mareno Hinds, David Lockhart, Rodney Williams, Kenrid Neely and Christopher Minus who are assisted by 1 Superintendent and 1 Civilian.

Police Activity

During the period in review, there were 265 offenses committed, marking a 37% surge from the 193 offenses recorded in 2022. Of these, 153 matters have been resolved, 112 are still pending, and 9 officers have been placed under interdiction. Detailed information on persons charged and case outcomes is provided in the following table.

Mr. Mareno Hinds, BA Chief Superintendent of Police President of Disciplinary Tribunal

Police Tribunal Court of Enquiry

Disposal of Matters	Total
Acquitted	8
Conviction & Sentenced	141
Withdrawn 230 (2)B(1)	1
Withdrawn 230 (2)B(2)	2
Withdrawn By Complainant	1
Total	153

Demographics of Officers						
Ranks	Male	Female	Total			
Inspectors	7	0	7			
Reservist Inspector	1	0	1			

Sergeants	18	5	23
Reservist Sergeant	2		2
Corporals	22	3	25
Reservist Corporal	1		1
Constables	42	8	50
Total	93	16	109

Complaints & Corruption Branch



The daily operation of the Complaints & Corruption Branch is headed by Chief Superintendent Marlon Fulford, who is assisted by 1 Chief Superintendent, 2 Assistant Superintendents, 5 Inspectors, 1 Sergeant, and 1 Civilian.

Police Activity

For the period in review, the Branch arrested 3 persons for various Infractions, showing no net change from the 3 arrests made in 2022. The following table gives further details on persons arrested and charged.

Mr. Marlon Fulford Chief Superintendent of Police Director of Complaints & Corruption Branch

Offence	A	Arrests by Age G	Froup and Gend	Total Arrests By Gender		Total Males &	
	\mathbf{M}	lales	Fema	ales	All Males	All	Females
	Adult	Juvenile	Adult	Juvenile		Females	Arrested
Extortion	2	-	-	-	2	-	2
Indecent Assault	1	-	-	-	1	-	1
Total	3	-	-	-	3	-	3
Offence	Person	ns Charged by A	Age Group and (Gender	Total Cha Geno	Total Males &	
	\mathbf{M}	lales	Fema	ales	All Males	All	Females
	Adult	Juvenile	Adult	Juvenile		Females	Charged
Likely to Bring Discredit on the reputation of the R.B.P.F.	2	-	-	-	-	-	2
Total	2	-	-	-	-	-	2

Productivity Loss

For the period in review, the Complaints & Corruption Branch recorded 140 certified sick days at a productivity loss of \$22,270.00

Retirements, Resignations, Re-engagements and Dismissals

For the period in review, the following officers retired or resigned from the Royal Bahamas Police Force:

- ASP F. Taylor
- W/ASP Y. Albury

For the period in review, the following officers re-engaged for various time periods with the Royal Bahamas Police Force:

• Sgt. 3576 Bowleg

Training

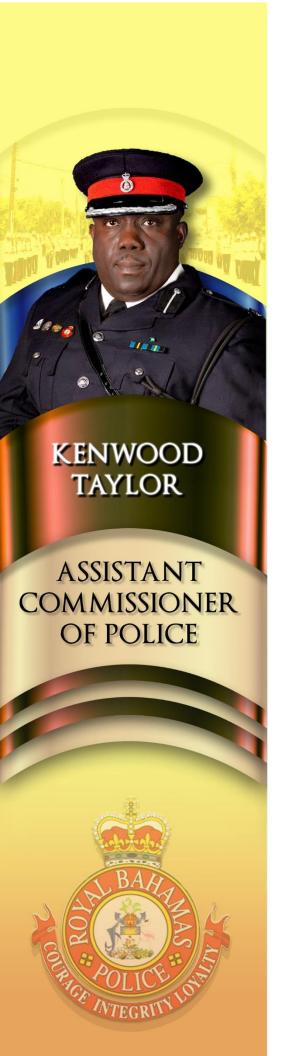
For the period in review, officers attached to the Division attended the following training courses and seminars as outlined in following table.

Course/Seminar	Number of Officers
Body Cam	7
Total	
In-house Training	
Registry Duties	1
Registry Duties	1
Total	9

Social Events

In an effort to create synergy and build camaraderie among all staff members, the Division hosted the following social events during period:

• Retiree Luncheon



REMIT OF ASSISTANT COMMISSIONER

FAMILY ISLANDS

Acklins / Crooked Island Division



The daily operation of the Acklins/Crooked Island & Long Cay Division is headed by Chief Superintendent Calvin Robinson, who is assisted by 2 Assistant Superintendents, 4 Sergeants, 3 Corporals and 1 Constable.

Police Activity

For the period in review, the Division arrested 13 persons for various criminal offences. This figure represents a 63% decrease over 2022 when 35 persons were arrested. As a result, 6 persons were charged and placed before the courts. The following table gives further details on persons arrested and charged.

Mr. Calvin Robinson
Chief Superintendent of Police
O/C Acklins/Crooked Island Division

		Age Group	and Gender		Total By	Total	
	M	lales	Fem	ales	All Males	All	Males &
	Adult	Juvenile	Adult	Juvenile	All Males	Females	Females
Arrest	13	0	0	0	13	0	13
Charge	6	0	0	0	6	0	6

Traffic

During the period in review, the Division investigated a total of 8 traffic accidents. Additionally, 9 notices of intended prosecution forms were served on the drivers. The table below gives details on traffic accident reports for the period in review.

Traffic Accidents	Speed Factor	W/O Due Care & Attention	Total Accidents	Total Notices of Intended Prosecution Served
No Injuries	1	4	5	6
Minor Injuries	1	1	2	3
Serious Injuries	0	1	1	
Fatalities	0	0	-	0
Hit & Run	0	0	-	0
Total	2	6	8	9

Productivity Loss

For the period in review, the Acklins/Crooked Island Division recorded 159 certified sick reports at a productivity loss of \$20,394.00.

Retirements, Resignations, Re-engagements and Dismissals

For the period in review, the following officer retired from the Royal Bahamas Police Force:

Constable 4059 Cargian Forbes

For the period in review, the following officer re-engaged for an additional period with the Royal Bahamas Police Force.

• Cpl 1667 Bernard Johnson

Training

For the period in review, officers attached to the Division attended the following training courses and seminars as outlined in table below.

Course/Seminar		Number of Officers Trained
School Resource Officers Course		2
	Total	2
In-house Training		
AS-400 System Training and Applications		1
	Total	1

Social Events

In an effort to create synergy and build camaraderie among all staff members, the Division hosted the following social events during the period.

 On Sunday, January 29, 2023, at about 11:00am Insp. S. Gordon led the officers of Crooked Island District inclusive of reservists to the Evangelistic Pentecostal Baptist Church for a combine Baptist Church Service. Insp. Gordon gave remarks and thanked the residents for continued support and prayers.



The daily operation of the Andros Division is headed by Chief Superintendent Bradbury Styles, who is assisted by 2 Assistant Superintendents, 4 Inspectors, 13 Sergeants, 2 Corporals, 7 Constables, and 3 Civilians.

Police Activity

For the period in review, the Division arrested 235 persons for various criminal offences. This figure represents a 56% increase over 2022 when 151 persons were arrested. As a result, 133 persons were charged and placed before the courts. The following table gives further details on persons arrested and charged.

	Age Group and Gender				Total By Gender		Total
	Males		Females		A 11 3 / - 1	All	Males & Females
	Adult	Juvenile	Adult	Juvenile	All Males	Females	remaies
Arrest	179	23	27	6	202	33	235
Charge	97	17	16	5	114	21	135

Traffic

During the period in review, the Division investigated a total of 7 traffic accidents. Additionally, 41 notices of intended prosecution forms were served on the drivers. The table below gives details on traffic accident reports for the period in review.

Traffic Accidents	Speed Factor	W/O Due Care & Attention	Total Accidents	Total Notices of Intended Prosecution Served
No Injuries	2	2	4	11
Minor Injuries	1	0	1	30
Serious Injuries	0	0	0	0
Fatalities	1	0	1	0
Hit & Run	1	0	1	0
Total	5	2	7	41

Productivity Loss

For the period in review, the Andros Division recorded 682 certified sick days at a productivity loss of \$86,261.

Retirements, Resignations, Re-engagements, and Dismissals

For the period in review, the following officers retired or resigned from The Royal Bahamas Police Force:

- Supt Timothy Sweeting
- Sgt 1788 Forbes
- P.C. 1844 Deveaux
- Sgt. 1848 Scott

Training

For the period in review, officers attached to the Division attended the following training courses and seminars as outlined in the following. The table also highlights in-house training conducted by the Division.

Course/Seminar	Number of Officers Trained
Fire safety seminar	4
Total	4

Social Events

In an effort to create synergy and build camaraderie among all staff members, the Division hosted the following social events during the period.

- Retirement social for Supt Wilson
- Social for Sgt 1848 Scott



Mr. Alfred Dean Superintendent of Police O/C Berry Island & Chub Cay

Berry Island & Chub Cay Division

The daily operation of the Berry Island and Chub Cay Division is headed by Superintendent Alfred Dean who is assisted by 1 Assistant Superintendent, 2 Sergeants, 2 Corporals and 2 Constables.

Police Activity

For the period in review, the Division arrested 25 persons for various criminal offenses. This figure represents a 4% increase over 2022 when 24 persons were arrested. As a result, 15 persons were charged and placed before the courts. The following table gives further details on persons arrested and charged.

	Age Group and Gender				Total By Gender		Total
	N	Iales	Fem	ales	A 11 3 6 1	All	Males & Females
	Adult	Juvenile	Adult	Juvenile	All Males	Females	remaies
Arrest	22	0	3	0	22	3	25
Charge	14	0	1	0	14	1	15

During the period in review, the Division investigated a total of 3 traffic accidents. Additionally, 3 notices of intended prosecution forms were served on the drivers. The table below gives details on traffic accident reports for the period in review.

Traffic Accidents	Speed Factor	W/O Due Care & Attention	Total Accidents	Total Notices of Intended Prosecution Served
No Injuries	3	3	3	3
Minor Injuries	0	0	0	0
Serious Injuries	0	0	0	0
Fatalities	0	0	0	0
Hit & Run	0	0	0	0
Total	3	3	3	3

Productivity Loss

For the period in review, the Berry Island Division recorded 139 certified sick days at a productivity loss of \$18,426.00

Retirements, Resignations, Re-engagements and Dismissals

For the period in review, the following officers reengaged for various time periods as outlined below:

- Cpl 3573 McKinney
- PC 3743 Strachan



The daily operation of the Cat Island Division is headed by Chief Superintendent Sheldon Knowles, who is assisted by 2 Assistant Superintendents, 2 inspectors, 6 Sergeants, 2 Corporals and 1 Civilian.

Police Activity

For the period in review, the Division arrested 19 persons for various criminal offences. This figure represents a 12% increase over 2022 when 17 persons were arrested. As a result, 17 persons were charged and placed before the courts. The following table gives further details on persons arrested and charged.

		Age Group and Gender				Total By Gender		
	Males Females		Males Females		nales	A 11 3 6 1	All	Males & Females
	Adult	Juvenile	Adult	Juvenile	All Males	Females	remates	
Arrest	19	0	0	0	19	0	19	
Charge	17	0	0	0	17	0	17	

During the period in review, the Division investigated a total of 8 traffic accidents. Additionally, 8 notices of intended prosecution forms were served on the drivers. The table below gives details on traffic accident reports for the period in review.

Traffic Accidents	Speed Factor	W/O Due Care & Attention	Total Accidents	Total Notices of Intended Prosecution Served
No Injuries	0	2	2	8
Minor Injuries	6	0	6	0
Serious Injuries	0	0	0	0
Fatalities	0	0	0	0
Hit & Run	0	0	0	0
Total	6	2	8	8

Productivity Loss

For the period in review, the Cat Island Division recorded 302 certified sick days at a productivity loss of \$37,940.

Training

For the period in review, officers attached to the Division attended the following training courses and seminars as outlined in the following table. The table also highlights in-house training conducted by the Division.

Course/Seminar	Number of Officers Trained
School Resource Officers Course	2
Total	2





Mr. Jeremy Henfield Chief Superintendent of Police O/C Eleuthera Division

The daily operation of the Eleuthera Division is headed by Chief Superintendent Jeremy Henfield, who is assisted by 2 Superintendents, 3 Assistant Superintendents, 8 Inspectors, 12 Sergeants, 14 Corporals, 4 Constables and 3 Civilians.

Police Activity

For the period under review, the Division arrested 739 persons for various criminal offenses. This figure represents a 26% increase over 2022 when 586 people were arrested. As a result, 546 people were charged and placed before the courts. The following table gives further details on the persons arrested and charged.

	Age Grou	p and Gender		Total By Ger	Total By Gender		
	Males		Females		41137	All	Males & Females
	Adult	Juvenile	Adult	Juvenile	All Males	Females	remaies
Arrest	594	45	95	5	639	100	739
Charge	449	34	60	3	483	63	546

During the period in review, the Division conducted 191 road checks. The Division also investigated 161 traffic accidents, which resulted in 221 notices of intended prosecution being served on the drivers. The table below gives a further breakdown of the traffic accidents.

Traffic Accidents	Speed Factor	W/O Due Care & Attention	Mechanical Failure	Total Accidents	Total Notices of Intended Prosecution Served
No Injuries	1	71	2	74	110
Minor Injuries	0	59	2	61	88
Serious Injuries	0	20	0	20	21
Fatalities	0	3	0	3	1
Hit & Run	0	3	0	3	1
Total	1	156	4	161	221

Productivity Loss

For the period in review, the Eleuthera Division recorded 1,481 certified sick days at a productivity loss of \$18,459.00

Training

For the period in review, officers attached to the Division attended the following training courses and seminars as outlined below. The table also highlights in-house training conducted by the Division.

Course/Seminar	Number of Officers Trained
Small Arms Trafficking (ILEA)	2
Gangs of the Caribbean (Virtual)	1
Total	3
In-house Training	
Corporal's Seminar	8
Women's Seminar	18
CMS Refresher – SUPT, ASPS, INSPS, SGTS	26
Total	52

Social Events

In an effort to create synergy and build camaraderie among all staff members, the Division hosted the following social events during the period.

- Welcome back brother: The Division welcomed back to work one of their own; and
- Sgt. 44 Frederick Anderson whom had been absent for two years.

Exuma, Ragged Island & Cays Division



Mr. James Moss Chief Superintendent of Police O/C Exuma, Ragged Island & Cays Division

The daily operation of the Exuma, Ragged Island & Cays Division is headed by Chief Superintendent James Moss, who is assisted by 2 Assistant Superintendents, 4 Inspectors, 12 Sergeants, 9 Corporals, and 9 Constables.

Police Activity

For the period under review, the Division arrested 150 persons for various criminal offenses. This figure represents an 18% decrease over 2022 when 182 people were arrested. As a result, 78 persons were charged and placed before the courts. The table below gives further details on persons arrested and charged.

	I	Age Group an	Total By	y Gender	Total		
	Male		Females		All	All	Males
	Adult	Juvenile	Adult	Juvenile	Males	Females	& Females
Arrest	130	3	16	1	133	17	150
Charge	67	2	9	0	69	9	78

Traffic

During the period, the Division conducted 16 road checks. There were 25 investigations for traffic accidents, which resulted in 84 notices of intended prosecution being served on the drivers. The table below gives a further breakdown of the traffic accidents.

Traffic Accidents	W/O Due Care & Attention	Mechanical Failure	Total Accidents	Total Notices of Intended Prosecution Served
No Injuries	38	0	38	52
Minor Injuries	14	1	15	17
Serious Injuries	3	0	3	6
Fatalities	4	0	4	3
Hit & Run	6	0	6	6
Total	65	1	66	84

Productivity Loss

For the period in review, the Division recorded 271 certified sick days at a productivity loss of \$35,198.00

Training

For the period in review, officers attached to the Division attended the following training courses and seminars as outlined in the table below.

Course/Seminar	Number of Officers
Security & Intelligence Branch V.I.P Protection Course	1
Introduction to Wild land Fire Course	2
Interpol Policing Capabilities Program	1
Weapons Trafficking and Gangs Model Law	1
Total	5



Inagua Division

The daily operation of the Inagua Division is headed by Chief Superintendent Joel Farquharson, who is assisted by 1 Inspector, 2 Sergeants, and 1 Constable.

Police Activity

For the year in review, the Division arrested 494 persons for various criminal offenses. This represents a decrease of 29% over 2022, when 694 people were arrested. As a result, 475 persons were charged and placed before the courts. The following table gives further details on persons arrested and charged.

Mr. Joel Farquharson Chief Superintendent of Police O/C Inagua Division

	Age Group and Gender				Total By Gender		Total		
	Males		Males Females		Males Females		A 11 3 6 1	All	Males & Females
	Adult	Juvenile	Adult	Juvenile	All Males	Females	remates		
Arrest	388	17	88	1	405	89	494		
Charge	373	15	86	1	388	87	475		

Traffic

During the period, the Division investigated 6 traffic accidents, which resulted in 8 notices of intended prosecution being served on the drivers.

Traffic Accidents	W/O Due Care & Attention	Total Accidents	Total Notices of Intended Prosecution Served
No Injuries	2	2	4
Minor Injuries	2	2	2
Serious Injuries	2	2	2
Total	6	6	8

Productivity Loss

For the period in review, the Division recorded 41 certified sick days at a productivity loss of \$5,240.

Training

For the period in review, officers attached to the Division attended the following training courses and seminars as outlined below. The table also highlights in-house training conducted by the Division.

Course/Seminar	Number of Officers Trained
W/Pc 4790 Teronique Major School Resource Officer	1
Total	1

In an effort to create synergy and build camaraderie among all staff members, the Division hosted the following social events during the period.

• Matthew Town Police Station Social: The purpose was to create camaraderie amongst officers and a synergy encouraging better work relations in the work place.





The daily operation of the Long Island Police Division is headed by Chief Superintendent K. McGregor, who is assisted by 3 Assistant Superintendents, 1 Inspector, 5 Sergeants, 4 Corporals, 4 Constables and 6 Civilians.

Police Activity

For the period in review, the Division arrested 30 persons for various criminal offences. This figure represents an increase of 233% over 2022 when 9 persons were arrested. As a result, 8 persons was charged. The following table gives further details on persons arrested and charged.

Mr. Kevin McGregor Chief Superintendent of Police O/C Long Island Division

	Age Group and Gender				Total By	Gender	Total
	N	Tales	Fem	ales	All Malan	All	Males & Females
	Adult	Juvenile	Adult	Juvenile	All Males	Females	remates
Arrest	24	0	6	0	30	0	30
Charge	8	0	0	0	8	0	8

Traffic

During the period, the Division conducted 9 road checks. There was also 19 investigations for traffic accidents, which resulted in 8 notices of intended prosecutions being served on the drivers.

Traffic Accidents	Speed Factor	W/O Due Care & Attention	Total Accidents	Total Notices of Intended Prosecution Served
No Injuries	4	4	8	3
Minor Injuries	4	6	10	4
Serious Injuries	1	0	1	1
Total	9	10	19	8

Productivity Loss

For the period in review, the Division recorded 438 certified sick days at a productivity loss of \$50,027.

Training

For the period in review, officers attached to the Division attended the following training courses and seminars outlined below. The table also highlights in-house training conducted by the Division.

Course/Seminar	Number of Officers Trained
First Aid &CPR	1
N.E.M.A Preparedness course	1
Motorcycle Training	1
National School Resources Officers	2
Total	5

In an effort to create synergy and build camaraderie among all staff members, the Division hosted the following social events during the period:

- Birthday Luncheon
- Staff Luncheon
- Birthday Social
- Breakfast Luncheon
- Staff Social

Mayaguana Division



Mr. Mario Murphy Superintendent of Police O/C Mayaguana Division

The daily operation of the Mayaguana Division is headed by Superintendent Mario C. Murphy, who is assisted by 1 Sergeant and 2 Constables.

Police Activity

For the period in review, the Division arrested 7 persons for various criminal offences. This figure represents a decrease of 50% over 2022, when 14 person were arrested. As a result, 6 persons were charged placed before the courts. The table below gives further details on persons arrested and charged.

	Age Group and Gender					Total By Gender	
Males		Females		All	All	Males &	
	Adult	Juvenile	Adult	Juvenile	Males	Females	Females
Arrest	7	0	0	0	7	0	7
Charge	6	0	0	0	6	0	6

Traffic

During the period, the Division conducted 6 road checks.

Productivity Loss

For the period in review, the Mayaguana Division recorded 13 certified sick days at a productivity loss of \$1,456.00.

In an effort to create synergy and build camaraderie among all staff members, the Division hosted the following social events during the period.

- WPC 4172 Simms Farewell Social
- PC 4447 Knowles Farewell Social

San Salvador & Rum Cay Division



The daily operation of the San Salvador & Rum Cay Division is headed by Superintendent Edison Lewis, who is assisted by 2 Assistant Superintendents, 2 Inspectors, 1 Sergeant, 1 Corporal, 1 Constable and 6 Reserve Officers.

Police Activity

For the period in review, the Division arrested 26 persons. This figure represents a 4% increase over 2022 when 25 persons were arrested. As a result, 18 persons were charged and placed before the courts. The table below gives further details on persons arrested and charged.

Mr. Edison Lewis
Superintendent of Police
O/C San Salvador & Rum Cav Division

		Age Group a	ınd Gender	Total B	Total		
	Males Females		males	All	All	Males &	
	Adult	Juvenile	Adult	Juvenile	Males	Females	Females
Arrest	25	0	1	0	25	1	26
Charge	17	0	1	0	18	0	18

Traffic

For the period in review, the Division conducted 28 road checks. Additionally, there were 12 investigations for traffic accidents which resulted in 14 notices of intended prosecution being served on the drivers. The table below gives a further breakdown of the traffic accidents.

Traffic Accidents	Speed Factor	W/O Due Care & Attention	Mechanical Failure	Total Accidents	Total Notices of Intended Prosecution Served
No Injuries	1	8	1	8	8
Minor Injuries	0	4	0	4	6
Serious Injuries	0	0	0	0	0
Fatalities	0	0	0	0	0
Hit & Run	0	0	0	0	0
Total	1	12	1	12	14

Productivity Loss

For the periods in review, the Division recorded a total of 87 certified sick days at a productivity loss of \$10,913.00

Training

For the period in review, officers attached to the Division attended the following training courses/seminars and lecture meeting as outlined in the following table. The table also highlights in-house training conducted by the Division for the year.

Course/Seminar	Number of Officers
Disaster Management Mechanisms, a National and	1
Regional Perspective	1
Firearm Certification Course	2
Firearm Re-certification Course	1
Protocol Seminar 2023	1
School Resource Officer's Course	1
Terrorism/ Response to Active Shooting Incident	1
Total	7
In-house Training	
Administrative Meeting (Sgt's and above)	123
(thirteen (13) Sessions)	125
Family Island Commander's Meeting	15
General Staff Meeting	55
(Four (4) Sessions)	55
Total	193

Social Events

In an effort to create synergy and build camaraderie among all staff members, the Division hosted several social events over the year, several of which were at the home of Supt. E. Lewis, OIC.





Mr. Kenrid Neely Chief Superintendent of Police O/C Central Division

The daily operation of the Central Division is headed by Chief Superintendent Kendrid Neely, who is assisted by 1 Superintendent, 3 Assistant Superintendents, 4 Inspectors, 9 Sergeants, 10 Corporals, 24 Constables, and 2 Civilians.

Police Activity

For the period in review, the Division arrested 503 persons for various criminal offences. This figure represents a decrease of less than 1% over 2022, when 505 persons were arrested. As a result, 438 persons were charged and placed before the courts. The following table gives further details on persons arrested, and persons charged.

	Age Group and Gender				Total By Gender		Total
	N	Iales	Fem	ales	All Molos	All	Males &
	Adult	Juvenile	Adult	Juvenile	All Males	Females	Females
Arrest	359	42	97	5	401	102	503
Charge	323	39	71	5	362	76	438

During the period, the Division conducted 253 road checks. Additionally, 276 fixed penalty notices were issued to motorists for various traffic infractions.

Productivity Loss

For the period in review, the Division recorded a total of 1,141 certified sick days at a productivity loss of \$139,985.00.

Retirements, Resignations, Re-engagements and Dismissals

For the period in review, the following officers retired or resigned from the Royal Bahamas Police Force:

- Sgt. 1399 Clarke
- Sgt. 2501 Stewart
- Cpl. 1057 Hepburn

For the period in review, the following officers re-engaged for various time periods as outlined below.

- Sgt. 2433 Smith
- Sgt. 2501 Stewart
- Sgt. 1855 Oliver
- Cpl. 2275 Thompson
- Cpl. 3136 Barr
- PC. 1965 Rolle

Training

For the period in review, officers attached to the Division attended the following training courses and seminars as outlined in the following table.

Course/Seminar		Number of Officers Trained
Glock Pistol Training		8
Security and Intelligence Training		1
Women's Conference		4
Seminar at National Training Agency		1
	Total	14
In-house Training		
Statement Taking		4

Social Events

In an effort to create synergy and build camaraderie among all staff members, the Division hosted the following social events during the period.

- Bake sale
- Officer Appreciation Ceremony
- Christmas Social



Northwestern Division



The daily operation of the Northwestern Division is headed by Chief Superintendent Marcus Sands, who is assisted by 2 Superintendents, 4 Assistant Superintendents, 3 Inspectors, 5 Sergeants, 6 Corporals, 27 Constables and 1 Civilian.

Police Activity

For the period in review, the Division arrested 431 persons for various criminal offences. This figure represents an increase of 21% over 2022 when 356 persons were arrested. As a result, 194 persons were charged and placed before the courts. The table below gives further details on persons arrested, and persons charged.

Mr. Marcus Sands Chief Superintendent of Police O/C Northwestern Division

	Age Group and Gender				Total B	Total	
	Mal	Males Females All		Females		All	Males & Females
	Adult	Juvenile	Adult	Juvenile	Males	Females	remaies
Arrest	354	15	59	3	367	64	431
Charge	160	7	27	0	167	27	194

Traffic

During the period, the Division conducted 85 road checks. Additionally, 548 fixed penalty notices were issued to motorists for various traffic infractions.

Traffic Accidents	Speed Factor	W/O Due Care & Attention	Total Accidents	Total Notices of Intended Prosecution Served
No Injuries	23	137	160	320
Minor Injuries	41	-	41	82
Hit & Run	5	46	51	51
Total	69	183	252	453

Productivity Loss

For the period in review, the Division recorded a total of 1,712 certified sick days at a productivity loss of \$225,287.00.

Training

For the period in review, officers attached to the Division attended the following training courses and seminars as outlined in the following table.

Course/Seminar	Number of Officers Trained
Administration Presentation	10
Professional Standards and Dress Code Lecture	10
Central Intelligence Bureau Lecture	9
Shot Spotter Course	10
Driving Course	3
Women Affair Ministerial Meeting	2
Total	44



Paradise Island Division

The daily operation of the Paradise Island Division is headed by Superintendent Anton Miller, who is assisted by 1 Superintendent, 3 Assistant Superintendents, 2 Inspectors, 4 Sergeants, 5 Corporals, 8 Constables, and 6 Reservists.

Police Activity

For the period in review, the Division arrested 153 persons for various criminal offences. This figure represents a decrease of 15% over 2022 when 179 persons were arrested. As a result, 57 persons were charged and placed before the courts. The following table gives further details on persons arrested and charged.

	Age Group and Gender				Total By	Gender	Total
	Males		Females		All Males	All	Males &
	Adult	Juvenile	Adult	Juvenile		Females	Females
Arrest	121	6	24	2	127	26	153
Charge	52	=	4	1	52	5	57

During the period, the Division conducted 12 road checks. Additionally, 95 fixed penalty notices were issued to motorists for various traffic infractions.

Traffic Accidents	Speed Factor	W/O Due Care & Attention	Mechanical Failure	Total Accidents	Total Notices of Intended Prosecution Served
No Injuries	ı	59	-	59	118
Minor Injuries	1	14	3	18	36
Hit & Run	-	5	-	5	9
Total	1	78	3	82	163

Productivity Loss

For the period in review, the Division recorded a total of 1,712 certified sick days at a productivity loss of \$225,287.00.

Training

For the period in review, officers attached to the Division attended the following training courses and seminars as outlined in the following table.

Course/Seminar	Number of Officers Trained
Cyclist	1
Body Worn Camera/Spot Shooter	2
School Resource Officer Course	1
Total	4

Social Events

In an effort to create synergy and build camaraderie among all staff members, the Division hosted the following social events during the period.

• Welfare Committee Gift Presentations





Ms. Rochelle Deleveaux, MSc Chief Superintendent of Police O/C Tourism Police Division

Tourism Police Division

The daily operation of the Tourism Division is headed by Chief Superintendent Rochelle L. Deleveaux, who is assisted by 1 Superintendent, 1 Assistant Superintendent, 3 Inspectors, 2 Sergeants, 7 Corporals, and 69 Constables.

Police Activity

For the period in review, the Division arrested 1301 persons for various offences. This figure represents a decrease of 32% over 2022 when 794 persons were arrested. The following table gives further details on persons arrested.

	Arrests by Age Group and Gender					rrests By ider	Total
	Males		Fem	ales	All Males	All Females	Males & Females Arrested
	Adult	Juvenile	Adult Juvenile			Females	1111 0500 0
Arrest	1095	0	206	0	1095	206	1301

Traffic

During the period, the Division conducted 12 road checks. Additionally, 95 fixed penalty notices were issued to motorists for various traffic infractions.

Traffic Accidents	W/O Due Care & Attention	Total Accidents	Total Notices of Intended Prosecution Served
No Injuries	136	136	272
Minor Injuries	8	8	16
Fatalities	1	1	2
Total	145	145	298

Productivity Loss

For the period in review, the Division recorded a total of 1,077 certified sick days at a productivity loss of \$128,893.00.

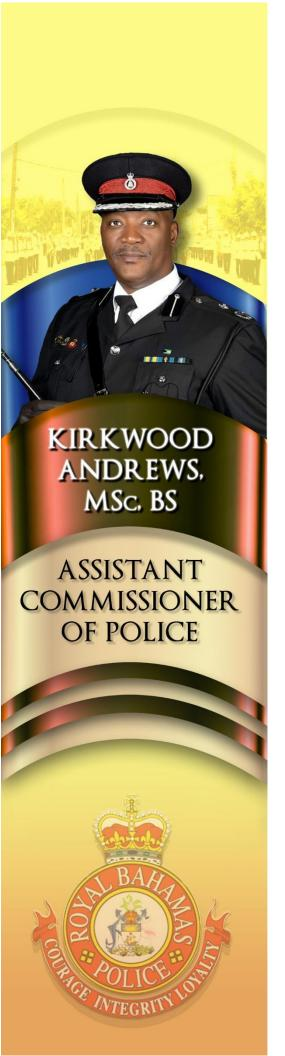
Training

For the period in review, officers attached to the Division attended the following training courses and seminars as outlined in the following table.

Course/Seminar	Number of Officers Trained
BAIC Pre-Retirees Transitional Workshop, Venue: BAIC	1
Commanders and Mid-Manager Training	1
Defensive Driving Course	4
Defensive Driving Course	2
Total	8
In-house Training	
Training: Station Duties and Procedures	1
Training: Domestic Violence	12
Training: Station Duties and Procedures	1
Venue: Tourism Police Station Training: Stop and Search	2
Station Duties and Procedures	1
Segway Training	5
Bicycle Patrol Training	5
Segway Training	5
Arrest and Detention Policy, Traffic Accident File Preparation and Issuance of Fixed Penalty Notices	20
Body Cam Training	20
Statement Taking & Report Writing Justifiable Force & Harm/Tortuous & Vicarious Liability	27
Total	99

In an effort to create synergy and build camaraderie among all staff members, the Division hosted the following social events during the period.

- Christmas Party
- Grill and Chill x2
- Social Committee Grill out
- No Cruise Lunch x3



REMIT OF SR. ASSISTANT COMMISSIONER

CORPORATE SERVICES

Business Inspection and Licensing Section



The daily operation of the Business Inspection and Licensing Section is headed by Chief Superintendent Elvin Missick, who is assisted by 1 Assistant Superintendent 1 Inspector, 1 Sergeant, 1 Corporal, 1 Constable and 2 Reservists.

Police Activity

For the period in review, this Section received a total of 3,822 request applications for approval. Of this number, 3,785 forms were approved. The table below gives further details about the number of requests.

Mr. Elvin Missick Chief Superintendent of Police O/C Business Inspection & Licensing Section

Type of Permits	Amount Received	Amount Approved	Amount Denied
Fun, Run Walk	105	105	0
Road Closure	44	43	1
March/ Parade	88	88	0
Cook/Souse Out	518	514	4
Funeral Motorcade/ Procession	50	50	0
Motorcade	15	15	0
Street Vendors	1,721	1,712	9
Fireworks Display/ Import	88	86	2
Occasional Liquor/Music	1,193	1,172	21
Total	3,822	3,785	37

- Number of special duty assignment:57
- Number of Hawking Reports:17
- Number of Business License Breaches:16
- Number of Walkabouts: 10

Business Visits for Compliance					
General Liquor Store	105				
Wholesale Liquor Store	239				
Restaurant and Bar	485				
Street Vendor	578				

Productivity Loss

For the period in review, the Division recorded 66 certified sick days at a productivity loss of \$7,899.00.

Social Events

In an effort to create synergy and build camaraderie among all staff members, the Division hosted the following social events during the period.

• Officer Appreciation Luncheon





The daily operation of the Division is headed by Assistant Superintendent Shenique Ford, who is assisted by 3 Sergeants, 1 Corporal, 2 Constables, 5 Reserve Officers, and 4 Civilians.

Canteen Activity

For the period in review, the Division catered more than 13,100 meals for diverse clientele, including police recruits and various events. The detailed activities of the canteen for 2023 are provided in the table below.

Ms. Shenique Ford Assistant Superintendent of Police O/C Canteen

MONTH	AMOUNT OF MEALS
January	3,000.00
February	4,500.00
March	1,500.00
April	1,200.00
May	650.00
June	800.00
July	2,500.00
August	600.00
September	500.00
October	
November	
December	850 (Junkanoo Boxing Day)
	850 (Junkanoo New Yrs
Total	16,950

Canteen/ Mini Mart

The Canteen is opened weekdays for

officers who wish to purchase meals. The Mini Mart is opened daily for officers to patronize for grocery items. For the period in review, the Mini Mart placed over 929 orders from various Establishments.

Police College Cafeteria

During the review period, the Police College Cafeteria prepared over 39,215 meals and refreshments for recruits that trained for the year 2023.

Productivity Loss

For the period in review, the Division recorded 357 certified sick days' loss in productivity due to sick reports cost the Organization \$41,850.00.

Retirements, Resignations, Re-engagements and Dismissals

For the period in review, the following officers retired or resigned from the Royal Bahamas Police Force:

- W/CPL Kimberly Major
- P/C 1966 Trent Rolle
- PC 2167 Audie Murphy
- LC 5010 Leavern Stubbs

For the period in review, the following officers re-engaged for various time periods as outlined below.

Sgt. 862 Dawson Smith

• Sgt. 2376 Marvin Stubbs

Training

For the period in review, officers attached to the Division attended the following training courses and seminars as outlined in the following table.

Course/Seminar	Number of Officers
Food Handlers Course	20
Superior In Customer Service	17
Total	37

Police Transport Garage Department



The daily operation of the Police Transport Garage is headed by Assistant Commissioner Warren Johnson, who is assisted by 1 Superintendent, 1 Assistant Superintendent, 5 Inspectors, 6 Sergeants, 5 Corporals, 8 Constables and 3 Civilians.

Police Activity

For the period in review, the Division completed repairs on a total of 1,231 vehicles, with 275 categorized as major or long-term jobs. Further details on completed assignments by each section are provided in the table below, along with 191 pending jobs awaiting parts.

Mr. Warren Johnson Assistant Commissioner of Police O/C Police Transport Garage

Section								
	Major	Minor	Service	Jobs pending				
Mechanical	134	420	278	75				
Auto Body	56	92	-	55				
Motorcycle	47	86	46	50				
Electrical	34	38	-	11				
Total	271	636	324	191				1,231
Stores					Dandund			
					Received	issued		
Parts	*	*	*	*	4090	1261		
Fluids					2979	2879		
Total					7069	4140		11,209
	Fuel					Cont		
				Rate	Received	issued	Cost	
Gas	*	*	*	*	281,923		\$1,550,576.50	
						219,767	\$1,208,718.40	
Total				\$5.50		,		

	Family Islands						
Vehicle shipping	24						
Vehicle received	11						
Items shipped	469						
Total	504						504

Police involved Traffic Accidents

Vehicles	Amount	Persons charged	Amount	Injuries	Amount	Status	Amount
Police car	86	Police	31	Injuries	40	Completed	30
Motorcycle	6	Civilian	23	No injuries	46	Pending	64
Segway	2	-	-	-	-	-	-
Total	94	-	-	-	-	-	-

Cost of Damages \$244,806.24 Payment received \$110,702.89 Outstanding balance \$133,903.35

Productivity Loss

The Division recorded a total of 35 certified sick days at a productivity loss of \$4,339.00.

Training

For the period in review, officers attached to the Division attended the following training courses and seminars as outlined in the following table.

Course/Seminar	Number of Officers Trained
Driving Certification Course III	1
Total	1

Maintenance Division

The daily operation of the Maintenance Department is headed by Superintendent Ricardo Rolle, 1 Assistant Superintendent, 5 Inspectors, 9 Sergeants, 13 Corporals, 6 Constables, 9 Reservists and 2 Civilians.

Police Activity

For the period in review, the Division carried out numerous assessments on police stations and sections. This led to the issuance and completion of 665 work orders. Additionally, the Division managed 2 major projects, with 2 either completed or nearing completion, 1 of which involves the Nassau Street Police Station.

Productivity Loss

For the period in review, the Division recorded a total of 882 certified sick days at a productivity loss of \$132,879.00.

Pre-Retirements, Resignations, Re-engagements and Dismissals

For the period in review, the following officers retired or resigned from the Royal Bahamas Police Force:

- Sgt. 2109 Brad Woodside
- Sgt. 1921 Carrington Dean
- Cpl. 189 Elvin Emmanuel

Social Events

In an effort to create synergy and build camaraderie among all staff members, the Division hosted the following social events during the period.

Grill out



Mr. Seldin Adderley, M.Mus. Chief Superintendent of Police Director of Police Band

Police Band Division

The daily operation of the Division is headed by Chief Superintendent Seldin Adderley, who is assisted by 1 Superintendent, 4 Assistant Superintendents, 3 Inspectors, 15 Sergeants, 8 Corporals and 26 Constables.

Police Activity

For the period in review, the Division recorded a total of 256 engagements.

Productivity Loss

The Division recorded a total of 946 certified sick days at a productivity loss of \$115,159.00.

Training

For the period in review, officers attached to the Division attended the following training courses and seminars as outlined in the following table.

Course/Seminar	Number of Officers Trained
SIB Training Course	1
Swat Training	1
JCET Course	1
Total	3

Social Events

In an effort to create synergy and build camaraderie among all staff members, the Division hosted the following social events during the period.

- Grill & Chill Games Day
- Police Band Basketball Tournament (Sir Kendal Isaacs Gymnasium)

Police Store

The Police Store is responsible for the purchasing, management and distribution of the Royal Bahamas Police Force assets. The daily operation of the Division is headed by Superintendent Kelson Newbold, who is assisted by 1 Inspector, 3 Sergeants, 2 Corporals, 1 Constable and 3 Reservists.

Police Stores Activity

For the period in review, the Police Store documented the following activities:

- Supplies were distributed to 119 stations/divisions/departments
- Uniform items were issued to 1,619 police officers
- 405 career and reserve officers returned uniform items to the police stores
- Items were supplied and shipped to 29 family islands
- 1 international supplier and 9 local suppliers were utilized
- 12 procurement requisition forms were requested
- 21 procurement requisition forms were received
- 2 purchase orders were outstanding
- 5 new purchase order requests were made
- 20 purchase orders were received
- 17 payment requests were processed
- 9 payments were outstanding

Financial Support Services Section

The daily operation of the Financial Support Services Section is headed by Superintendent Jason McPhee and assisted by 2 Assistant Superintendents, 2 Inspectors, 2 Sergeants, 3 Corporals, 2 Constables and 5 Civilians.

Financial Activity

For the period in review, this section successfully processed 108 batches for payment, printed 815 purchase orders, and executed 17 wire payments. Throughout the first half of 2023, only the Reserves Allowance, Air Travel, and Subsistence Allowance under the Payroll and Travel items lacked sufficient funding to cover payments, while other items remained within budgeted projections. The department accumulated \$2,524,131 in revenue from character references, traffic references, chassis checks, and fingerprinting. Additionally, weekly bank deposits were made to various accounts, including the Retired Officers Insurance Account, Police Gym Account, Police Band Account, Senior Officers Account, Private Engagement Fund, and Police Welfare Account.

Annual Budget 2023/2024 Personal Emoluments

Item	2022/2023 Budget	2023/2024 Budget
Salary – Permanent/Pensionable	\$96,613,171	\$94,444,806
Salary – Contract Workers	\$400,600	\$345,600
New Appointment	\$1,800,000	\$2,200,000
Salary Adjustments	\$200,000	0
Regular Weekly	\$323,210	\$726,975
Honoraria	\$30,000	\$30,000

Risk & Hazard	\$269,000	\$281,000
Technical Allowance	\$61,400	\$66,000
Special Allowance	\$125,500	\$127,000
Transport & Mileage Allowance	\$174,900	\$180,900
Responsibility Allowance	\$387,000	\$387,000
Acting Allowance	\$5,000	\$5,000
Hardship Allowance	\$208,300	\$208,300
General Allowance	\$7,123,000	\$7,183,000
Specialist Allowance	\$448,000	\$465,700
Reserves Allowance	\$6,806,840	\$6,950,000
Other Allowances	\$3,000	\$17,930
Total Personal Emoluments	\$114,978,921	\$113,619,211

Payroll Report:

ayron keport:											
Period	Allowances Cancelled	Allowances Paid	Coded	Confirmations	Excessive Sick Leave	Fines	Financial Clearance Requests				
January	5	30	2	-	11	1	17				
February	6	94	2	1	11	5	15				
March	6	92	3	-	9	2	15				
April	13	47	-	-	42	-	7				
May	9	64	1	5	19	6	6				
June	27	44	-	4	37	1	-				
July	8	206	-	-	5	1	-				
August	20	54	-	-	16	4	35				
September	14	112	1	-	4	2	3				
October	12	29	-	7	-	-	3				
November	6	64	1	1	1	6	5				
December	-	68	-	-	-	-	-				
Total	126	904	10	18	155	28	106				

Revenue Collection

Items	Items Character Reference		Firearms License	Chassis Checks	Traffic Reference
January	\$49,110.00	\$4,950.00	445,860.00	9,500.00	\$1,440.00
February	\$48,215.00	\$4,980.00	96,425.00	9,200.00	\$915.00
March	\$52,330.00	\$5,920.00	78,480.00	7,350.00	\$1,555.00
April	\$42,390.00	\$4,400.00	53,125.00	6,450.00	\$1,380.00
May	\$56,515.00	\$4,140.00	35,590.00	7,800.00	\$2,135.00
June	\$60,460.00	\$4,620.00	55,620.00	7,450.00	\$1,100.00
July	\$69,570.00	\$3,240.00	34,705.00	\$5,900.00	\$1,060.00
August	\$62,945.00	\$3,725.00	\$25,985.00	\$8,400.00	\$1,470.00
September	\$50,700.00	\$5,630.00	\$36,455.00	\$7,650.00	\$1,210.00
October	\$47,385.00	\$3,660.00	\$32,665.00	\$7,200.00	\$1,025.00
November	\$49,345.00	\$3,460.00	\$240,860.00	\$6,450.00	\$1,780.00
December	\$42,625.00	\$2,000.00	\$601,371.00	\$5,100.00	\$1,115.00
Total	\$631,590.00	\$50,765.00	\$1,737,141.00	\$88,450.00	\$16,185.00

GRAND TOTAL REVENUE \$2,524,131

Private Engagement

Amount Paid	Deposits	Paid to Officers	Paid to RBPF Proceeds	Paid to PSA	Paid for VAT	Invoices Created
January	\$71,513.31	\$102,037.96	\$15,873.10	\$10,582.06	\$12,862.01	84
February	\$112,629.11	\$261,723.53	\$33,700.85	\$43,254.32	\$32,065.58	2
March	\$290,767.50	\$142,286.35	\$18,642.27	\$12,428.18	\$17,838.38	118
April	\$131,968.94	344.957.33	\$49,789.33	\$46,545.78	\$40,867.00	55
May	\$106,713.72	\$222,744.40	\$32,232.16	\$21,488.10	\$24,063.23	36
June	\$86,517.58	\$206,225.32	\$25,005.21	\$15,502.83	\$19,009.68	42
July	\$117,788.73	\$56,214.01	\$3,312.66	\$5,065.35	\$2,856.91	70
August	\$130,444.82	\$236,342.42	\$24,783.33	\$16,522.22	\$19,525.22	55
September	\$102,254.54	\$238,488.04	\$28,995.36	\$19,330.24	\$24,170.52	65
October	\$123,357.22	\$184,810.68	\$27,734.25	\$18,489.49	\$23,103.52	15
November	\$118,321.88	\$61,196.26	\$8,675.52	\$13,349.24	\$7,565.56	111
December	\$86,269.66	\$73,647.53	\$5,396.17	\$7,741.21	\$4,143.76	54
Total	\$1,478,547.01	\$2,130,673.83	\$274,140.21	\$230,299.02	\$228,071.37	707

Productivity Loss

The Division recorded a total of 35 certified sick days at a productivity loss of \$4,339.00.

Training

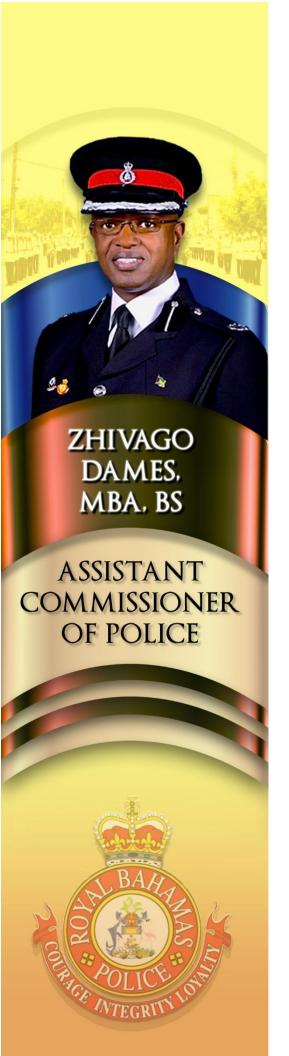
For the period in review, officers attached to the Division attended the following training courses and seminars as outlined in the following table.

Courses	Hosted By	Number of Officers
eProcurement	Breon Scott	10

Social Events

In an effort to create synergy and build camaraderie among all staff members, the Division hosted the following social events during the period.

- Easter Sip and Paint
- Christmas Dinner



REMIT OF ASSISTANT COMMISSIONER

INFORMATION & COMMUNICATIONS TECHNOLOGY

Communications Technology Branch



The daily operation of the Communications Technology Branch is headed by Superintendent Marlon Grant, who is assisted by 2 Superintendents, 3 Assistant Superintendents, 4 Corporals, 2 Constables, 1 Reservist and 1 Civilian.

Police Activity

For the period in review, the Division completed 1,780 request for services. The table below displays the summary of jobs completed.

Mr. Marlon Grant, BSc Superintendent of Police O/C Communications & Technology Branch

Vehicle Comms Equipment Installation Jobs	Vehicle Comms Equipment Repair Jobs	Radio Installs	Radio Programming	Radio Repairs Jobs	Transmitter Room Issues
177	72	27	271	104	51

Control Room Issues	Cell Phone Issues	Phone Repair jobs	Phone Installs	Audio, Jobs	Mobile Vans	Cable Installs	Cable Tv Repairs	Tv Installs
43	34	117	17	33	20	13	48	20

Body Cam & Docking Station Installation & Issue	Shot Spotter And CCTV Issues	Body Cam & Docking Station Installation & Issue	Generator Checks And servicing Jobs	Generator Install Jobs	Generator Repair Jobs	Lex Device Installations & Programming
11	49	52	139	15	6	8

Body Cam & Shot Spotter Training	Officerstrained In Body Cam &Shotspotter	Body Cam Docking	In House Training Of Officers	Outside Agency Training	Outside Agency Training	Radio& 911 Recording Requests	Access Card Programming	Data Cable & Phone Line Installation
17	302	74	6	1	0	2	20	3

Exhibition	Evidence.com Training	Working Events	Island Roll Call	Surveillance Camera	Working Operations
2	13	6	56	2	21

Information Technology Department



The daily operation of the Information Technology Department is headed by Chief Superintendent Karoldann Darville, who is assisted by 1 Assistant Superintendent, 3 Inspectors, 1 Sergeant, 3 Constables and 1 Civilian.

Police Activity

For the period in review, the Information Technology Department received 3,718 calls for service.

Ms. Karoldann Darville, MSc Chief Superintendent of Police Information Technology Department

	Printer	Hard Drive	Internal Component	Motherboard	Mouse	Keyboard	Monitor	Memory	Network	Booting Problem	Relocation	Upgraded Software	Total
Hardware Problems	155	11	2	6	26	24	19	16	24	67	9	12	371
	User Profile Reset	AS/400 Problems	Anti-Virus Issue	Lotus E-mail	MS Office	File Transfer	Unlocked Cases	CompStat Zoom Meeting	SI-3000	Database Problem	Software Application Problem	Tota	l
Software Problems	852	165	25	88	3	45	8	31	10	46	175	1,448	
	CPU	Complete System	Monitor	Printer	Ink Toner	Mouse	Keyboard	Network Switch	Surge Protector	Hard Drive	Speakers/ Webcam	External Hard Drive	Total
Equipment Issued	12	78	10	7	98	85	30	39	108	38	22	1	579

Productivity Loss

For the period in review, the Information Technology Department recorded 71 certified sick days at a productivity loss of \$8,938.00

Training

For the period in review officers attached to the Division attended the following training courses and seminars as outlined in following table.

Course/Seminar	Number of Officers		
Cloud Security User Group Conference Hosted by The Amoury Company (13 th March 2023)	2		
Firearm Re-certification Course Hosted by Police Armoury ISD (16 th March 2023)	2		

Synergy Bahamas – 8 th May – 2 nd Aug 2023 CompTIA IT Fundamentals	1
Protocol Seminar -15 th June 2023	2
Police Force Insurance – 16 th November, 2023	6
Doctors Hospital- Loyalty Advantage Membership Programme(LAMP)- 17 th November 2023	6
Fast Track Workshop	2
Protocol Workshop	14
In-house Training	
Lecture on the Force Order Leave Policy (B9)	8
Lecture on Productivity Report -19 th January, 2023	8
Inspection and Review Policy Lecture-9 th February 2023	9
CMS Training Supt. K. Darville, WPC 4537 Cartwright Reserve Officers-Four (4) 28th August 2023	6
Basic System Operators Training - 17th -19th April 2023	3
Nema –Restore Island Cays 2023- 2 nd -4 th May 2023	1
Total	70

Social Events

In an effort to create synergy and build camaraderie among all staff members, the Division hosted the following social events during the period.

- Chief Superintendent K. Darville expressed her gratitude to the Information Technology Department team by awarding certificates for their dedicated contributions to departmental operations, management, and administration, followed by a breakfast treat.
- Chief Superintendent K. Darville, alongside the Information Technology Department staff, organized a celebration for all employees who had birthdays in the first quarter of the year.
- The IT staff orchestrated a surprise baby shower for Cons. 4101 Scantlebury, who is eagerly awaiting the arrival of a new addition to the family.
- Chief Superintendent K. Darville and the Information Technology Department staff convened for a luncheon honoring the birthdays of team members from July to September, fostering camaraderie over a shared meal. Chief Superintendent K. Darville hosted a lavish five-star breakfast as a token of appreciation for the exemplary work carried out by the Information Technology Department.



Mr. Oswald Nixon, BSc Chief Superintendent of Police O/C Real-Time Crime Centre

Real-Time Crime Centre

The daily operation of the Real-Time Crime Center is headed by Chief Superintendent Oswald Nixon, who is assisted by 1 Superintendent, 3 Assistant Superintendents, 2 Inspectors, 14 Sergeants, 9 Corporals, 6 Constables, 1 Local Constable, and 3 Civilians.

Police Activity

For the period in review, the Real-Time Crime Center recorded the following activities:

CCTV Activity	Total
Number of Cameras on Charge	835
Number of Inactive Cameras (72 legacy: 170not streaming: 21 damage)	263
Number of Active Cameras	572
Number of Request for CCTV Footage	186
Number of Requests Fulfilled for CCTV Footage	186
Number of Unfulfilled Requests for CCTV Footage	0
Number of CCTV Footage that Aided in Police Investigations	85
Total	2127
Body-worn Cameras	Total
Number of Body-worn Cameras on Charge	896
Number of Body-worn Cameras Deployed	598
Number of Active Body-worn Cameras In Storage	258
Number of hours in Recordings for Body-worn Cameras	11,681
Number of Video Recordings Overall (Body & Dash Cams)	80,062
Number of Requests for footage to aid in police complaints	15
Number of Requests for camera audits to aid in police complaints	0
Number of Requests for footage to aid in police investigations	55
Number of Request Fulfilled	70
Number of Unfulfilled Requests	0
Total	92739

Dashboard Cameras	Total
Number of Dashboard Cameras on Charge	21
Number of Dashboard Cameras Deployed	21
Number of Operational Dashboard Cameras	19
Number of Inactive Dashboard Cameras	2
Total	63

Body-worn Cameras Deployment	Total
Operational Command	160
Traffic Division	48
Central Division	0
Cable Beach Police Station	20
Wulff Road Police Station	10
Real Time Crime Centre	4
Paradise Island Police Station	10
Western Police Station	10
Elizabeth Estates Police Station	10
Carmichael Road Police Station	10

Ceasefire/Operation Command (CID)	42
South Central Division	10
Southern Division	10
Fox Hill Division	10
School Police	15
Grand Bahama	150
Tourism	16
Operation Secure City	42
Total	577

RTCC Calls	Total
Number of Calls Received	493,077
Number of Emergency 911 Calls Answered	330,508
Average Answer Time for Emergency 911 Calls	00:09.3
Number of Administrative Calls Answered	125
Average Call Duration Time	01:17.5
Number of Request for Control Room Transcript	2

Shotspotter Technology	Total
Number of Single Shot Incidents	431/521
Number of Rounds Discharged for Single Shot Incidents	431/521
Number of Multiple Shot Incidents	775/808
Number of Rounds Discharged for Multiple Shots Incidents	4,393

Productivity Loss

The Division recorded a total of 1,470 certified sick days at a productivity loss of \$175,354.00.

Retirements, Resignations, Re-engagements and Dismissals

For the period in review, the following officers retired or resigned from the Royal Bahamas Police Force:

- O. Lightbourne, C. Newbold, C. Stubbs, S. Lord, S. Dames COVID Ambassadors.
- Sgt. 1790 Russell
- Cpl. 3270 Josey*
- Cpl. 1297 Rolle

For the period in review, the following officers re-engaged for various time periods as outlined below.

- Sgt. 2200 Bowe
- Cpl. 2064 Knowles
- Cpl. 2058 Ritchie
- Sgt. 2995 Coleby

Training

For the period in review, officers attached to the Division attended the following training courses and seminars as outlined in the following table.

Course/Seminar	Number of Officers
Symposium hosted by the Royal Bahamas Defense Force	2
World Police Summit in Dubai March 7 th - 9 th , 2023	1
Association Public Safety Communication (APCO)	1
Drones	3
Command Central Aware (CCA) international & local	5
Total	12
In-house Training	
Body Worn / Dash Camera & ShotSpotter Training	1
Briefcam Training	8
Fusus seminar	6
Total	15

Social Events

In effort to create synergy and build camaraderie among all staff members, there were a number of staff who suffered a number of deaths of family members and the RTCC administration showed representation and gave each a love gift. Additionally, each staff member was shown appreciation during the Christmas celebration with plaques, awards and gifts.





Mr. Ezra Maycock Chief Superintendent of Police O/C Northeastern Division

The daily operation of the Northeastern Division is headed by Chief Superintendent Ezra Maycock, who is assisted by 3 Superintendents, 1 Assistant Superintendent, 5 Inspectors, 8 Sergeants, 7 Corporals, 22 Constables and 2 Civilians.

Policy Activity

For the period in review, the Division arrested 504 persons for various criminal offences, reflecting no change over 2022 when 504 persons were arrested. As a result, 255 persons were charged and placed before the courts. The following table gives further details on persons arrested, persons charged and case dispositions.

		Age Group and Gender			Total By	Gender	
	N	Males		Females		All	Total
	Adult	Juvenile	Adult	Juvenile	All Males	Females	Males & Females
Arrest	341	66	85	12	407	97	504
Charge	164	44	42	5	208	47	255

Traffic Accidents, Road Checks and Fixed Penalty Notices

During the period, the Division investigated 914 traffic accidents. Additionally, 914 notices of intended persecution and 1,606 fixed penalty were served to motorists.

Traffic Accidents	Speed Factor	Alcohol/Drug Factor	Without Due Care & Attention	Mechanical Failure Factor	Total Accidents
No Injuries	0	0	612	0	612
Minor Injuries	0	0	203	0	203
Fatalities	0	0	1	0	1

Hit & Run	0	0	98	0	98
Total	0	0	914	0	914

Productivity Loss

For the period in review, the Northeastern Division recorded 1,043 certified sick days at a productivity loss of \$132,997.00

Training

For the period in review officers attached to the Division attended the following training courses and seminars as outlined in following table. The table also highlights in-house training conducted by the Division.

Course / Seminar	Number of Officers Trained
FUSUS	3
Total	3
In-House Training	
AFIS System	
Total	3

Social Events

In an effort to create synergy and build camaraderie among all staff members, the Division hosted the following social events during period:

• For the period in review, Ch. Supt. E. Maycock and the Administrative Team hosted a total of 11 socials at the Wulff Road Police Station. On duty and off duty Officers were in attendance.

Southeastern Division

The daily operation of the Southeastern Division is headed by Chief Superintendent Dwight Smith, who is assisted by 1 Superintendent, 2 Assistant Superintendents, 3 Inspectors, 7 Sergeants, 7 Corporals, 18 Constables, and 2 Civilians.

Police Activity

For the period in review, the Division arrested a total of 395 persons for various criminal offences. This represents a decrease of 27% over 2022 when 539 persons were arrested. As a result, 220 persons were charged and placed before the courts. The following table gives further details on persons arrested, persons charged and case dispositions.

		Age Group	and Gende	r	Total By	Gender		
	N	Tales	Fe	males		All	Total	
	Adult	Juvenile	Adult	Juvenile	All Males	Females	Males & Females	
Arrest	286	26	79	4	312	83	395	
Charge	164	6	50	0	170	50	220	

Traffic Accidents, Road Checks and Fixed Penalty Notices

During the period, the Division investigated 344 traffic accidents. Additionally, 645 notices of intended persecution were served to motorists for various traffic infractions.

Traffic Accidents	W/O Due Care & Attention	Mechanical Failure	Total Accidents	Total Notices of Intended Prosecution Served
No Injuries	230	0	230	460
Minor Injuries	68	0	68	136
Hit & Run	43	0	43	43
Police Unit	0	1	1	2
Serious Injuries	2	0	2	4
Total	343	1	344	645

Productivity Loss

For the period in review, the Southeastern Division recorded 1,350 certified sick days at a productivity loss of \$170,742.00

Retirements, Resignations, Re-engagements and Dismissals

For the period in review, the following officers re-engaged for various time periods with the Royal Bahamas Police Force:

- Sgt. 3102 Lightbourne
- Sgt. 3116 Rodgers
- Cpl. 2290 Chisholm

Training

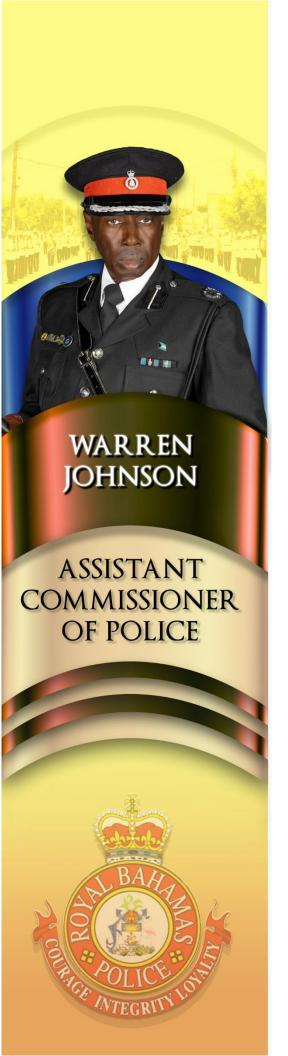
For the period in review officers attached to the Division attended the following training courses and seminars as outlined in following table.

Course/Seminar	Number of Officers Trained
School Resource Officer Training	1
Accident Investigations	3
Defensive Driving	1
Firearm Re-certification	2
Spot Shooter Training	7
Motorcycle Training Course	1
Total	15

Social Events

In an effort to create synergy and build camaraderie among all staff members, the Division hosted a number of welfare and social events during period.





REMIT OF ASSISTANT COMMISSIONER

CRIME MANAGEMENT

Criminal Investigation Department



The daily operation of the Criminal Investigation Department is headed by Chief Superintendent Michael Johnson, who is assisted by 5 Superintendents, 5 Assistant Superintendents, 9 Inspectors, 15 Sergeants, 17 Corporals, 17 Constables and 4 Civilians.

Police Activity

For the period in review, the Department arrested 1270 persons for various criminal offences. This figure represents a decrease of 11% from 2022, when 1430 persons were arrested. As a result, 478 persons were charged and placed before the courts. The following table gives further details on persons arrested and charged.

Mr. Michael Johnson Chief Superintendent of Police O/C Criminal Investigation Department

	A	d Gender	ender		Total By Gender		
	Males		Fei	nales	All Malas All		Males &
	Adult	Juvenile	Adult	Juvenile	All Males	Females	Females
Arrest	1117	35	113	5	1152	118	1270
Charge	427	12	37	2	439	39	478

Productivity Loss

For the period in review, the Division recorded 1,814 certified sick days at productivity loss \$219,308.00.

Retirements, Resignations, Re-engagements, Re-instatement and Dismissals

For the period in review, the following officers re-engaged with the Royal Bahamas Police Force:

- D/Sgt. 63 Frazer
- D/Sgt. 2980 Curry
- D/Sgt. 3134 Whyte
- D/Sgt. 3130 Thomas
- D/Sgt. 3105 Miller
- D/Sgt. 3468 Deveaux
- D/Cpl. 3540 Strachan

Training

For the period in review, officers attached to the Division attended the following training courses and seminars as outlined in the following table. The table also highlights in-house training conducted by the Division.

Course/Seminar	Number of Officers
International Women's Day Seminar	1
Straw (Bahamar)	3
Sexual Offences Sensitization (Sadie Curtis Primary School)	2
Cyclist	1
SIB Course	1

Defensive Driving Course		3
Violent Crimes Course		2
Homicide Course		1
Safe Protocol Symposium		4
Financial Investigation Course		2
Open Source Fraud Investigations		2
	Total	22
In-house Training		
Constable Development Course		29
UNICRI AI for Safer Children Training Global (Zoom)		7
	Total	36

Financial Crime Investigations Branch



The daily operation of the Financial Crime Investigations Branch is headed by Superintendent Mr. Anthony McCartney, who is assisted by 1 Superintendent, 2 Assistant Superintendents, 4 Inspectors, 5 Sergeants, 2 Corporals, 2 Constables, 2 Reservists and 2 Civilians.

Police Activity

For the year in review, there were 289 arrests for FCIB-Related offences. This figure represents a 47% increase over 2022 when 197 persons were arrested. As a result, 178 persons were charged and placed before the courts. The following table gives further details on persons arrested and charged.

Mr. Anthony McCartney Superintendent of Police O/C Financial Crime Investigations Branch

Age Group and Gender				Total Arrests	Total		
	M	lales	Fem	ales		All Females	Males &
	Adult	Juvenile	Adult	Juvenile	All Males		Females
Arrest	193	-	96	-	193	96	289
Charge	112	-	66	-	112	66	178

Money Seized on Detention Order

For the period in review, there were a total of 17 matters where detention orders were secured while officers conducted investigations. The total of these matters are: \$802,519.00

Funds & Assets Confiscated/ Forfeited

There were 6 declaration matters (Failing to Declare and False Declaration) during 2023 where funds were confiscated for Investigations. The total for the matters is: \$206,810.00

There were 2 proceeds of crime matters that were completed and the court ruled that the funds were to be forfeited to the crown totaling: \$1,361,414.00.

The following vehicles were also confiscated for the crown:

- 2016 Mercedes G-Class SUV
- 2015 GMC Sierra Pickup Truck
- 2012 Suzuki Swift

Productivity Loss

For the period in review, the Division recorded 263 certified sick days at productivity loss \$34,118.00.

Retirements, Resignations, Re-engagements, Re-instatement and Dismissals

For the period in review, the following officers retired from the RBPF.

- Chief Superintendent Matthew Edgecombe
- WD/Sgt. 1761 Stacey Knowles

For the period in review, the following officers resigned from the RBPF.

• D/Sgt 3317 Turnquest

Training

For the period in review, officers attached to the Division attended the following training courses and seminars as outlined in the following table. The table also highlights in-house training conducted by the Division.

Course/Seminar	Number of Officers
Cryptocurrency Investigations	4
Anti-money Laundering & CFT	2
Civil Recovery Practical Exercise	2
Virtual Proceeds of Crime Act 2018 Training	15
Chainalysis Cryptocurrency Tracing Training	6
Annual meeting for the ARIN CARIB Agency	1
Financial Investigations Training (5 Stones)	10
Financial Investigations in Public Corruption	2
Venezuela Criminality Conference	6
Financial Investigations Training (5 Stones)	19
Major Case Management Conference	1
World Bank Training	1
Caribbean Financial Action Task Force Plenary	2
Trade Based Money Laundering	1
Total	72
In-house Training	
Proceeds of Crime Procedures	15
Total	15

Social Events

In an effort to create synergy and build camaraderie among all staff members, the Division hosted the following social events during the period: Christmas Party.

Interpol

The daily operation of Interpol is headed by Superintendent Royann Collie, who is assisted by 2 Assistant Superintendents, 1 Corporal and 1 Constable.

Police Activity

For the period in review, the Branch processed several persons for various criminal offences. The table below gives further details of the activities the Branch attended to for 2023.

G 4 80 11	Arrested Persons proce	Arrested Persons processed by Group and Gender				
Country of Origin	Males	Females	Males & Females			
Jamaican	29	2	31			
Azerbaijan	1	0	1			
Haitian	14	0	14			
American	18	2	20			
Colombian	1	0	1			
Venezuelan	0	2	2			
Indian	1	0	1			
Brazilian	6	0	6			
Canadian	3	0	3			
Cuban	1	1	2			
Mexican	1	0	1			
German	1	0	1			
Trinidadian	0	1	1			
Chinese	3	0	3			
Total	79	8	87			

Database Query	No. of Queries
Bahamas Immigration Department Query	703
Royal Bahamas Defense Force Database Query	703
NCB Nassau Local Database Query	1,998
I-24/7 Database Query	1,998
Open Source Query	703
Police AS400 System Query	1,998
Total	8,103

Training

For the period in review, the following officers were engaged in the following training exercises and lectures

Course/Seminar	Number of Officers
91st INTERPOL's General Assembly- Superintendent of Police	1

Electronic Monitoring Unit



Mr. Evans Oralhomme Superintendent of Police O/C Electronic Monitoring Unit

The daily operation of the Electronic Monitoring Unit is headed by Superintendent Evans Oral Homme, who is assisted by 1 Assistant Superintendent, 1 Inspector, 2 Sergeants, 2 Corporals and 4 Constables.

Police Activity

For the period in review, the Division arrested 542 persons for various criminal offences. This represents a 107% increase over 2022, when 262 persons were arrested. As a result, 220 persons were charged and placed before the courts. The table below gives further details on persons arrested, and persons charged.

	Age Group and Gender				Total By Gender		Total
	Males Females All Males All		All	Males &			
	Adult	Juvenile	Adult	Juvenile		Females	Females
Arrest	529	8	5	0	537	5	542
Charge	212	4	4	0	216	4	220

Productivity Loss

For the period in review, the Division recorded a total of 76 certified sick days at a productivity loss of \$9,247.00.

Training

For the period in review, officers attached to the Division attended the following training courses and seminars as outlined in the following table.

Course/Seminar	Number of Officers Trained
Antecedent Research and Preparation	1
Inter –American Program for Strengthening GENLEA	2
Firearm Training	8
Total	11

Social Events

In an effort to create synergy and build camaraderie among all staff members, the Division hosted the following social events during the period.

- Farther's day breakfast
- Officer Appreciation ceremony





Firearms & Anti-Gang Task Force

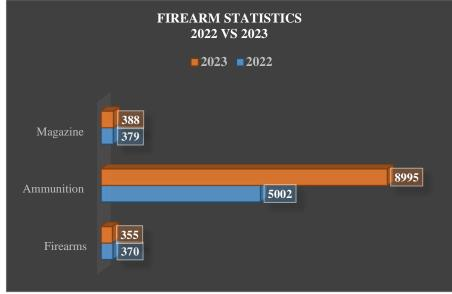


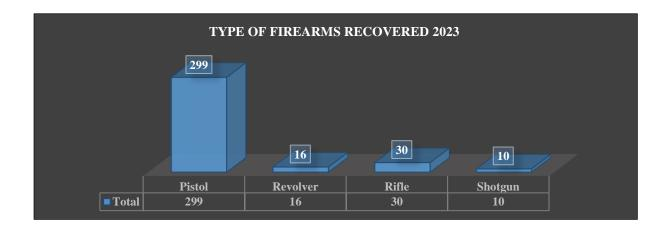
Mr. Anton Rahming Chief Superintendent of Police Director Firearms & Anti-Gang Task Force

The daily operation of the Firearms and Anti-Gang Task Force is headed by Chief Superintendent Anton Rahming, who is assisted by 1 Superintendent, 1 Assistant Superintendent, 7 Inspectors, 4 Sergeants, 3 Corporals and 6 Constables.

Police Activity

For the period in review, the unit seized 355 firearms and 8995 ammunition. This represents a 4% decrease and 80% increase respectively, over 2022, when 370 firearms and 5002 ammunition were seized. As a result, there were 474 persons arrested and 341 suspects charged. The graphs below give further details.





Persons Arrested	Adult Male	Juvenile Male	Adult Female	Juvenile Female	Total
Total	383	15	74	2	474

Training

For the period in review, officers attached to the Division attended the following training courses and seminars as outlined below:

- Crime Analysis
- Gang and its Involvement
- Scenes of Crime Preservation & Collection of Evidence
- Report Writing Skills & Techniques
- Shot Spotter Software
- Firearm Training
- Metro Security Solutions
- US Customs and Border Protection Mobile X-Ray Van Training
- International Controlled Deliveries
- BITMAP Training
- Electronic Monitoring
- Small Arms Trafficking
- Cyber Threat and Open Source Tools
- Integrated Forensic Science Training



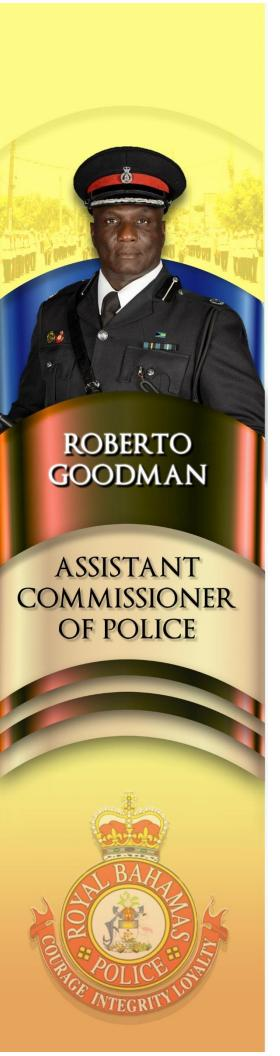




Social Events

In an effort to create synergy and build camaraderie among all staff members, the Division hosted an In-House Monthly Socials along with a number of fundraising activities.





Remit of assistant commissioner

DRUG ENFORCEMENT



The daily operation of the Cease Fire Unit is headed by Chief Superintendent Alexander Pierre who is assisted by 4 Superintendents, 3 Assistant Superintendents, 12 Inspectors, 6 Sergeants, 19 Corporals, 22 Constables and 17 Marines.

Police Activity

For the period in review, the Division arrested 1,187 persons for various criminal offences. As a result, 347 persons were charged and placed before the courts. The table below gives further details on persons arrested, charged and case dispositions.

Arrests by Age Group and Gender							Total Arrests By			Total Males	
Arrests by Age Group and Gender					Gender				emales		
		Males		Females	Females		All		Arrested		
Arrest		Adult	Adult Juvenile		Juvenile	Males	Females		AH	csicu	
HITCS		1075	10	101	1	1085	10)2	1	187	
Charge	307	1	39	0	308	3	39		347		
		Court Returns									
Completed Cases - Offence Type	Conviction & Sentenced	Discharge 230(2)b(i)/(ii)		Withdrawn by Complainant	Conviction Conditional Discharge			Acqu	iittal	Total	
Total	106	53 5		5	18	0		()	182	
Dangerous Drugs Seizures:											

	Dangerous Drugs Seizures:									
Ma	rijuana	1,095.04	4 lbs.							
Mariju	ana Plants	213	3							
Co	ocaine	11.40	oz.							
Ecsta	asy Pills	350 + 3	3 oz.							
TH	C Vape	120								
THC	Gummies	3								
Mus	shrooms	6 lbs. 7	oz.							
Viag	gra Pills	2,47	0							
			Seized	Funds						
		\$25,39	7.00							
			Firearm	Seizure	S					
# Fi	rearms	125	5							
# Am	munition	3,33	1							
Caliber	Shotgun Shells	.38	.223	7.62	.9mm	.40	5.56	.380	.10mm	.45
53		5	799	359	1,512	449	10	39	8	130
Recovered Magazines		140								
Recovere	ed Auto Sear	5								

Productivity Loss

For the period in review, the Division recorded a total of 3,676 certified sick days at a productivity loss of **\$461,306.00**.

Training

For the period in review, officers attached to the Division attended the following training courses and seminars as outlined in the table below. The table also highlights in-house training conducted by the Division.

Course/Seminar	Number of Officers Trained
Close Quarter Combat	25
Tactical Course	2
Firearms Training Course	96
VIP Training Course	2
Total	125
In-house Training	
ShotSpotter Training	32
CSI Training	30
Total	62

Social Events

In an effort to create synergy and build camaraderie among all staff members, Division hosted the following social events during the period.

- 1 Social Gathering at Westridge
- 1 Social Gathering at Marshall Road



the

Drug Enforcement Unit



The daily operation of the Drug Enforcement Unit is headed by Assistant Commissioner Roberto Goodman, who is assisted by 1 Chief Superintendent, 4 Superintendents 3 Assistant Superintendents, 7 Inspectors, 15 Sergeants, 11 Corporals, 2 Constables, and 2 Civilians.

Police Activity

For the period in review, the Unit arrested 225 persons for various criminal offences. This figure represents an 8% decrease over 2022 when 245 persons were arrested. As a result, 138 persons were charged and placed before the courts. The following table gives further details on persons arrested, and persons charged.

Mr. Roberto Goodman Assistant Commissioner of Police Director of the Drug Enforcement Unit

	A	ge Group and	l Gender	Total By	Total		
	Male	Males		nales	All Males	All	Males &
	Adult	Juvenile	Adult	Juvenile	All Males	Females	Females
Arrest	192	5	28	0	197	28	225
Charge	114	2	22	0	116	22	138

126

Productivity Loss

For the period in review, the Division recorded 415 certified sick days at a productivity loss of \$55,951.00.

Retirements, Resignations, Re-engagements and Dismissals

For the period in review, the following Officers retired from The Royal Bahamas Police Force:

- Cpl. 1481 Alfred Taylor
- Sgt. 2009 Harry Newton
- Sgt. 1863 Seabury Ferguson
- Sgt. 1902 Glenville Thompson
- Sgt. 1926 Hagard Pennerman

For the period in review, the following Officer resigned from The Royal Bahamas Police Force:

• Cpl. 3559 D'Shanti Rolle

Training

For the period in review, officers attached to the Division attended the following training courses and seminars as outlined in the following table.

Course/Seminar	Number of Officers Trained
Regional Civil Asset Recovery Course Online	2
Control of Illicit Drug Trafficking	1
Drug Presentation Course	1
Homeland Security Investigation International Control Delivery	2
Hoist Training	9
CICAD Research, Monitoring and Drug Information Networks Online	1
RSS Illicit Trafficking Course Online	1
Divisional Officers Leadership and Management Course	1
Rescue Swimmer & Dunker Training	14
Divisional Officers Leadership and Management Course	1
Cyber Threat and Open-Source Tools	1
Northern Caribbean Security Summit	2
Global Maritime Crime Program	1
Total	37

Social Events

In an effort to create synergy and build camaraderie among all staff members, the Division hosted the following social events during the period.

- Christmas Party
- Mother's Day Luncheon
- Father's Day Prayer Breakfast
- Retirement Party
- Potluck/Gift Exchange





Marine Division



Mr. Darren Robinson Superintendent of Police O/C Marine Division

The daily operation of the Marine Division is headed by Superintendent Darren Robinson, 1 Assistant Superintendent, 2 Inspectors, 4 Sergeants, 1 Corporal and 8 Constables.

Police Activity

For the period in review, the Division arrested **5** persons for various criminal offences. This figure represents a decrease of 17% over 2022, when 6 persons were arrested. As a result, 2 persons were charged and placed before the courts. The following table gives further details on persons arrested and charged.

		Age Group	and Gender		Total Arre Gende	Total	
	Mal	es	Fen	nales			Males
	Adult	Juvenile	Adult	Juvenile	All Males	All Females	& Females
Arrest	5	0	0	0	5	0	5
Charge	2	0	0	0	2	0	2

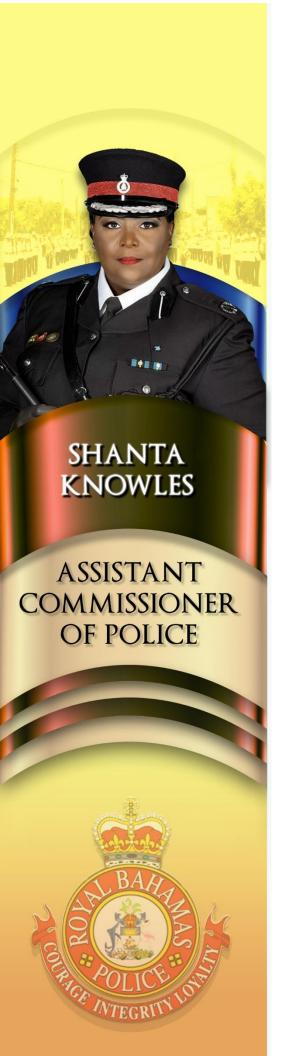
Productivity Loss

For the period in review, the Marine Division recorded 150 certified sick days at a productivity loss of \$18,826.00

Training

For the period in review officers attached to the Division attended the following training courses and seminars as outlined in following table.

Course/Seminar	Number of Officers Trained						
Disaster Preparedness and Management for the Caribbean Region	1						
Leadership skills	1						
Firearm Recertification	1						
Table top Security Exercise hosted by Celebrity Cruise	2						
In-house Training							
Small Boat Handling	6						
Total	11						



Remit of assistant commissioner

GRAND BAHAMA & NORTHERN BAHAMAS

Abaco Division



The daily operation of the Abaco Division is headed by Chief Superintendent Wil Hart, who is assisted by 3 Superintendents, 3 Assistant Superintendents, 5 Inspectors, 16 Sergeants, 7 Corporals and 22 Constables.

Police Activity

For the period in review, the Division arrested 481 persons for various criminal offences, indicating a 3% decrease over 2022, when 497 persons were arrested. As a result, 322 persons were charged and placed before the courts. The table below gives further details on persons arrested, and persons charged.

Mr. Wil Hart Chief Superintendent of Police O/C Abaco Division

		Age Group	and Gende	r	Total By	Gender		
	N	Iales	Fe	males		All	Total	
	Adult	Juvenile	Adult	Juvenile	All Males	Females	Males & Females	
Arrest	391	34	49	7	425	56	481	
Charge	256	24	35	7	280	42	322	

Traffic Accidents, Road Checks and Fixed Penalty Notices

During the period, the Division investigated 162 traffic accidents. Additionally, 260 notices of intended prosecution were served to motorists.

Traffic Accidents	Speed Factor	Alcohol or Drug Factor	W/O Due Care & Attention	Mechanical Failure	Total Accidents	Total Notices of Intended Prosecution Served
No Injuries	6	0	73	1	73	136
Minor Injuries	17	1	54	0	54	92
Serious Injuries	10	0	10	0	10	13
Fatalities	5	0	8	0	8	3
Hit & Run	3	0	17	0	17	16
Total	41	1	162	1	162	260

Productivity Loss

For the period in review, the Abaco Division recorded 1,510 certified sick days at a productivity loss of \$178,825.00

Training

For the period in review officers attached to the Division attended the following training courses and seminars as outlined in following table.

Course/Seminar	Number of Officers
FEMA Basic Lifesaving CPR and Wildlife Bushfire Course	1
Traffic Seminars	26
In House Seminar – File Preparation	16
ILEA – Small Arms Trafficking	1
International Course – Violent Crime & Narcotics	1
Victims Assistance Seminar (online)	1
Introduction to Anti-Gang Operations (online)	2
Introduction to Intelligence Gathering (online)	1
Corporal Development	1
NASRO Basic School Resource Training Course	2
ATF Weapons Trafficking Seminar	33
Policy making on Firearms Trafficking and Gang model law	1
Basic Investigation on Housebreaking	4
Basic Investigation on Causing Harm	2
Total	92

Abaco Prosecutions Department



The daily operation of the Abaco Prosecutions Division is headed by Chief Superintendent Wil Hart, who is assisted by 1 Superintendent, 1 Assistant Superintendent, 1 Inspector, 1 Sergeant and 1 Constable.

Police Activity

During the period in review, the Department handled a total of 1249 cases, inclusive of those brought before Assistant Chief Magistrate Ancella Evans at Marsh Harbor Magistrates Court No. 1. Among these, there were 276 new criminal files and 379 new traffic files slated for arraignment. Out of the 276 new criminal files, 135 were adjourned pending trial, 125 resulted in convictions, and 16 matters were withdrawn.

Mr. Wil Hart Chief Superintendent of Police O/C Abaco Division

Cases for Prosecution Offence Type	Nev Cas		VBI Serv./A dj	Adj For Trials	Final Adj Pros.	Adj decision PF Case	Adj Paymen Mention		BWI		Convicted lj./ mention
	65	5	14	268	5	24	144	1054	157		434
						Court C	ase Dispos	ition			
Completed Cas Offence Type			onviction- Fine / Sentence		narge (b) i/ii	With-draw by Complaina	Cor	nviction ditional Absolute scharge	Communi Service/ Counselin	, "	Acquittal
Total			Approx. 35 yrs/ \$79,824	1	9	20			Approx. 3 yrs/ 900 hrs		8

Productivity Loss

For the period in review, the Abaco Division recorded 58 certified sick days at a productivity loss of \$7,366.00

Bimini, Cat Cay & Ocean Cay Division



The daily operation of The Bimini, Cat Cay & Ocean Cay Division is headed by Chief Superintendent Brian Rolle, who is assisted by 1 Superintendent, 1 Inspector, 7 Sergeants, 1 Corporal, 10 Constables and 4 Reserves.

Police Activity

For the period in review, the Division arrested 181 persons for various criminal offences. This figure represents a decrease of 17% over 2021, when 219 persons were arrested. As a result, 90 persons were charged and placed before the courts. The following table gives further details on persons arrested, persons charged, and case dispositions.

Mr. Brian Rolle Chief Superintendent of Police O/C Bimini Division

		Age Group	and Gende	r	Total By	Gender		
	N	Iales	Females			All	Total	
	Adult	Juvenile	Adult	Juvenile	All Males	Females	Males & Females	
Arrest	161	1	19	0	162	19	181	
Charge	85	0	5	0	85	5	90	

Traffic Accidents, Road Checks and Fixed Penalty Notices

During the period, the Division investigated 40 traffic accidents. Additionally, 60 notices of intended prosecution were served to motorists.

Traffic Accidents	Speed Factor	Alcohol or Drug Factor	W/O Due Care & Attention	Mechanical Failure	Total Accidents	Total Notices of Intended Prosecution Served
No Injuries	0	0	18	0	18	33
Minor Injuries	1	0	9	1	11	14
Serious Injuries	0	0	3	0	3	5
Hit & Run	2	0	6	0	8	8
Total	3	0	36	1	40	60

Productivity Loss

For the period in review, the Division recorded 58 certified sick days at a productivity loss of \$8,083.00

Training

For the period in review officers attached to the Division attended the following training courses and seminars as outlined in following table.

Course/Seminar	Number of Officers Trained
ATF Training	21
Firearms Training	1
Total	22
In-house Training	
Sergeant's Meeting	6
Corporal/ Constables Meeting	11
Lecture	16
Arrest & Detention, Crime Scene Investigation, GPD	14
Bahamas IUUF/ Remote Surveillance Operation	3
Total	50

Business Licensing Division (GB)

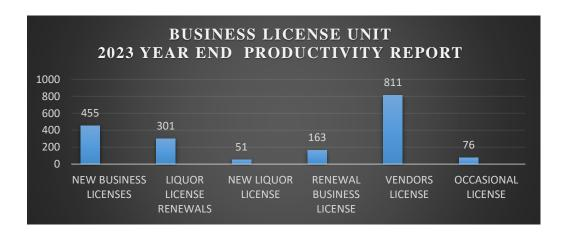


Mr. Leslie Phillips Sergeant of Police #1285 O/C Business Licensing Division, GB

The daily operation of the Licensing Division is headed by Sergeant 1285 Leslie Phillips, who is assisted by 1 Corporal.

Police Activity

For the period in review, 1,857 business premises were inspected by officers of the Licensing Unit. This Figure represents a 151% increase over 2022, with 740.



Communications Department (GB)

The daily operation of the Communications Department is headed by Assistant Superintendent Bryant Outten, who is assisted by 1 Sergeant, and 1 Corporal.

Police Activity

For the period in review, the Communications' Department received 3,469 calls for service. This represents a 307% increase over 2022, with 852. The following table gives further details.

Hardware Problems

Hardware Problems	Radios base set	Radios console	Hand held radio	911	Lighting system issues	Siren issues	Shot Spotter	Body Cams	Generator checks	Generator issues	Total
Lighting					47			-	-	=	47
Radios	34	211	155					-	-	-	400
911 system				253				-	-	-	253
Generator								-	67	30	97
Siren						12		-	-	-	12
Body Cams								2,294	-	-	2,294
Shot Spotter							65	-	-	-	65
Vehicle Inspection	301	-	-	-	-	-	-	-	-	-	301
Total											3,469

Software Problems

Software Problems	Radio Console Issues	911 System Issues	911 Profile Reset	Shot Spotter Issues	Body Cam Issues	Total
Radios	211					211
911 system		253				253
Shot Spotter				65		65
Body Cams					2,294	2,294
Total						2,823

Equipment Issued

Equipment Issued	Radios	Radio Batteries	Radio Antenna	Body Cams
Motorola	5	5	5	4
Total				19

Training

For the period in review officers attached to the Division attended the following training courses and seminars as outlined in following table.

Course/Seminar	Number of Officers Trained
APX Technical Subscriber Academy	2
Total	
In-house Training	
Generator Training	17
Body Cam Training	10
911 System Training	18
Vehicle Emergency Lights Installation.	14
Total	59

Complaints & Corruption Branch (GB)



The daily operation of the Complaints & Corruption Branch is headed by Superintendent Terecita Pinder, who is assisted by 1 Assistant Superintendent, 1 Inspector, 1 Sergeant, and 1 Reserve Inspector.

Police Activity

For the period in review, the Branch dealt with 80 matters reported to the public. Further, the Branch dealt with 57 internal matters.

Mrs. Terecita Pinder Superintendent of Police Director of Complaints & Corruption Branch (GB)

		Civilian Reported Matters Status										
Civilian Complaints (CCB) Investigations Offence Type	Under Investigation/ Subjudice	Withdrawn by Complainant/ Tribunal/ N.F.A./ Warning/ Civil Action Advised	Unfounded/ Unsubstantiated/ Insufficient Evidence	Conditional Discharge/ Absolute Discharge 230(2)b(i)/(ii)/ Acquittal/ Warning	Referred other CID/ out to Magistrate Court	Virtual Complainant Charged / Subjudice	File sent to DCP for Decision/ Recommended for Compensation/ Compensated	Conviction/ Warning	Total			
Total	41	6	15	-	3	7	8	-	41			

		Internal Matters Police Versus Police Reported Matters Status								
	Police Versus Police	Under Investigation	Warning	Withdrawn by Complainant	Investigation completed	Community Service/ Counseling	Out to Tribunal	Total		
Г	Total	32	9	1	2	-	13	32		

			Disciplinary Matter Status					
Disciplinary Matters	Under Investigation	Discharge 230(2)b(i)/(ii)		Withdrawn by Complainant	Conviction Conditional Discharge	Community Service/ Counseling	Out to DCOP/ Tribunal	Total
Total	36	14		-	1	-	14	36
Reported Matters	2023	2022	% Change					
Total	42	18	133	7				

Productivity Loss

For the period in review, the Division recorded 96 certified sick days at a productivity loss of \$14,034.00



Mr. Stephen Deveaux Assistant Superintendent of Police Central Intelligence Bureau (GB)

Central Intelligence Bureau (GB)

The daily operation of the Central Intelligence Bureau is headed by Assistant Superintendent Stephen Deveaux, who is assisted by 2 Inspectors and 1 Sergeant.

Police Activity

For the period in review, the Division arrested 154 persons for various criminal offences. As a result, 72 persons were charged and placed before the courts.

		Age Group	and Gende	r	Total By	Gender		
	N	Males		Females		All	Total	
	Adult	Juvenile	Adult	Juvenile	All Males	Females	Males & Females	
Arrest	140	0	14	0	140	14	154	
Charge	59	0	13	0	0	0	72	

Productivity Loss

For the period in review, the Central Intelligence Bureau recorded 5 certified sick days at a productivity loss of \$898.00

Training

For the period in review officers attached to the Division attended the following training courses and seminars as outlined in following table.

Course/Seminar	Number of Officers Trained
West Grand Bahama and Bimini Bye Election Law Enforcement	3
Responsibilities	3
Human Trafficking Seminar	3
Criminal Operations Planning Seminar CBSI Connect	3
Seminar on Gangs in the Caribbean	4
U.W.I	4
Intelligence Awareness for Law Enforcement CBSI Connect	4
Sergeant Management Seminar	
Total	17
In-house Training	
CIB Registry Operations	1
Total	1

Criminal Investigation Department, (GB)



The daily operation of the Criminal Investigations Department is headed by Chief Superintendent Darrell Weir, who is assisted by 1 Superintendent, 1 Assistant Superintendent, 5 Inspectors, 6 Sergeants, 4 Corporals, 6 Constables, 11 Reservists, and 1 Civilian.

Police Activity

For the period in review, there were 369 persons arrested for various criminal offenses. This figure represents a decrease of 5% over 2022 when 389 persons were arrested. As a result, 192 persons were charged and placed before the court. The following table gives further details on persons arrested and charged.

Mr. Darrell Weir Chief Superintendent of Police O/C Criminal Investigation Department, GB

		Age Group	and Gende	r	Total By	Gender	
	N	Males	Females			All	Total
	Adult	Juvenile	Adult	Juvenile	All Males	Females	Males & Females
Arrest	293	22	54	0	315	54	369
Charge	150	6	36	0	156	36	192

Productivity Loss

For the period in review, the Criminal Intelligence Department recorded 128 certified sick days at a productivity loss of \$15,941.00

Social Events

In an effort to create synergy and build camaraderie among all staff members, throughout the period in review, CID held a number of social events. At the conclusion of the year, the Department held its annual Christmas Party where DC 4269 Stubbs Jr. was presented with the Officer of the Year Award for his excellent performance and investigations during 2023.



Drug Enforcement Unit (SB)



Mr. Michael Thurston Chief Superintendent of Police O/C Drug Enforcement Unit, GB The daily operation of the Division is headed by Superintendent Michael Thurston, who is assisted by 1 Superintendent, 3 Inspectors, 2 Sergeants, 2 Corporals, and 6 Constables.

Police Activity

For the period in review, the Division arrested 213 persons for various criminal offences. This figure represents a decrease of 29% over 2022 when 302 persons were arrested. As a result, 143 persons were charged and placed before the court. The table below gives further details on persons arrested, and persons charged.

	Age Group and Gender				Total By	Gender	
	N	Males	Females			All	Total
	Adult	Juvenile	Adult	Juvenile	All Males	Females	Males & Females
Arrest	193	3	17	0	196	17	213
Charge	130	2	11	0	132	11	143

Productivity Loss

For the period in review, the Drug Enforcement Unit recorded 71 certified sick days at a productivity loss of \$8,954.00

Training

For the period in review officers attached to the Division attended the following training courses and seminars as outlined in following table.

Course/Seminar	Number of Officers
Sergeants Management Seminar	1
Corporal's Course	1
Sergeants Drafting of Charges Seminar	3
Mid Manager's AS400 Training	2
Media Handling Seminar	2
Pre-IDEC Conference	2
Total	11

Social Events

In an effort to create synergy and build camaraderie among all staff members, the Division hosted 6 social events during the period.

Financial Services & Police Canteen (GB)



The Financial Service Office, Grand Bahama is headed by Chief Superintendent Annmarie Neely, who is assisted by 1 Inspector, 1 Sergeant, 2 Corporals and 2 Police Reserves.

This Office also has the responsibilities for the Police Canteen. This department is headed by Superintendent Annmarie Neely, who is assisted by 2 Sergeants, 2 Corporals, 1 Constable and 3 Police Reserves.

Revenue

For the period in review, there was a total revenue collection of \$251,211.00. The table below gives further details on the breakdown:

Ms. Annmarie Neely Chief Superintendent of Police O/C Financial Services & Canteen, GB

	Certificates Issued							
Months	Character	Foreign	Fingerprint	Firearm	Traffic			
January	\$6,070.00	\$1,840.00	\$580.00	\$38,475.00	\$235.00			
February	\$5,403.00	\$6,560.00	\$440.00	\$6,795.00	\$270.00			
March	\$7,860.00	\$2,665.00	\$840.00	\$5,050.00	\$240.00			
April	\$5,005.00	\$1,750.00	\$600.00	\$1,100.00	\$130.00			
May	\$6,808.00	\$1,920.00	\$1,160.00	\$600.00	\$250.00			
June	\$8,400.00	\$1,370.00	\$580.00	\$200.00	\$275.00			
July	\$8,245.00	\$1,840.00	\$180.00	\$200.00	\$165.00			
August	\$7,650.00	\$2,100.00	\$180.00	\$4,600.00	\$220.00			
September	\$4,965.00	\$2,405.00	\$680.00	\$1,215.00	\$180.00			
October	\$6,485.00	\$2,145.00	\$200.00	\$800.00	\$215.00			
November	\$5,795.00	\$1,980.00	\$520.00	\$1,7425.00	\$100.00			
December	\$6,050.00	\$1,110.00	\$200.00	\$59,745.00	\$145.00			
\$251,211.00	\$78,736.00	\$27,685.00	\$6,160.00	\$136,205.00	\$2,425.00			

2023 Expenditure

For the period in review, there was an expenditure of \$1,866,029.15. The table below gives a breakdown:

Item No.	Description	Expenses	Item No.	Description	Expenses
2112131	Reserves Subsidy	\$1,178,045.25	2241299	Other Supplies & Materials	\$3,780.45
2211101	Air Transp. Domestic	\$102,739.71	2251101	Printing & Duplication Service	MOGB
2211110	Subsistence Domestic	\$59,046.63	2251107	Workshops/Conference Seminars/Meeting/Exh.	\$452.70
2221101	Living Accommodation	\$194,472.88	2251109	Licensing & Inspection of Vehicles	MOF
2221102	Office Rent	\$12,995.95	2251128	Fees & Other Charges	\$26,884.34
2241101	Gasoline	MOF	2251135	Transport of Bodies	\$5,835.00
2241104	Oil & Lubricants	\$10,636.76	2251201	Local Transportation of Goods	\$13,179.66
2241106	Diesel	MOF	2251302	Building Maintenance	\$67,122.04

2241201	Office Supplies & Stationery	\$1,441.00 2251306		Office Equipment Maintenance	\$1,530.65						
2241203	Drugs & Vaccines	\$1,927.55	2251307	Machinery/Generator Maintenance	\$10,298.64						
2241204	Surgical & Medical Supplies	\$1,255.15 Communication Equipment Maint.		\$1,885.89							
2241205	Food, Ice & Drinking Water	\$7,846.81		\$833.87							
2241206	Publications	\$326.22	2251325	Maintenance of Fire Protection/Prevention	\$2,126.02						
2241211	Cleaning & Toilet Supplies	MOGB	2251330	Instrument/Apparatus Maintenance	\$1,586.28						
2241212	Computer Soft. Suppl.& Materials	\$10,880.71	2251337	Operation of Facilities or Other	\$3,148.79						
2241213	Clothes & Clothing Supplies	\$33,480.45	2251339	Janitorial Service Contracts	\$13,694.69						
2241214	Food for Animals	\$112.82 2261201		Transportation Equipment Upkeep	\$90,887.08						
			2261203	Sea Vessels – Minor Repairs	\$7,575.16						
		Grand Tota	1 \$1,865,949.	.15	Grand Total \$1,865,949.15						

*As of July 2022 the **Ministry of Finance** has taken over the following line items: Gasoline, Diesel, Food for Prisoners, Food for Dogs, and Licensing and Inspection of Vehicles. Also, the **Ministry for Grand Bahama** has taken over Drinking Water, Office Supplies, Cleaning Supplies, and Printing & Duplication.

Police Canteen					
Credits/Deductions	\$106,469.46				
Sales	\$15,089.72				
TOTAL INCOME	\$121,559.18				
Operation Purchases	\$10,298.77				
Vendor Invoices	\$123,997.65				
TOTAL EXPENSES	\$134,296.42				

Productivity Loss

For the period in review, there was a total of 504 certified recorded sick days at a productivity loss of \$58,643.00.



The daily operation of Fire Services is headed by Superintendent Elie Ariscar, who is assisted by 1 Inspector, 4 Sergeants, 3 Corporals and 7 Constables.

Police Activity

For the period in review, the Fire Services, Grand Bahama Division arrested 9 persons for various criminal/fire offences. This figure represents a decrease of 47% over 2022 when 17 persons were arrested. As a result, 6 persons were charged and placed before the courts. The following table gives further details on persons arrested and charged.

	Age Group and Gender				Total By	Gender	
	N	Iales	Females			All	Total
	Adult	Juvenile	Adult	Juvenile	All Males	Females	Males & Females
Arrest	8	0	1	0	8	1	9
Charge	5	0	1	0	5	1	6

Fire Emergency Incidents

Type Of Fire-Related Emergency Incident	Number Of Occurrences
Building Fire	42
Vehicle Fire	48
Boat Fire	2
Bomb Threat	2
Special Service	22
Alarm Activation	5
Electrical	8
Bush Fire	87
Rubbish Fire	50
False Alarm (Good Intent)	32
Miscellaneous	3
Total Emergency Incidents Responded	301
Estimated Fire Loss	\$1,132,250.00

Type Of Fire Prevention Occurrences	Total Number Of Occurrences
Licensing Inspection	58
Goodwill Inspection	32
Public Education (Fire Safety) Lecture	56
Public Safety Lecture	3
Public Firefighting Training	17
Public Fire Extinguisher Training	3
Evacuation Drill Training	18
Tabletop Drill Exercise	3
Bomb Threat (Evacuation Drill)	1
Community Initiative	6
School Visits (School Point Duties)	2
Fireworks Display	1
Total Events	200
Total Persons Lectured And Trained	10,874

Productivity Loss

For the period in review, the Division recorded 112 certified sick days at a productivity loss of \$13,741.00.

Retirements, Resignations, Re-engagements and Dismissals

For the period in review, the following officers retired or resigned from the Royal Bahamas Police Force:

- Sgt. 1834 Keith Bullard
- PC 4115 Johnathon Clarke
- PC 4132 Carlos Smith
- PC 4129 Chris Russell

For the period in review, the following officers re-engaged for various time periods with the Royal Bahamas Police Force:

- Sgt. 3165 Narron Rolle
- Sgt. 3160 Carson Deleveaux
- Sgt. 3153 Brad Adamson
- Cpl. 3143 Jamal Johnson

Training

For the period in review, officers attached to the Division attended the following training courses and seminars as outlined in the following table. The table also highlights in-house training conducted by the Division.

Course/Seminar	Number Of Officers Trained
Mental Health Awareness Wellness Seminar	1
Disaster Preparedness Management Seminar	3
Crime Scene Investigator First Responder	3
Data Stream Diagnostic Seminar	1
Finger Print And Palm Print Recording Seminar	10
Crime Management System Seminar	1
Corporal Development Course	1
Sergeant Management Seminar	1
Total	21
In-House Training	
Holmatro (Jaws Of Life) Training Lecture	12
Building Inspection Lecture And Guideline	15
Mental Health Wellness Lecture	9
The Constitution	3
Water Streams	6
Protecting Evidence For Determination	3
S.C.B.A Search And Rescue	6
Hose Roll Technique	13
Victim Removal	15
Force Policy On Leave Days	10
Rope & Webbing	6
Structural Search And Rescue	6
Water Relay	10
Crime Management System Course	6
Forcible Entry Tools	15
Vehicle Stabilization Cribbing And Wedges	6

Extrication And Stabilization	4			
Total	145			

Social Events

In an effort to create synergy and build camaraderie among all staff members, the Division hosted the following social event during the period. On the Fire Department grounds, officers gathered to socialize and fellowship after an active first half of the year. Senior officers from the various divisions supported the event, and all in attendance had a good time.

Information Technology Department (GB)



The daily operation of the Information Technology Department is headed by Assistant Superintendent Kevin Roberts, who is assisted by 1 Sergeant, and 3 Constables.

Police Activity

For the period in review, the Information Technology Department received 3,426 calls for service, compared to 1,990 service calls in 2022. The tables below give further details of the activities for 2023.

Mr. Kevin Roberts
Assistant Superintendent of Police
O/C Information Technology Department, GB

Software Problems

Software Problems	Booting Problems	Lotus Problem	Database Problems	AS/400 Problems	-		Cognos Problems	Anti- Virus	Total
718	144	250	73	245	121	61	31	62	1,705

Network Problems

Network Problems	Printing Problems	Internet	AFIS	Network Installation	Door Problems	Assessment	Phone Problems	Total
380	1489	181	97	52	47	98	113	2,457

Equipment Issued

Equipment Issued	Computer	Monitor	Video Card	Ink Toner	Access Card	Keyboard	Mouse	Network Switch	Total
456	180	42	0	83	202	17	41	94	1,115

Productivity Loss

For the period in review, the Division recorded 30 certified sick days at a productivity loss of \$11,517.00.

Maintenance Section (GB)

The daily operation of the Maintenance Department is headed by Assistant Superintendent Darcy Williams, who is assisted by 2 Corporals, 1 Constable and 1 Civilian.

Police Activity

For the period in review, the Maintenance Department fielded 575 service request. From this total, 545 jobs were completed, with 19 still pending and 5 deemed unfounded.

Productivity Loss

For the period in review, the department recorded 28 certified sick days at a productivity loss of \$3,680.00.

Mobile Patrol Division / Police Control Room (GB)

The daily operation of the Mobile Patrol Division / Police Control Room is headed by Superintendent Kosygen Ewing, who is assisted by 1 Assistant Superintendent, 1 Inspector, 5 Sergeants, 8 Corporals and 12 Constables.

Police Activity

For the period in review, Mobile Patrol Officers arrested 165 persons for various criminal offences. This figure represents a decrease of 31% over 2022 when 238 persons were arrested. The following table gives further details on persons arrested.

		Age Group	and Gende	Total By Gender		Total	
	N	Iales	Fe	males		All Males	
	Adult	Juvenile	Adult	Juvenile	All Males	Females	Females
Arrest	156	-	6	-	156	6	162

Traffic Accidents, Road Checks and Fixed Penalty Notices

Traffic	Totals
Traffic Stops	2,008
Road Checks	63
Fixed Penalty Notices	985

Productivity Loss

For the period in review, the Division recorded 313 certified sick days at a productivity loss of \$38,412.00.

Retirements, Resignations, Re-engagements and Dismissals

For the period in review, the following officers retired or resigned from the Royal Bahamas Police Force:

• Sgt. 1796 Presley Rolle

- Supt. Edroy Ferguson
- Cpl. 1858 Johnathan McHardy

For the period in review, the following officers re-engaged for various time periods with the Royal Bahamas Police Force:

- W/Sgt. 54 Weir
- Cpl. 1569 Mackey
- Cpl. 3254 Walker

Training

For the period in review, officers attached to the Division attended the following training courses and seminars as outlined in the following table. The table also highlights in-house training conducted by the Division.

Course/Seminar	Number of Officers Trained
Bodycam Training/ShotSpotter	17
Cpl. Supervisory Course	1
In-House Training	
CAD Training	4
Total	3

Social Events

In an effort to create synergy and build camaraderie among all staff members, the Division hosted the following social events during the period:

- A pre-retirement dinner
- Secret Santa gift exchange
- Christmas party.



Mr. Cedrick Wilson Assistant Superintendent of Police O/C Rapid Response Unit, GB

Rapid Response Unit, (GB)

The daily operation of the Rapid Response Unit is headed by Assistant Superintendent Cedrick Wilson, who is assisted by 2 Inspectors, 5 Sergeants, 4 Corporals and 6 Constables.

Police Activity

For the period in review, the Unit arrested 152 persons for various criminal offences. This figure represents a decrease of 19% over 2022 when 187 persons were arrested. The following table gives further details on persons arrested.

		Arrest				Arrest by Gender	
A 4	Ι	Males	Females				Total
Arrest	Adult	Juvenile	Adult	Juvenile	Male	Female	
	137	2	12	1	139	13	152

Traffic Accidents, Road Checks and Fixed Penalty Notices

During the period, the Division conducted 72 road checks. Additionally, 621 fixed penalty notices were issued to motorists for various traffic infractions.

Traffic	Totals
Road Checks	72
Fixed Penalty Notices	621

Productivity Loss

For the period in review, the Division recorded 336 certified sick days at a productivity loss of \$43,773.00.

Retirements, Resignations, Re-engagements and Dismissals

For the period in review, the following officers retired or resigned from the Royal Bahamas Police Force:

• Sgt. 1427 Wilbert Rodgers

For the period in review, the following officers re-engaged for various time periods with the Royal Bahamas Police Force:

- PC. 3513 Scott
- PC. 3899 Rolle
- PC. 4306 Smith

Training

For the period in review, officers attached to the Division attended the following training courses and seminars as outlined in the following table. The table also highlights in-house training conducted by the Division.

Course/Seminar	Number of Officers Trained
Sergeant Management Seminar	1
Protocol Seminar	1
Firearms Course (Glock Gen 5)	1
То	tal 3
In-House Training	
Weekly and Productivity Report Training	8
То	tal 8

Social Events

In an effort to create synergy and build camaraderie among all staff members, the Division hosted the following social events during the period: ASP. C. Wilson hosted a social for the Rapid Response Unit Grand Bahamas to honor officers that were transferred and currently attracted to the unit. Several gifts of appreciation were given to the honorees, where they were thanked for their service and encouraged to keep up the good work and effective policing.

Prosecution Division (GB)

The daily operation of the Prosecution Division headed by Superintendent Magdalene Meadows, who is assisted by 2 Inspectors, 10 Sergeants, 5 Corporals, 1 Constable, additionally 1 R/Assistant Superintendent, and 1 R/Constable.

Police Activity

During the review period, the prosecution department handled 2,953 cases. Out of these, the department received 963 new criminal files for arraignment, comprising 33% of the total. Of the 963 arraignments, 530 cases, or 55%, were adjourned pending trial, while 433 cases, or 45%, were resolved through guilty pleas. The resolved cases resulted in convictions, fines, conditional or absolute discharges, withdrawals, and sentence deferments.

	Court Case Disposition						
Completed Cases -Offence Type	Conviction- Fine / Sentence	Discharge 230(2)(b) i/ii	With-drawn by Complainant	Conviction Conditional or Absolute Discharge	Sentencing Deferred	Acquittal	
Total	303	77	72	383	8	24	

Warrants Section

Bench Warrants Executed for the year in review.

Month	Criminal	Traffic	Civil/Domestic	Covid
January	14	140	4	-
February	-	82	-	-
March	20	271	5	7
April	8	136	2	5
May	11	82	4	2
June	8	159	6	1
July	23	237	5	1
August	14	200	7	2
September	10	129	-	-
October	5	108	2	3
November	8	140	9	3
December	2	60	5	5
Total	123	1,744	49	29

Bench Warrants Issued by the Courts for the year in review.

Month	Criminal	Traffic
January	7	134
February	-	201
March	14	254
April	18	206
May	3	122
June	18	109
July	22	149
August	20	143
September	3	69
October	9	141

November	32	212
December	14	69
Total	160	1,809

Productivity Loss

For the period in review, the Division recorded 209 certified sick days at a productivity loss of \$27,395.00.

Police Dog Section (GB)



Mr. Lamond Davis Inspector of Police O/C Police Dog Section, GB

The daily operation of the Police Dog Section is headed by Inspector Lamond Davis, 2 Sergeants, 2 Constables and 1 Reserve. There are also 2 tactically trained police dogs: K-9 Barco and K-9 Aries, attached to the Grand Bahama Dog Section.

K9 UNIT PRODUCTIVITY TABLE	Total
Drug Search - Positive Results	2
Drug Search - Negative Results	973
Drugs Arrest	10
Firearms Search-Negative Results	918
Airport Search	994
Explosive Search - Negative Results	0
Criminal Search-Positive Results	0
Criminal Search – Negative Results	0
Ferocious Dog Complaint	15
Total	2,912
Calls For Service by Division Table – Period In Review	Total
	Total 5
Period In Review	
Period In Review West End	5
Period In Review West End Central	5 18
Period In Review West End Central Eight Mile Rock	5 18 4 15 2
Period In Review West End Central Eight Mile Rock South Western	5 18 4 15
Period In Review West End Central Eight Mile Rock South Western Drug Enforcement Unit	5 18 4 15 2
Period In Review West End Central Eight Mile Rock South Western Drug Enforcement Unit North Eastern	5 18 4 15 2 3 10
Period In Review West End Central Eight Mile Rock South Western Drug Enforcement Unit North Eastern Rapid Response Unit	5 18 4 15 2 3 10
Period In Review West End Central Eight Mile Rock South Western Drug Enforcement Unit North Eastern Rapid Response Unit Mobile Marine Airport	5 18 4 15 2 3 10
Period In Review West End Central Eight Mile Rock South Western Drug Enforcement Unit North Eastern Rapid Response Unit Mobile Marine	5 18 4 15 2 3 10 1

Training

For the period in review, officers attached to the Division attended the following training courses and seminars as outlined in the following table. The table also highlights in-house training conducted by the Division.

In-house Training	Total Sessions
Detection training (Dangerous Drugs and Firearms)	922
Obedience training	439

Police Transport / Stores, GB



The daily operation of the Transport/Stores Division is headed by Superintendent Curtis Rolle, who is assisted by 1 Inspector, 3 Sergeants, 1 Corporal, 1 Constable, and 4 Reservists

Productivity Loss

For the period in review, the Division recorded 42 certified sick day at productivity loss of \$6,989.00.

Mr. Curtis Rolle Superintendent of Police O/C Police Transport/ Stores, GB

Mechanical Expenditure 2023

For the period in review, expenditure associated with mechanical parts and supplies amounted to approximately \$101,709.53 from the vendors listed below.

Business Establishment	Purchase Order amount
Freeport Jet Wash & Auto Mart Limited	\$65,428.57
KMW Battery Tyre & Lubricants sales	\$19,442.44
LDS Auto	\$5,300.00
Automotive Industrial Distributors Limited	\$3,531.29
BAN Auto, Parts & Accessories Unlimited	\$62.99
G.B Industrial Supplies & Gasses Limited	\$589.75
Epic Battery Limited	\$335.00
Abison Investment T/A Office Plus	\$5,590.80
MailBoat Limited	\$446.72
Flamingo Air	\$62.99
Dolly Madison Limited	\$85.78
Road Traffic Department	\$195.00
GlobalTech Limited	\$98.60
Five Star Shipping	\$364.60
Crown Ice Limited	\$55.00
JC Enterprise Marine Land & Sea	\$120.00
Total	\$101,709.53

Work Performed	Total
Mechanical Repairs	91
Tires	93
Brakes	50
Servicing	240
Lights	42
Battery	27
Wipers	18
Motorc	ycle
Tires	1

Total Expenditure (Approximate)

Fuel Type	Annual Cost
Gasoline	\$398,915.82
Diesel	\$64,152.44
Total	\$463,068.26

Social Events

In an effort to create synergy and build camaraderie among all staff members, the Division hosted the following social event during the period: Christmas Party.

Police Stores

The Police Stores is mandated to ensure that all officers are equipped with sufficient uniform suitable for the range of duties undertaken. In addition, it is the central point from which office and cleaning supplies are distributed upon formal request. Distribution performed for the period in review are as follows:

Stations Assisted	Times Assisted for the Month
Abaco	3
Airport / Harbour	4
Anti-Gang & Firearm Unit	7
Armoury	1
Canteen	1
Central	16
C.I.B	3
C.I.D	16
Communications	1
Complaints & Corruption	4
C.R.O	10
D.E.U	7
District Headquarters	9
Eight Mile Rock	27
Financial Services	2
Fire Services	13
Grand Cay	4
High Rock	1

Human	Resources		2				
Inspection	n & Review		4				
I	C -9	14					
Lice	ensing	1					
Main	tenance		5				
Marine	Support		11				
McClea	n's Town		10				
M	obile		9				
North	Eastern		17				
Pros	ecution	18					
Rapid 1	Response	7					
Re	gistry	5					
S	.I.B	7					
South	Western	25					
Trainin	g College	13					
Tr	affic	19					
Transpo	ort / Stores	7					
Tri	bunal	2					
Urban Renewal		3					
We	West End		18				
Total	38	Total	326				

Expenditure

The total expenditure recorded for the office, cleaning, and uniform supplies were approximately \$56,822.14. The following is a breakdown of the same from various venders for the period in review.

Business Stores	Category	Total
A Change of Pace	Uniform Supplies	\$619.70
A bison Investment	Uniform Supplies	\$456.00
Bellevue Business	Office Supplies	\$7,845.55
Bellevue Gifts	Office Supplies	\$4,998.24
Bethel Books	Office Supplies	\$6,398.08
COMPUSEC Printing	Office Supplies	\$676.50
Halt Industries	Cleaning Supplies	\$16,610.53
Home Fabrics	Office Supplies	\$500.00
Jon Wes Shoe Store	Uniform Supplies	\$12,566.58
M&E Limited	Uniform Supplies	\$332.47
Uniform Factory	Uniform Supplies	\$5,818.49
	Total	\$56,822.14



The Traffic Division is headed by Superintendent Christopher Farquharson, who is assisted by, 1 Assistant Superintendent, 3 Inspectors, 3 Sergeants, 5 Corporals, 2 Constables, and 1 Civilian.

Police Activity

For the period in review, the Division arrested 74 persons. This figure represents a 16% decrease over 2022, when 88 persons were arrested. The following table gives further details on persons arrested, persons charged and case dispositions.

	I	Age Group	and Gen	Total by	Total			
	\mathbf{M}	lales	Fei	nales	All	All	Males	
Arrests	Adult Juvenile	Adult	Juvenile	Males	Females	& Females		
	58	-	16	-	58	16	74	

Grand Bahama Traffic Fatalities 2022 comparison to 2023:

2022	10
2023	10

Productivity Loss

For the period in review, the Division recorded 181 certified sick day at productivity loss of \$24,421.00.

Training

For the period in review, officers attached to the Division attended the following training courses and seminars as outlined in the following table. The table also highlights in-house training conducted by the Division.

Course/Seminar	Number of Officers Trained
Sergeant Seminar Training	1
VIP Protection Seminar	15
Cyclist Training	4
Training Lecture of Body Cam Usage	15
Corporal Training Course	1
Procotol Seminar	1
Drafting Criminal Charges	3
Mid Management AS400 Training	1
Fingerprinting Training	1
Total	42

Traffic Accidents	W/O Due Care & Attention	Total Accidents	Total Notices of Intended Prosecution Served
No Injuries	506	506	1,012
Minor Injuries	214	214	428
Serious Injuries	8	8	16
Hit & Run	24	24	48
Fatalities	9	9	18
Police Info	103	103	206
Total	864	864	1,728

Social Events

In an effort to create synergy and build camaraderie among all staff members, the Division hosted the following social events during the period: Christmas Party, Pre-retirement Dinner, Thanksgiving Feast and Breakfast Social.



Mrs. Nicola Sears Superintendent of Police O/C Urban Renewal, GB

Urban Renewal (GB)

The daily operation of the Urban Renewal/National Neighborhood Watch Council is headed by Superintendent Nicola Sears, who is assisted by 1 Inspector, 3 Sergeants and 2 Corporals.

Productivity Loss

The Urban Renewal Division recorded 55 certified sick days at a cost of \$6,937.00.

Training

For the period in review, the following officers were engaged in the following training exercises and lectures.

Course/Seminar	Number of Officers Trained
Shot Spotter Seminar	7
Sgt. Management Course	1
LEAD Institute- Science of Substance Use Workshop	6
Total	14

Stats: Year in Review 2023

Duties	Jan	Feb	March	April	May	June	July	Aug	Sept	Oct	Nov	Dec	Total
Urban Renewal Event	0	4	3	2	2	4	0	0	1	1	0	5	22
Community Policing Event	2	1	3	2	3	3	2	1	1	2	4	6	30
Urban/ Community Policing Meeting	1	0	2	12	7	5	1	2	0	1	2	5	38
School Visits	127	84	91	83	177	61	54	64	172	87	129	50	1,179
Speaking Engagement / Youth Interaction	3	5	13	12	11	20	18	14	5	12	6	3	122
Business Visit	165	146	257	280	167	161	208	308	279	253	211	262	2,697
Center Visit	35	34	41	40	58	26	31	45	59	28	52	37	486
Urban Band Practice	11	15	23	18	17	8	12	5	13	13	14	6	155
Special Duty	6	5	6	7	12	6	7	7	9	5	22	6	98
Station Visit	4	2	3	9	3	2	5	5	21	7	4	5	70
Church Visit	0	0	0	1	0	0	3	0	0	0	1	0	5
Police Assistance	3	4	9	3	2	9	2	8	10	5	8	2	65
GPBA Assistance	1	0	1	2	5	8	4	4	0	3	1	1	30
NNWC Event	1	0	0	1	1	0	0	0	0	0	0	0	3
Community Walkabout	2	7	5	0	3	1	0	0	2	3	1	0	24

Community Mobile Patrols	290	273	273	327	318	344	350	354	459	419	408	455	4,270
Seminar	0	1	0	0	0	0	0	1	0	0	0	0	2
Victim of Crime Follow Up	0	1	0	0	1	0	14	1	0	0	0	0	17
Total	651	582	730	799	787	658	711	819	1,031	839	863	843	9,313

Security & Intelligence Branch (GB)

The daily operation of the Security Intelligence Branch (SIB), GB is headed by Chief Superintendent William Rahming, who is assisted by 1 Inspector, 5 Sergeants, 2 Corporals and 4 Constables.

Intelligence Report and Advisories Completed

- SIB Weekly Intelligence Report- GB (52)
- SIB Monthly Intelligence Report- GB (12)
- SIB Mid-Year Intelligence Report- GB (1)

Police Activity

For the period in review, the Division engaged in the following activities as listed in the tables below.

		Security V	etting Received	Ge	nder		
	Categ	ory	Vetting T	Гуре			
Agency/Department	Positive Received	Normal Received	Employment Enquiries	Criminal Background Enquiries	Males	Females	Total Vetting
Government Service	110	61	98	330	50	121	171
			Local Law Enfor	cement			
Royal Bahamas Police Force	77		154	154	33	44	77
Royal Bahamas Defence Force							
Bahamas Customs Department	2		4	4		2	2
Department of Immigration	10		15	20	5	5	10
			External Ager	ncies			
Regional Law Enforcement							
International Law Enforcement							
Other	14	1		18	13	12	15
Total	213	62	271	526	101	184	275
			Security Vetti				
Agency/Department Completed	Positive Vetting Completed	Normal Vetting Completed	Employment Enquiries Completed	Criminal Background Enquiries Completed	Employment Enquiries Pending	Criminal Background Enquiries Pending	Total Vetting
99	72	149	312	11	-	99	
72	-	117	129	2	-	72	
2	-	-	-	-	-	2	
53	-	74	5	-	-	53	
_	-		-		-		

9		18		-		9	
-	1	-	-	1	-	1	
-	ı	-	-	ı	-	ı	
6	ı	-	-	ı	-	6	
241	72	358	446	13	-	241	

Training

For the period in review, the following officers were engaged in the following training exercises and lectures.

Course/Seminar	Number of Officers
Security & Intelligence Branch VIP Protection Course	3
Sergeant Management Seminar 2023	1
Corporal Development Course	1
Drafting of Charges & Court Docket Seminar	2
Mid-Managers Refreshers Course	1
Total	8
In-house Training	
VIP Protection Seminar	13
The Role of SIB During Political Rallies, Nomination Day & the	10
By-Election	
Total	23

Social Events

In an effort to create synergy and build camaraderie among all staff members, the Division host 10 social events, including: Appreciation Breakfast and lunch, Pizza Friday, Doughnut Day, and Christmas Dinner.

West End Division, Grand Bahama



Mr. Gregory Lockhart Superintendent of Police O/C West End Division

The daily operation of the West End Division is headed by Superintendent Gregory Lockhart, who is assisted by 1 Assistant Superintendent, 1 Inspector, 3 Sergeants, 2 Corporals, 5 Constables and 3 Reserves.

Police Activity

For the period in review, the Division arrested 132 persons for various criminal offences. This represents an increase of 16% over 2022, when 114 persons were arrested. As a result, 28 persons were charged and placed before the courts. The table below gives further details on persons arrested and charged.

		Age Group and Gender				Total Ar Ger	rests By ider	Total Males &
		M	ales	Fem	ales	All Molos	All	Females
			Juvenile	Adult	Juvenile	All Males	Females	Arrested
1	Arrest	120	1	11	0	121	11	132
	Charge	27	0	1	0	27	1	28

Traffic

During the period, the Division conducted 48 road checks which resulted in the arrest of 67 persons for outstanding warrants. The Division investigated 15 accidents, which resulted in in 30 notices of intended prosecutions served on motorists. Additionally, 85 Fixed Penalty Notices were issued to motorists for various traffic infractions. The table below gives further details on traffic accident reports for the period in review.

Traffic Accidents	Speed Factor	Alcohol or Drug Factor	W/O Due Care & Attention	Mechanical Failure	Total Accidents	Total Notices of Intended Prosecution Served
No Injuries			13		13	26
Minor Injuries			2		2	4
Serious Injuries						
Fatalities						
Hit & Run						
Total			15		15	30

Productivity Loss

For the period in review, the Division recorded 101 certified sick days at a productivity loss \$14,302.00.

Training

For the period in review, officers attached to the Division attended the following training courses and seminars as outlined in the table below.

Course/Seminar	Number of Officers Trained
Sgt. Management Seminar	1
Corporal Development Course	1
Fingerprint Seminar	7
Collection Evidence at Crime Scene	1
Dive Training	1
Total	11

Anti-Gang & Firearms Investigation Unit, (GB)

The daily operation of the Anti-Gang & Firearms Investigation Unit is headed by Inspector Larry Rolle Jr., who is assisted by 2 Sergeants.

Police Activity

For the period in review, the Unit arrested 133 persons for various criminal offences. As a result, 61 person were placed before the courts. The table below gives further details on person arrested and charged.

		Age Group aı	nd Gender	Total Ar	•	Total Males &	
	Ma	les	Fe	males	All Males	All	Females
	Adult	Juvenile	Adult	Juvenile	All Males Females		Arrested
Arrest	112	3	18	0	115	18	133
Charge	53	1	7	0	54	7	61

Training

For the period in review, officers attached to the Division attended the following training courses and seminars as outlined in the table below.

Course/Seminar/	Number of Officers Trained
Weapons Trafficking &Gangs Model Law Executive Policy & Development Symposium	1
Small Arms Trafficking Course (ILEA)	3
Total	4
In-House Training	Number of Officers Trained
Information Gathering During Investigation, Document Security, Justifiable Force, Firearm Investigation, Gangs in the Bahamas, Report Writing, Criminal Analysis, Cultivating & Managing Sources & Informants and Crime Scene Investigation (In House Training)	5
Shot Spotter	4
Vulnerabilities and Countermeasures to Combat Firearms Trafficking	5
Small & Light Arm Trends (SALW),	2
Sergeant Management Seminar	1
Firearm Tracing (ATF)	2
Homeland Security Investigations International Controlled Delivery Training	2
Framing Charges Training	1
Total	22

Police Training College, (S98)

The daily operation of the Police Training College is headed by Superintendent Audley Peters, who is assisted by 1 Assistant Superintendent, 1 Inspector, 4 Sergeants and 2 Corporals.

Police Activity

For the period in review, the Division participated in the following activities:

- National Youth Guard Program Overview
- Visit by the Minister of Youth Sports and Culture
- Visit by Ministry Officials
- National Youth Guard Program Intake
- Graduation Ceremony
- Physical Assessment 2023
- Recruits Training Program
- Arrival of Turks and Caicos Recruits
- Visit of the Premier of Turks and Caicos
- Donations from the Religious Community
- Blood Drive: Public Hospital Authority
- Church Visit
- Defensive Driving and Firearms Training
- Bike/Walk/Run-A-Thon
- Traffic Module: Recruit Training
- Traffic Road Check

- Station Visit: Central Police Station
- Unity Fun Day (PTC)
- AS-400 Training

Productivity Loss

For the period in review, the Division recorded 55 certified sick days at a productivity loss \$10,171.00

Training

For the period in review, officers attached to the Division attended the following training courses and seminars as outlined in the table below.

	Training 2023							
No. of Courses	Course Name	Number of Persons Trained						
1	National Youth Guard Program	73						
1	Recruit Training	35						
1	Sergeants Seminar	21						
1	Corporal Course	19						
1	Trafficking Persons	56						
2	Bye Election Seminars	130						
1	Customs Firearms Training	10						
1	Magistrates & Judges Firearms Training	10						
3	Supervisory Profile Training	54						
1	Evidence Collection and Handling Course	10						
1	International Society of substance Use, Prevention & Treat Pros,	50						
	Total	468						



Hirport / Harbor Division (GB)

The daily operation of the Airport Division is headed by Assistant Superintendent Ryan Russell, who is assisted by 4 Sergeants, 1 Corporal, 1 Constable and 3 Civilians.

Police Activity

Mr. Ryan Russell Assistant Superintendent of Police O/C Airport & Harbor Division, GB For the period in review, the Airport /Harbor Division arrested 7 persons for various criminal offences. This figure represents an increase of 133% over 2022 when 3 persons were arrested. The table below gives further details on persons arrested.

	A	Arrests by Ag	e Group and (rrests By Gender	Total Males & Females	
	Ma	ales		Females	All	All	Arrested
	Adult	Juvenile	Adult	Juvenile	Males	Females	Affesteu
Total	7	0	0	0	7	0	7

Traffic

During the period, the Airport /Harbor Division conducted 35 road checks. Additionally, 113 Fixed Penalty Notices were issued to motorists for various traffic infractions.

Productivity Loss

For the period in review, the Division recorded 31 certified sick days at a productivity loss \$4,151.00.

Retirements, Resignations, Re-engagements and Dismissals

For the period in review, the following officers retired or resigned from the Royal Bahamas Police Force

• W/Cpl. 3702 Jasmine Bevans-Russel

Training

For the period in review, the following officers were engaged in the following training exercises and lectures.

Course/Seminar	Number of Officers Trained
Cpl. 3692 Dwaynette Hield attended a Protocol Seminar	1
Total	1

Social Event

In an effort to create synergy and build camaraderie among all staff members, the Division hosted Officers Appreciation Social.



Mr. Advardo Dames Chief Superintendent of Police O/C Central Division, GB



The daily operation of the Central Division is headed by Chief Superintendent Advardo Dames, who is assisted by 1 Superintendent, 1 Assistant Superintendent, 3 Inspectors, 7 Sergeants, 5 Corporals, 10 Constables and 1 Civilian.

Police Activity

For the period in review, the police arrested 456 persons for various criminal offences. This represents an increase of 37% over 2022 when 334 persons were arrested. As a result, 299 persons were charged and placed before the courts. The following table gives further details on persons arrested and charged.

	A	ge Group an	Total By	Total			
	Males		Fen	nales	All Males	All	Males &
	Adult	Juvenile	Adult Juvenile			Females	Females
Arrest	378	7	65	6	385	71	456
Charge	235	3	54	7	238	61	299

Traffic

During the period, the Division conducted 60 road checks. Additionally, 631 Fixed Penalty Notices were issued

to motorists for various traffic infractions.

Productivity Loss

For the period in review, the Division recorded a total of 258 certified sick days at a productivity loss of \$32,102.00.

Retirements, Resignations, Re-engagements and Dismissals

For the period in review, the following officers retired or resigned from the Royal Bahamas Police Force.

• Sgt. 2946 Hepburn

• Cpl. 3242 Blatch

PC. 3693 Pugh

Training

For the period in review, the following officers were engaged in the following training exercises and lectures.

Course/Seminar	Number of Officers Trained
Shotspotter Insight and Respond	28
Department of Public Prosecution/ Case File Preparation	10
Sergeants Management Seminar	1
Female's Seminar and Pray Breakfast	1
Corporal Course	1
Framing of Charges	6
School Resources Officer (Nassau)	1
Senior Officers Computer Management Course	3
Criminal Intelligence Bureau Lecture	18
Total	69
In-house Training	
Sergeants Management Seminar	1
Proper Upkeep of Government Document	12
Computer Management Course	9
Police Duties at Bi-Elections	17
Total	39

Social Events

In an effort to create synergy and build camaraderie among all staff members, the Division hosted the following social events during the period: Super Bowl and Christmas Party, International Women's Days, Staff Lunch, Pray Breakfast and Staff Awards/Appreciation Ceremony.



The daily operation of the Eight Mile Rock Division is headed by Chief Superintendent Jeremy Henfield, who is assisted by 1 Assistant Superintendent, 1 Inspector, 6 Sergeants, 4 Corporals and 4 Constables.

Police Activity

For the period in review, the Division arrested 145 persons for various criminal offences. This figure represents an decrease of 20% over 2022 where 182 persons were arrested. As a result, 95 persons were charged and placed before the courts. The following table gives further details on persons arrested, and charged.

	A	ge Group a	and Gen	Total B	y Gender	Total	
	Males		Females		All	All	Males &
	Adult	Juvenile	Adult	Juvenile	Males	Females	Females
Arrest	121	9	14	1	130	15	145
Charge	77	4	14	0	81	14	95

Traffic

During the period, the Division conducted 24 road checks. Additionally, 307 Fixed Penalty Notices were issued to motorists for various traffic infractions.

Traffic Accidents	Speed Factor	Alcohol or Drug Factor	W/O Due Care & Attention	Mechanical Failure	Total Accidents	Total Notices of Intended Prosecution Served
RAR	8		20		28	40
Total	8		20		28	40

Productivity Loss

For the period in review, the Division recorded a total of 216 certified sick days at a productivity loss of \$25,261.00.

Northeastern Division (GB)



Police Activity

Mr. Hawthorne Russell Chief Superintendent of Police O/C Eight Mile Rock Division, GB

The daily operation of the Northeastern Division is headed by Chief Superintendent Hawthorne Russell, who is assisted by 1 Assistant Superintendent, 1 Inspector, 6 Sergeants, 4 Corporals, 9 Constables and 9 Civilians.

For the period in review, the Division arrested 104 persons for various criminal offences. This figure represents a decrease of 66% from 2022 when 308 persons were arrested. As a result, 53 individuals were charged and placed before the courts. The following table gives further details on persons arrested, persons charged and case dispositions.

		Age Group	Total Arr Geno	Total Males &			
	M	lales	Fem	ales	All Males	All	Females
	Adult	Juvenile	Adult	Juvenile		Females	
Arrest	79	6	18	1	85	19	104
Charge	35	5	12	1	40	13	53

Traffic

During the period, the Division conducted 54 road checks. Additionally, 333 Fixed Penalty Notices were issued to motorists for various traffic infractions.

Productivity Loss

For the period in review, the Division recorded a total of 132 certified sick days at a productivity loss of \$17,739.00.

Training

For the period in review, the following officers were engaged in the following training exercises and lectures.

Course/Seminar	Number of Officers Trained
Justice Combined Exchange Training (JCET) Course	1
Sergeants Training Seminar	1
Corporal Development Course	1
AS400 Training	2
MMSB certified Diver Training Seminar	1
CSI- First officer on the scene	5
Total	11
In-house Training	
Finger & Palm Print Recording	11
Total	11

Social Events: In an effort to create synergy and build camaraderie among all staff members, the Division hosted the following social events during the period: Breakfast Social, Christmas Dinner, and Officers' Appreciation Social.



Mrs. Princess Hepburn-Scavella Superintendent of Police O/C Southwestern Division, GB

Southwestern Division (GB)

The daily operation of the Southwestern Division is headed by Superintendent Princess Hepburn-Scavella, who is assisted by 1 Assistant Superintendent, 5 Sergeants, 5 Corporals, 10 Constables, 13 Reservists, and 1 Civilian.

Police Activity

For the period in review, the Division arrested 237 persons for various criminal offences. This figure represents a decrease of 19% over 2022 when 292 persons were arrested. As a result, 179 persons were charged and placed before the courts. The following table gives further details on persons arrested, and persons charged.

		Age Group a	Total Ar Ger	Total Males &			
	Ma	les	Fei	males	All Males	All	Females
	Adult	Juvenile	Adult	Juvenile		Females	
Arrest	183	14	33	7	197	40	237
Charge	141	8	27	3	149	30	179

Traffic

During the period, the Division conducted 57 road checks. Additionally, 163 Fixed Penalty Notices were issued to motorists for various traffic infractions.

Productivity Loss

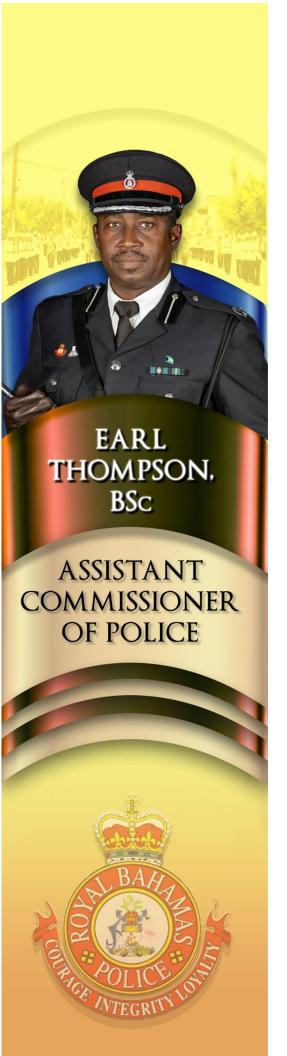
For the period in review, the Division recorded a total of 482 certified sick days at a productivity loss of \$56,295.00.

Training

For the period in review, the following officers were engaged in the following training exercises and lectures.

Course/Seminar	Number of Officers Trained
Constable Empowerment Seminar	17
Total	17
In-house Training	
Finger and Palm Print Recording	19
Total	19

Social Events: In an effort to create synergy and build camaraderie among all staff members, the Division hosted the following social events during the period: Farewell Celebration for former OC, Divisional Social, and Christmas Party.



Remit of Assistant Commissioner

SCIENTIFIC SUPPORT

Scientific Support Services

The daily operation of the Scientific Support Services (SSS) is headed by Assistant Commissioner Earl Thompson, who is assisted by 1 Superintendent, 4 Assistant Superintendents, 3 Inspectors, 12 Sergeants, 2 Corporals, 3 Constables and 11 Civilians.

Police Activity

For the period in review, the Section received 3,131 cases, which resulted in, service requests for the various Units of the SSS. The table below gives a breakdown of the analytical request types for each Unit of the SSS.

No.	Request Type	Total Number of Requests
1.	Biology Unit	294
2.	Chemistry Unit	252
3.	Firearms and Tool mark	978
4.	Toxicology Unit -	1607
Total Requests for 2024		3,131

Productivity Loss

For the period in review, the section recorded 45 certified sick days at a productivity loss of \$96,761.00

Training

For the period in review, officers attached to the Division attended the following training courses and seminars as outlined in following table.

Course/Seminar	Number of Officers
Internal Training	
INL/SCG Training on Biological Evidence Collection Strategies for the Crime Scene	16
Investigator at the Police Training College Nassau	10
INL/SCG Training on Biological Evidence Collection Strategies for the Crime Scene	2
Investigator at the Police Training College Freeport, Grand Bahama	2
INL/SCG Training on Integrated Forensic Workshop: The Scientific Method as a Model for	9
Criminal Investigations at the Paul Farquharson Conference Center Nassau, Bahamas	7
Total	27
External Training	
Sgt. 2359 Thomas (Study Leave)	1
Total	1
In-house Training	
Chemistry Unit In-House Training	3
Firearms Unit In-House Training	3
Toxicology Unit In-House Training (a 4-hour online Pharmacology course with Dr. Raymond	3
which covered pharmacokinetics	3
Total	9

Criminal Record Office

The daily operation of this Office is headed by Superintendent Lavardo Sherman, who is assisted by 4 Assistant Superintendents, 4 Inspectors, 16 Sergeants, 6 Corporals, 9 Constables, 1 Local Constable and 2 Civilians.

Police Activity

The Crime Scene Investigation Unit has visited a total of 2,559 matters for the period under review. Latent Prints were recovered from 414 scenes and Physical evidence from 353.

CSI Scene

Homicide	100	Unlawful Sexual intercourse with a minor	1
Armed Robbery	163	Unnatural Sexual Intercourse	2
Police Involved Shooting	14	Indecent Assault	17
Suspicious Death	21	Attempted Armed Robbery	13
Drowning	16	Robbery	4
Suicide	3	Stolen Vehicle	126
Attempted Suicide	14	Stealing from a vehicle	388
Shooting	118	Possession of Dangerous Drugs	37
Damage by Gunshot	57	Found Drugs	39
Rape	73	Unlawful Possession of Firearm	160
Found Firearm	78	House Breaking	19
Unlawful Possession of Ammunition	17	Stolen Vessel	8
Found Ammunition	17	Ferocious Dog Attack	4
House breaking	182	Human smuggling	5
Attempted House Breaking	10	Stabbing	26
Shop breaking	210	Wounding	2
Burglary	33	Grievous Harm	5
Traffic Fatality	10	Suspicious Circumstances	9
Child Cruelty	24	Sudden Death	34
Attempted USI	2	Incest	8
Gunshots Report	151	Assault with a dangerous Instrument	4
Stealing	139	Abduction	1
Will-full Damage	87	Missing Person	1
Attempted Stealing	4	Sacrilege	11
Unlawful Entry	12	Stealing from a vessel	3
Fraud	5	Escape from lawful custody	3
Removing Vehicle w/o Owners consent	1	Boating Accident	3
Traffic Accident	1	Prowler on premises	1
Arson	2	Attempted Rape	9
Possession of firearm w/I to endanger life	6	Assault with a deadly weapon	30
Threat of Death	1	Unlawful Possession	4
Kidnapping	1	Assault	2
Attempted Burglary	3	Operating a business w/o a license	2
Total			2559

AFIS

AFIS staff examined, analyzed and verified a number of cases brought to AFIS for the period under review. There were **847** latent matters submitted to the section to be examined. Within these latent submitted, **365** were major matters and **482** were minor matters. Alongside the latent submitted to the section, there was **84** fingerprint identification made for the period in review.

Months submitted	Jan	Feb	Mar	Apr	May	Jun	Jul	Aug	Sep	Oct	Nov	Dec
Major Offences	37	39	42	44	34	35	30	16	20	17	16	35
Minor Offences	64	57	27	36	37	42	45	28	30	48	35	33
Total	101	96	69	80	71	77	75	44	50	65	51	68

Firearms and Chassis and Towing

DATE	FIREARMS Revenue	CHASSIS	S Chassis Revenue		
January	445,860.00	190	9,500.00		
February	96,425.00	184	9,200.00		
March	78,480.00	147	7,350.00		
April	53,125.00	129	6,450.00		
May	35,590.00	156	7,800.00		
June	55,620.00	149	7,450.00		
July	34,705.00	118	\$5,900.00		
August	\$25,985.00	168	\$8,400.00		
September	\$36,455.00	153	\$7,650.00		
October	\$32,665.00	144	\$7,200.00		
November	\$240,860.00	129	\$6,450.00		
December	\$601,371.00	102	\$5,100.00		
Total	\$1,737,141.00	1769	\$88,450.00		

Character Reference and Fingerprinting

Date	Character Reference	Fingerprinting	Total
January	\$49,110.00	\$4,950.00	\$54,060.00
February	\$48,215.00	\$4,980.00	\$53,195.00
March	\$52,330.00	\$5,920.00	\$58,250.00
April	\$42,390.00	\$4,400.00	\$46,830.00
May	\$56,515.00	\$4,140.00	\$60,655.00
June	\$60,460.00	\$4,620.00	\$65,080.00
July	\$69,570.00	\$3,240.00	\$72,810.00
August	\$62,945.00	\$3,725.00	\$66,670.00
September	\$50,700.00	\$5,630.00	\$56,330.00
October	\$47,385.00	\$3,660.00	\$51,045.00
November	\$49,345.00	\$3,460.00	\$52,805.00
December	\$42,625.00	\$2,000.00	\$44,625.00
Total	\$631,590.00	\$50,725.00	\$682,355.00

Productivity Loss

For the period in review, the Division recorded 331 certified sick days at productivity loss \$42,959.00.

Retirements, Resignations, Re-engagements, Re-instatement and Dismissals

For the period in review, the following officers re-engaged with the Royal Bahamas Police Force:

Southwestern Division



Police Activity

Christopher Minus, who is assisted by 1 Superintendent, 3 Inspectors, 5 Sergeants, 2 Corporals, 19 Constables, 1 Local Constable and 3 Civilians.

For the period in review, the Division arrested 233 persons for various criminal offences. This figure represents an increase of 73% over 2022 when 135 persons were arrested. As a result, 181 persons were charged and placed before the courts. The following table gives further details of persons arrested, charged and case disposition.

The daily operation of the Southwestern Division is headed by Chief Superintendent

Mr. Christopher Minus Chief Superintendent of Police O/C Southwestern Division

Age Group and Gender				Total Arres	Total		
	Male	es	Females		All Molos	All	Males &
	Adult	Juvenile	Adult	Juvenile	All Males	Females	Females
Arrest	169	9	51	4	178	55	233
Charge	136	10	35	0	146	35	181

Traffic

During the period, the Division conducted 57 road checks. Additionally, 163 Fixed Penalty Notices were issued to motorists for various traffic infractions.

Traffic Accidents	Total Accidents	Total Notices of Intended Prosecution Served
No Injuries	253	506
Minor Injuries	71	142
Damage	69	69
Total	393	717

Productivity Loss

For the period in review, the Division recorded 2,458 certified sick days at a productivity loss of \$293,391.00.

Retirements, Resignations, Re-engagements and Dismissals

For the period in review, the following Officer retired or resigned from The Royal Bahamas Police Force:

• W/Sgt. 1883 Finley

For the period in review, the following Officer re-engaged with The Royal Bahamas Police Force:

• Cpl. 1067 Bodie

Training

For the period in review, officers attached to the Division attended the following training courses and seminars as outlined in the following table.

Course/Seminar	Number of Officers Trained
Driving Course	6
Total	6





Ms. Sybrina Porter Chief Superintendent of Police O/C Cable Beach Division

Cable Beach Division

The daily operation of the Cable Beach Division is headed by Chief Superintendent Sybrina Porter, who is assisted by 2 Superintendents, 1 Assistant Superintendent, 2 Inspectors, 6 Sergeants, 3 Corporals, 11 Constables and 1 Civilian.

Police Activity

For the period in review, the Division arrested 153 persons for criminal offences. This figure represents a decrease of 16% over 2022 when 182 persons were arrested. As a result, 52 persons were charged and placed before the courts. The following table gives further details on persons arrested and charged.

	Age Group and Gender			Total Arrests By Gender		Total Males &	
	M	lales	Fema	All Males	All	Females	
	Adult	Juvenile	Adult	Juvenile	All Males	Females	Females
Arrest	117	5	27	4	122	31	153
Charge	36	3	9	4	39	13	52

Traffic

During the period, the Division conducted 32 road checks. Additionally, 1,022 Fixed Penalty Notices were issued to motorists for various traffic infractions.

Traffic Accidents	W/O Due Care & Attention	Total Accidents	Total Notices of Intended Prosecution Served
No Injuries	84	84	168
Minor Injuries	64	64	128
Fatalities	1	1	0
Hit & Run	35	35	70
Total	184	184	366

Productivity Loss

For the period in review, the Division recorded 861 certified sick days at a productivity loss of \$48,465.00.

Training

For the period in review, the officers attached to the Division attended the following training courses and seminars as outlined in the following table.

Course/Seminar	Number of Officers Trained
Crime Management System Refresher's Course	1

Social Events

In an effort to create synergy and build camaraderie among all staff members, the Division hosted the following social events during the period.

- Thanksgiving Luncheon
- Christmas Luncheon
- International Women's Day Luncheon
- Officer Appreciation Breakfast
- Independence Day Luncheon

Western Division

The daily operation of the Western Division is headed by Superintendent Deno A. Josey, who is assisted by 3 Assistant Superintendents, 2 Inspectors, 4 Sergeants, 5 Corporals and 13 Constables.

Police Activity

For the period in review, the Division arrested 113 persons for various offences. This figure represents a decrease of 58% over 2022 when 271 persons were arrested. As a result, 35 persons were charged and placed before the courts. The following table gives further details on persons arrested and charged.

	Age Group and Gender				Total Arrests By Gender		Total
		ales		nales	All Males	All Females	Males & Females
	Adult	Juvenile	Adult	Juvenile		remaies	remaies
Arrest	88	5	19	1	93	20	113
Charge	25	2	8	0	27	8	35

Traffic

During the period, the Division conducted 274 road checks. Additionally 974 Fixed Penalty Notices were issued to motorists for various traffic infractions. The table below gives a further breakdown on traffic accidents.

Traffic Accidents	Speed Factor	Alcohol or Drug Factor	W/O Due Care & Attention	Mechanical Failure	Total Accidents	Total Notices of Intended Prosecution Served
No Injuries	ı	-	110	-	110	110
Minor Injuries	2	-	36	-	33	66
Serious Injuries	ı	-	ı	-	-	-
Fatalities	ı	-	ı	-	-	-
Hit & Run	-	-	12	-	12	14
Total	2	-	158	-	155	190

Productivity Loss

For the period in review, the Tourism Police Division recorded 1,077 certified sick days at a productivity loss of \$128,893.00.

Retirements, Resignations, Re-engagements and Dismissals

For the period in review, the following officers **re-engaged** for various time periods as outlined below.

- Sgt.3122 Seymour
- PC.4344 Stubbs
- PC.4388 Cartwright

Training

For the period in review, the officers attached to the Division attended the following training courses and seminars as outlined in following table.

Course/Seminar	Number of Officers Trained
Security and Intelligence Course	1
Traffic Course 22/04/23-30/04/23	1
Firearm Training Course 01/05/23-04/05/23	6
Intervention Strategies for Domestic and Gender Base Violence Course	1
13 WAMM (Women Affairs Minister Meeting) Training & Press Conference	1
Total	10
In-house Training	
General lecture 1/02/23	14
General Lecture	14
General Lecture 10/05/23	16
Health Awareness Lecture w/ Jamaal Moncur 10/05/23	16
General Lecture (Properly Populating the Crime Brief)	11
Total	71

Social Events

In an effort to create synergy and build camaraderie among all staff members, the Division hosted the following social events during the period.

- Western Division Grill and Chill
- Pre-Independence Celebration/ Birthday Celebration
- Lyford Cay Speakers Series

Hirport Division



The daily operation of the Airport Division is headed by Chief Superintendent Elvis Curtis, who is assisted by 2 Superintendents, 1 Assistant Superintendent, 2 Inspectors, 8 Sergeants, 2 Corporals and 14 Constables.

Police Activity

For the period in review, the Division arrested 72 persons for various criminal offences. This represented a decrease of 30% from 2022 where 103 persons were arrested. As a result, 42 persons were charged and placed before the courts. The following table gives further details on persons arrested and charged.

Mr. Elvis Curtis Chief Superintendent of Police O/C Airport Division

	Age Group and Gender				Total Arrests By Gender		Total Males &
	M	lales	Fem	ales	All Males	All	Females
	Adult	Juvenile	Adult	Juvenile	All Males	Females	Females
Arrest	54	0	18	0	54	18	72
Charge	28	0	14	0	28	14	42

Traffic

During the period, the Division conducted 12 road checks. Additionally, 734 Fixed Penalty Notices were issued to motorists for various traffic infractions.

Traffic Accidents	W/O Due Care & Attention	Total Accidents	Total Notices of Intended Prosecution Served
No Injuries	14	14	28
Minor Injuries	3	3	6
Total	17	17	34

Productivity Loss

For the period in review, the Division recorded 775 certified sick days' loss in productivity due to sick reports cost the Organization \$99,631.00.

Training

For the period in review, officers attached to the Division attended the following training courses and seminars as outlined in the following table.

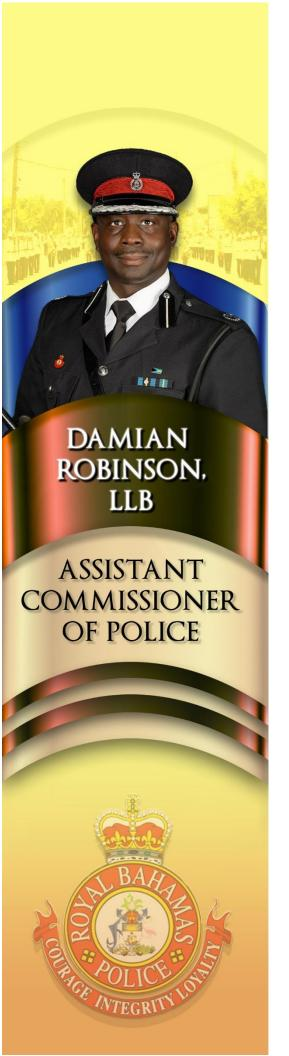
Course/Seminar	Number of Officers Trained
Flight Training Wichita Kansas	3

Social Events

In an effort to create synergy and build camaraderie among all staff members, the Division hosted the following social events during the period.

- Thanksgiving Luncheon
- Christmas Luncheon
- Officer Appreciation Ceremony





Remit of Assistant Commissioner

SATURATION PATROLS, OPERATIONS & NATIONAL EVENTS

Secure City Operation

The daily operation of Secure City Operation is headed by Chief Superintendents Anton Rahming & Marcus Sands who are assisted by 4 Superintendents, 7 Assistant Superintendents, 6 Inspectors, 9 Sergeants, 7 Corporals, 47 Constables and 12 Police Reserves.

Police Activity

For the period in review, the Unit arrested 935 persons for various criminal offences. The table below gives further details on persons arrested.

	Arrests by Age Group and Gender				Total Arrests By Gender		Total Males &
Offence	M	Males Females		ales	All Males	All	Females
	Adult	Juvenile	Adult	Juvenile	All Males	Females	Arrested
Total	863	4	68	0	867	68	935

Traffic Accidents, Road Checks and Fixed Penalty Notices

For the period in review, the Unit conducted **287** road checks which resulted in the arrest of **620** persons for outstanding warrants. Additionally, **3,527** fixed penalty notices were issued to motorists for various traffic infractions.

Productivity Loss

For the period in review, the Unit recorded 702 certified sick days at a productivity loss of \$87,719.00.

Training

For the period in review, officers attached to the Unit attended the following training courses and seminars. The table below highlights in-house and external training undertaken by the Unit.

Course/Seminar	Number of Officers Trained
Management Course ASP. Anastacia Ferguson National Training Agency	1
Total	1
In-house Training	
Traffic (Fixed Penalties)	20
Body Worn Cameras	20
Effectively Executing Search Warrants /Stop & Search	17
Total	57

Social Events

In an effort to create synergy and build camaraderie among all staff members, the Division hosted 3 social events during the period.







176

Mobile Division



Ms. Tess Newbold Chief Superintendent of Police O/C Mobile Division

The daily operation of the Mobile Division is headed by Chief Superintendent Tess Newbold, who is assisted by 2 Superintendents, 10 Assistant Superintendents, 18 Inspectors, 28 Sergeants, 29 Corporals, 116 Constables and 1 Civilian Staff.

Police Activity

For the period in review, the Division arrested 2,186 persons for various criminal offences. This figure represents an increase of 89% over 2022 when 1,155 persons were arrested. The following table gives further details on persons arrested.

Age Group and Gender				Total Arrests By Gender		Total	
	Male	es	Females		All Males	All	Males &
	Adult	Juvenile	Adult	Juvenile	All Males	Females	Females
Arrest	1,908	2	273	3	1,910	276	2,186

Traffic

During the period, the Division conducted continuous road checks. Additionally, 11,970 Fixed Penalty Notices were issued to motorists for various traffic infractions.

Traffic Accidents	W/O Due Care & Attention	Total Accidents	Total Notices of Intended Prosecution Served
No Injuries	29	29	57
Total	29	29	57

Productivity Loss

For the period in review, the Division recorded 6,704 certified sick days at a productivity loss of \$824,961.00.

Training

For the period in review, officers attached to the Division attended the following training courses and seminars as outlined in the following table.

Course/Seminar		Number of Officers Trained
Firearm Certification (July)		48
Force Insurance Seminar		50
Glock 19		50
	Total	148
In-house Training		28
Firearm Training (May)		20
Stop & Search		30
Justifiable Force & Harm		
	Total	78



Fire Services



The daily operation of the Fire Services is headed by Chief Superintendent of Police Mr. Kenrick Morris, 2 Superintendents, 2 Assistant Superintendents, 4 Inspectors, 13 Sergeants, 13 Corporals, 38 Constables and 3 Civilians.

Fire Activity

For the period in review, the Fire Services responded to a total of 1,200 fire calls with an estimated loss of \$7,670,103.00. The following table below gives further details on the Fire Services activities.

Mr. Kenrick Morris, MBA Chief Superintendent of Police Director of Fire Services

Fire Services Statistics / Comparison

Type of Call	2022	2023	% Change
Building	142	145	-2%
Vehicle	217	192	13%
Bush	119	103	16%
Special Service	50	42	19%
False Alarm	310	255	22%
Boat	11	13	-15%
Bomb Threat	5	1	400%
Electrical	81	57	42%
Rubbish	223	206	8%
Miscellaneous	42	22	91%
Total Calls	1200	1036	16%
Death by Fire	3	1	200%
Fire Injuries	8	14	-43%
Investigated Fires	174	151	15%
Arson Matters	67	97	-31%
Extrication	24	15	60%
Family Island Fires	8	11	-27%
Family Island Deaths	0	1	-100%
Family Island Injuries	0	0	Nil
Major Fires	1	0	100%
Accidental Fires	11	26	-58%
Insured Estimated Damages	\$3,323,253.00	\$2,393,910.00	39%
Uninsured Estimated Damages	\$4,346,850.00	\$3,163,870.00	37%
Total Estimated Damages	\$7,670,103.00	\$5,557,780.00	38%

Productivity Loss

For the period in review, the Division recorded 1,310 certified sick days at a productivity loss of \$157,635.00.

Training

For the period in review, officers attached to the Division attended the following training courses and seminars as outlined in the following table.

Course/Seminar				
Fire Services Driving Course	7			
Introduction to Navigating the System				
	3			
L-180, Human Factors in the Wildland Fire Service (National Wildfire Coordinating Group)	1			
School of Radiation Emergency Management for the Caribbean Community (International	1			
Atomic Energy Agency)	1			
S-130, Firefighter Training (National Wildfire Coordinating Group)	1			
M- 410 facilitative Instructor (National Wildfire Coordinating Group)	1			
Search and Secure Basic Training (National Nuclear Security Administration)	3			
NICAR Wildland Fire Academy (Natural Infrastructure for Caribbean Resilience Program)	1			
Regional workshop on Hazard Assessment for Developing Emergency Preparedness and Response	1			
Arrangements for Nuclear or Radiological emergency on a Graded Approach	1			
ILM Leadership and Team Skills (National Training Agency)	1			
Total:	20			

In-house Training	
Report Writing & AS400 Deficiencies	39
Firefighter Primary Structure Search	26
Investment/Financial Stability	38
Situational Awareness Confidence Drill	35
Proper Way to use an Elevator in a Fire Emergency	32
Donning of P.P.E and S.C.B.A Drill	31
Advantage of having Life & Health Insurance	33
Report Writing & Brief Summary Report Writing	26
Fire Units Responding Timing Drill	27
Bahamas Mortgage Corporation Lecture	31
Heat Chamber Drill	14
Proper Donning & Doffing of P.P.E Drill	35
Ladder Rescue Drill	29
Proper Usage of the S.C.B.A Facemask	22
Hose Forward Drill	20
Fire Drags & Carries	15
Fire Behavior Lecture	33
Total:	486

External Training conducted by the Fire Services	Amt. of persons
Facilitate Fire Extinguisher Drill Ship Mate Ltd	15
Fire Safety in the Workplace/Construction Site at Sagoma Construction International	6
Fire Safety In the Workplace & Evacuation Drill held at	112 Recruits &
Police Training College	Officers
Facilitate Fire Extinguisher Drill Ship Mate Ltd	11
Facilitate Fire Hose Management Drill with Ship Mate Ltd	14
Fire Safety in the Workplace & Fire Extinguisher Drill held with Blue Lagoon Island	26
Fire Safety in the Workplace & Fire Extinguisher Drill [External Training]	26
Fire Safety in the Workplace & Fire Extinguisher Drill [External Training]	38
Facilitate Fire Extinguisher Drill & Hose Management Drill [Ship Mate]	15
Fire Safety in the Workplace Lecture and Extinguisher Drill [External Training]	41
Fire Safety in the Workplace Lecture & Fire Extinguisher Drill [External Training]	14
Fire Safety in the Workplace, Types of Fire Extinguisher & Proper Usage of a Fire Extinguisher	17
Lecture/Drill [External Training] Fire Behavior, Types of nozzle, Fire Streams & P.P.E [External Training]	17
Fire Extinguisher Drill	17
Fire Extinguisher & Proper Usage of a Fire Extinguisher Lecture/Drill [External Training]	33
Fire Behavior, Types of Nozzle, Fire Stream & Hose Management [External Training]	33
Fire Extinguisher, Fire Stream & Hose Management Drill [External Training]	33
Fire Safety, Health & Wellness and Fire Behavior [Fire Brigade Training]	12
Incident Scene Operations & Communication, Small Equipment and Ventilation [Fire Brigade Training]	12
Fire Hose & Fire Streams, Hose Rolls & Carries and Advancing Hose[Fire Brigade Training]	12
Structure Search & Rescue and Carries, Rope & Knots [Fire Brigade Training]	12
Foam Application Lecture and Fire Extinguisher Theory	12
Ladder and Forcible Entry Theory	12
Ladder Drill and Fire Extinguisher Drill [Fire Brigade Training]	12
Live Fire Burn Drill [Fire Brigade Training]	12
Fire Safety, Health & wellness, Fire Behavior, P.P.E, Small Equipment, Foam Lecture, Building Construction, Ventilation, Forcible Entry, Basic Pump Operation [R.B.D.F Fire Brigade Training]	14 RBDF Officers
Rope & Knots, Hosting Equipment, Aircraft Firefighting{external lecturer}, Fire Extinguisher ,Ladders, S.C.B.A, Arson Crime Scene Investigation {Fire Investigator}, Live Fire Burn. [R.B.D.F Fire Brigade Training]	14 RBDF Officers
Flammable Liquid, S.C.B.A confidence Drill, Advancing Hose line/High-rise and Heat Chamber Drill [R.B.D.F Fire Brigade Training]	14 RBDF Officers
Fire Safety in the Workplace Lecture, Proper Usage of a Fire Extinguisher, Fire Behavior, Fire Hose Advancing and Fire Streams	17
Facilitate Fire Extinguisher Drill & Fire Hose Management [Ship Mate Ltd]	11
Facilitate Fire Extinguisher Drill & Fire Hose Management [Ship Mate Ltd]	19
Total	653

-+Social Events

In an effort to create synergy and build camaraderie among all staff members, the Division hosted the following social events during the period.

- Christmas Party
- Officer Appreciation Breakfast
- Summer Youth Program

Traffic Division



Mr. David Lockhart, LLB Chief Superintendent of Police O/C Traffic Division

The daily operation of the Division is headed by Chief Superintendent David Lockhart, who is assisted by 2 Superintendents, 2 Assistant Superintendents, 6 Inspectors, 11 Sergeants, 18 Corporals and 25 Constables.

Police Activity

For the period in review, the Division arrested 8 persons for various traffic and criminal offences. This figure represents a decrease of 84% over 2022 when 50 persons were arrested. Additionally, 1,464 persons were charged and issued summonses to appear before the courts for Traffic related matters. The following table gives further details on persons arrested and charged.

	Age Group and Gender			Total By	Gender	Total Males &	
	M	ales	Fem	ales	All Males All		Females
	Adult	Juvenile	Adult	Juvenile	All Males	Females	remates
Arrest	8	0	0	0	8	0	8
Charge	1349	0	115	0	1349	115	1464

Traffic

During the period, the Division conducted 420 road checks. Additionally, 6,725 Fixed Penalty Notices were issued to motorists for various traffic infractions. There were 147 police vehicles involved in traffic accidents. The table below gives further details on traffic accidents.

Traffic Accidents	W/O Due Care & Attention	Total Accidents	Total Notices of Intended Prosecution Served
No Injuries	3371	3371	6771
Minor Injuries	250	250	568
Serious Injuries	157	157	720
Fatalities	51	51	55
Hit & Run	260	260	520
Total	4089	4089	8634

Productivity Loss

For the period in review, the Division recorded 994 certified sick days at a productivity loss of \$121,646.00.

Retirements, Resignations, Re-engagements and Dismissals

For the period in review, the following officer retired or resigned from the Royal Bahamas Police Force:

PC. 3327 Kenneth Hanna

Internal Security Division

The daily operation of the Internal Security Division is headed by Chief Superintendent Dexter Hanna, who is assisted by 3 Superintendents, 7 Assistant Superintendents, 11 Inspectors, 19 Sergeants, 23 Corporals and 9 Constables.

Police Activity

For the period in review, the Division arrested 156 persons. The table below gives further details on persons arrested.

066	Arrests by Age Group and Gender			Total Ar Gen	•	Total Males &	
Offence	M Adult	ales Juvenile	Fem Adult	ales Juvenile	All Males	All Females	Females Arrested
Total	134	0	22	0	134	22	156

K9 Unit

For the period in review, the K9 Unit played a crucial role in various operations, including mobile patrols, executing search warrants, conducting road checks, and supporting divisional activities. The tables below illustrate the extent of the K9 Unit's productivity:

K9 Unit Productivity	Total
Dangerous Drug Search-Negative	465
Dangerous Drug Search-Positive	163
Firearm Search-Negative	378
Firearm Search- Positive	47
Victor 1 Residence	532
Mobile Patrol	127
L.P.I.A Search-Negative	54
Operation	319
Stop and Search-Negative	63
Ferocious Dog Complaint	35
W.O.A	19
Explosive Sweep (VIP)	154
3-1 Suspect	2
Demo	19
2-10	1

Shooting suspect	3
Armed robbery	1
Stabbing suspect	1
Bomb threat	3
Murder suspect- negative	1
Fixed penalties	3
Suspicious death	1
7-1 suspects	7
Foot patrol	1
Causing harm	1
Plate checks	28
Name checks	62
Missing person- positive	1
Missing person-negative	1
Arrests	156
Total	2648

Armory

For the period in review, the Armory played a pivotal role in maintaining the readiness and effectiveness of the Force by managing weapons issuance, maintenance, training, and custodial responsibilities. The following table outlines the Armory's productivity:

Armory Productivity Table	Total
Issuance of weapons	28,800
Return of Weapons	28,800
Servicing/Repairs of weapons	1,800
Firearms Training	2,000
Safe Custody In	420
Safe Custody Out	150
Confiscated Firearms	357
Temporary/Personal Issue	350
Inspected Firearms	1,800
Patrols/Visits	24
Weapons Destroyed	-
Total	64,501

S.W.A.T.

For the period in review, the security detail entrusted with protective duties for various high-profile locations and dignitaries demonstrated a steadfast commitment to safeguarding key assets and individuals. The following breakdown provides insights into the extent of their responsibilities:

Service Calls

During the period under review, law enforcement agencies responded to a variety of calls for service across different divisions, reflecting the dynamic nature of their operational responsibilities. The following breakdown sheds light on the distribution of these calls:

SWAT, Unit/Guard Productivity Table	Total		
Protective duties Prime Minister Residence	1092		
Protective duties Deputy Prime Minister Residence	1092		
Protective duties US Embassy	1092		
Outpost Visits	728		
Patrols	436		
Field Check			
Search Warrants	59		
Escorts	18		
Funeral	15		
Other Ceremonial duties	3		
Operations	165		
Total	5781		

Calls for Service by Division	Total
Operation	319
Police Control Room	17
D.E.U	71
ATU	95
Alpha November Foxtrot	7
Cease fire	63
ISD	2
Mobile	6
Carmichael	11
CIB	11
CID	17
TPU	1
Fox Hill	1
Southeastern	4
SWAT	30
Anti-gang	13
Elizabeth Estates	1
Southern	2
Paradise Island	1
SIB	2
Ops	26
Total	700

Anti-Terrorism Productivity

For the period under review, the Anti-Terrorism unit remained vigilant and proactive in its efforts to mitigate potential threats and safeguard critical infrastructure and public spaces against terrorist activities. The following breakdown illuminates the breadth of their operational endeavors:

Anti-Terrorism Productivity Table	Total
Security Sweeps Senate, Cabinet & House of Assembly	77
Vehicle debugging & Security Sweep	878
Official Residence	248
Advance Security Sweeps & Dives	597
Air & Sea Port Checks	464
Magazine Checks (Explosive Items)	45
Plant Nurseries / Chemical Centers	51
Beaches	524
Mosque	20
Immigration Detention Center	24
Bahamas Maritime	35
Gated Communities with water access	349
Bomb Threats	10
Volatile Substance incident/ Escorts	13
Lectures / Briefing	309
Explosives / Fire Work Inspection	48
Diplomatic Embassy's	213
Historic Sites	349
Hotels and Motels	423
PAHO visits	30
Total	4,707

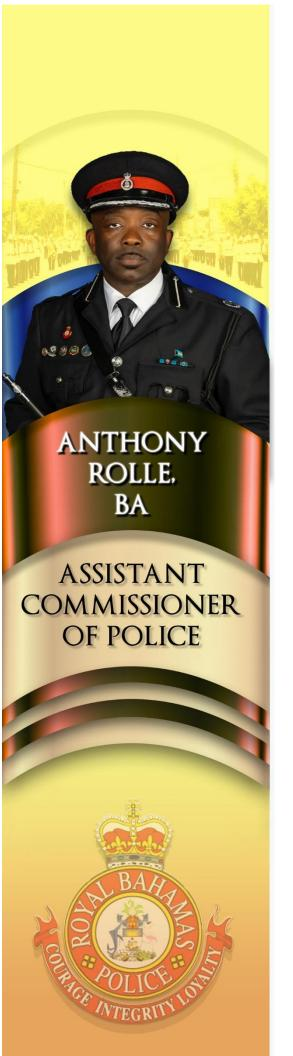
Productivity Loss

For the period in review, the Division recorded a total of 1600 certified sick days at a productivity loss of \$212,052.00

Training

For the period in review officers attached to the Division attended the following training courses and seminars as outlined in following table.

In-house Training	
Number of Officers Trained	
Firearm Training	16
Agility	11
Bite work	11
Drug Detection	27
Bonding/ Walking	9
Obedience	15
Retrieves	15
Imprinting	7
JCET	12
Prison Tactical Team	18
Turks & Caicos Silver Command	10
British Army Leadership Course (10
Turks and Caicos)	
U.A.E. Training	12
Stop & Search Training (Mobile)	40
Total	213



Remit of assistant commissioner

URBAN RENEWAL

Urban Renewal Division



Mr. Darvy Pratt Chief Superintendent of Police O/C Urban Renewal Division

The daily operation of the Division is headed by Chief Superintendent Darvy Pratt, who is assisted by 2 Inspectors, 11 Sergeants, 5 Corporals and 3 Constables.

Police Activity

For the period in review, the Urban Renewal Centers spearheaded and participated in 9,026 initiatives geared towards preventing crime, allaying the fear of crime and bolstering Public confidence throughout our communities. The table below gives a further breakdown of the initiatives.

- Number of Community Walkabouts: 74
- Number of Mobile Patrols: 689
- Number of School Visits: 950
- Number of Business Visits: 2,665
- Number of Neighborhood Visits: 3,872
- Number of Senior Visits: 129
- Number of Church Visits: 121
- Number of Community Relations Outreach: 63
- Number of Community Meetings: 23
- Number of Neighborhood Watch Group Initiatives:45
- Number of Government Building Checks: 293
- Children Home Visits: 28
- Number of speaking engagements at schools: 19
- Youth Interactions: 85

Productivity Loss

For the period in review, the Division recorded 293 certified sick days at a productivity loss of \$40,792.00.

Training

For the period in review, officers attached to the Division attended the following training courses and seminars as outlined in the following table.

Course/Seminar	Number of Officers Trained
Wildlife Fire Fighting	1
Security Intelligence Branch Course	2
Total	3

Social Events

In an effort to create synergy and build camaraderie among all staff members, the Division hosted the following social events during the period.

• Christmas Party

Police Reserve Division



Mr. Rodney Williams Chief Superintendent of Police O/C Police Reserves Division

The daily operation of the Police Reserves Division is headed by Chief Superintendent Rodney Williams, who is assisted by 1 Superintendent, 1 Sr. R/ACP, 1 R/ACP, 6 R/Chief Superintendents, 55 R/Superintendents, 63 R/Assistant Superintendents, 100 R/Inspectors, 309 R/Sergeants, 308 R/Corporals, 266 R/Constables and 1 Civilian.

Retirements, Resignations, Re-engagements and Dismissals

For the period in review, the following officers retired or resigned from the Royal Bahamas Police Force:

- R/Insp Stephen Plakairs
 - RC 716 Shawn Butler
 - RC 942 Vandette Smith
 - RC 1091 Leonard Curry

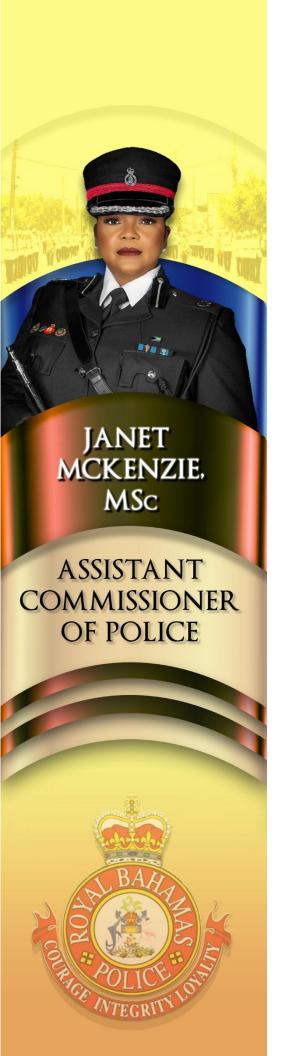
Enlistment

A total of 109 persons were selected from among the hundreds as Reserve Recruits who commenced training in March 2023, after 3 months of vigorous, grueling practical and theoretical training. Additionally, 67 Retired Officers from the Ranks of Chief Superintendent to Constable were enlisted and posted throughout New Providence, Grand Bahama and Family Islands.

Social Events

In an effort to create synergy and build camaraderie among all staff members, the Division hosted the following social events during the period.

- Fun-Run-Walk
- Church Service



Remit of assistant commissioner

HUMAN RESOURCES

Human Resources Division



The daily operation of the Human Resources Division is headed by Superintendent Laura Stuart, who is assisted by 1 Superintendent, 2 Sergeants and 13 Civilians.

There is a total of 2698 full-time officers in the organization. The following table provides further details.

Mrs. Laura Stuart, MA Chief Superintendent of Police Director of Human Resources

Royal Bahamas Police Force	New Providence		Grand Bahama and Northern Bahamas		Family Islands District		Total By Gender		Strength of RBPF
Manpower	Male	Female	Male	Female	Male	Female	Male	Female	Grand Total
Commissioner	1	-							1
Deputy Commissioner	1	-					1	•	1
Sr. Assistant Commissioner	-	-	-	-	-	-	-	-	-
Assistant Commissioner	5	1	1	-	-	-	6	1	7
Chief Superintendent	28	7	6	1	1	•	35	8	43
Superintendent	36	12	15	3	6	1	57	16	73
Assistant Superintendent	69	29	15	4	14	1	98	34	132
Inspector	121	42	22	7	16	6	159	55	214
Sergeant	388	128	104	39	48	14	542	184	726
Corporal	296	85	67	24	44	9	407	115	522
Constable	338	106	78	22	23	10	440	138	578
Local Constable	6	2	-	-	2	-	8	2	10
Recruit Constable	239	80	40	26	6	1	285	107	392
Total	1528	492	348	126	160	42	2039	660	2699

Attrition by Gender and Rank

	Attrition	by Gender	Total	
Attrition	Males	Females		
Retired	47	21	68	
Resigned	13	9	22	
Dismissed				
Deceased	3	-	3	
Interdiction/Administrative Leave				
AWOL	1	-	1	
Total	64	30	94	
	Attritio	n by Rank		
Attrition			Total	
	Males	Females		
Commissioner				
Deputy Commissioner				
Sr. Assistant Commissioner				
Assistant Commissioner	1	-	1	
Chief Superintendent	7	3	10	
Superintendent	5	1	6	
Assistant Superintendent	5	-	5	
Inspector	2	-	2	
Sergeant	17	9	26	
Corporal	13	7	20	
Constable	11	5	16	
Local Constable	1	1	2	
Recruit Constable	1	-	1	
Civilian	1	4	5	
Total	64	30	94	

Productivity Loss

For the period in review, the Division recorded a total of 60 certified sick days at a productivity loss of \$11,590.00.

Social Events

In an effort to create synergy and build camaraderie among all staff members, the Division hosted the following social events during the period.

• Christmas Social at Warwick Hotel.



The daily operation of this Section is headed by W/Insp Germaine Pratt, who is assisted by 1 Sergeant, 1 R/Inspector and 1 R/ Sergeant.

Police Activity

For the period in review, the section continues to offer knowledgeable, professional and confidential service to our internal and external customers through effective communication, compassion and a genuine desire to meet and exceed their expectations. The table below gives further details on activities attended to for 2023.

Medical Approval	1
Follow- Up Appointment	2
Salary Adjustments	2,754
Death Benefit Payout	12
Death Benefit – Officer's Dependent	13
Death Benefit Active	2
Death Benefit Retiree	8
Death Claim Submission	11
Death Payout Pending	2
Colina Outstanding Requirements- Follow Ups	156
Consultations	1,351
Retiree Premium Payments Collected (6 months)	\$725,588.72

Activity Description	Number
Number of New Enrollments (Active)	118
Number of New Enrollments (Reserve)	160
Number of Single Coverage (Active)	756
Number of Family Coverage (Active)	1996
Number of Single Coverage (Retirees)	287
Number of Family Coverage (Retirees)	123
Number of Life Coverage Only (Retirees)	6
Number of Reserve Coverage	1132
Member ID Cards Issued	332
Member ID Cards Ordered	285
Dependent Adjustments (Newborn/ Spouse)	197
Beneficiary Update	448
Student Update	195
Unified Portal Verification	52
EFT Forms Verification	11
Industrial Accident Benefit Conversion	1
Medical Claim	29
Retiree Premium- Update	15
Medical Claim Reimbursements Check Issued	202
Rating Letter	1
Airlift	5
Medical Referral	13
Presentations	
Police Training College (Recruits)	
Grand Bahama (Recruits)	
Police Training College (Reserves)	
Mobile Division	
Pay Office (Nassau)	
Interpol	
Pay Office (Grand Bahama)	
Fire Division	16
Grand Bahama	
Staff Association Office	
Canteen	
Computer Center	
Central Intelligence Bureau	
Human Resources	
Research and Planning (Productivity)	
Business License	
Dura Land Carlot I and	

Productivity Loss

For the period in review, the Section recorded a total of 93 certified sick days at productivity loss of \$11,758.00.

Domestic Violence Task force Unit

The daily operation of the Domestic Violence Task Force Unit is headed by Assistant Superintendent Kendra Whyms, who is assisted by 1 Sergeant and 3 Constables.

Sick Reports, Welfare, and Productivity Loss

For the period in review, the Division recorded 64 certified sick days at a productivity loss of \$.7, 357.00.

Training

For the period in review, officers attached to the Division attended the following training courses and seminars as outlined in table6. The table also highlights in-house training conducted by the Division.

Course/Seminar	Number of Officers Trained
Gender Based Violence & Domestic Violence	1
Gender Analysis of Prevalence and Administrative Data on Violence against Women and Children	4
Total	1
In-house Training	
Gender Analysis Of Prevalence & Administration Data On Violence Against Women & Girls	3
Case File Preparation	3
Domestic Violence Act (Protection Order)	3
Abuse (The Crisis Center)	3
Partnership with the Judicial System	3
Lynda Virgill (Protection Order)	3
Total	24

Social Events

In an effort to create synergy and build camaraderie among all staff members, during the period in review the Division hosted a total of **7** social events for the year 2023.

Matters presently under review

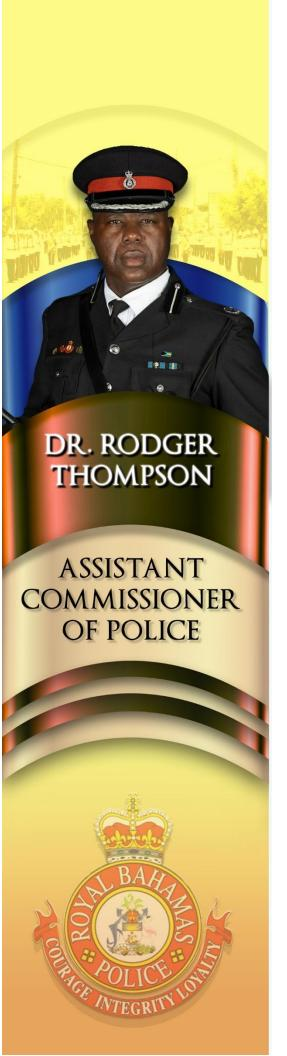
For the period in review, the Domestic Violence Task Force Unit reviewed matters via AS400 system and referred matters of domestic violence, assault, causing harm, threats of harm, threats of death, harassment and annoying phone calls.

Domestic	Assault/Deadly Weapon	Treats of Death	Threats of Harm	Causing Harm	Rape	Assistance
60	20	57	45	120	1	30
Assault	Attempted Suicide	Grievous Harm	Harassment	Walk-Ins	Referrals	Follow Ups

250	1	2	43	55	60	1000
	TOTAL: 1,744					

Referred for Housing, Protection Order and Counselling for the period in review

Protection Orders	170				
Counselling(Bahamas Crisis Center)	400				
Housing (Social Services)	230				
TOTAL: 800					



Remit of assistant commissioner

LEGAL AFFAIRS

Police Legal Division

The daily operation of the Police Legal Division is headed by Assistant Commissioner of Police, Rodger Thompson, who is assisted by 3 Inspectors, 1 Sergeant, 1 Constable, 1 Police Reserve and 1 Civilian.

Police Activity

The Division provides advisory services to various entities, including the Commissioner of Police, the Senior Management Team, the Attorney General's Office, and the Police Human Resource Department, on a range of legal matters. The following table summarizes the types of cases and requests handled by the Legal Office during the review period:

- Request Legal Advice: 16 cases
 Writ of Summons: 18 cases
 Bail Revocation: 15 cases
 Complaints: 8 cases
 Memorandum: 6 cases
 Notice of Appeal: 5 cases
 Request for Assistance: 5 cases
- Request for Assistance: 5 casesStatement of Claim: 4 casesRequest for Legal Fees: 2 cases
- Letter Requesting Legal Assistance (US MLAT): 1 case
- Application for Deputy Provost Marshall: 4 cases
- Traffic Accident: 2 cases
- Return of Seized Vehicle: 1 case
 Request for Audio Recording: 1 case
 Request for Financial Information: 1 case
- Human Smuggling: 1 caseLetter to COP: 1 case
- Notice of Writ of Habeas Corpus: 1 case
- Invoice for Professional Services Rendered: 1 case
- USA Injunction for Protection: 1 caseNon-Disclosure Agreement: 1 case
- Inter-Office Memo: 1 case
- Notice of Change of Attorney: 1 case
- Letter: Personal Injury Settlement Proposal: 1 case

Sick Report, Welfare and Productivity Loss

For the period in review, the Division recorded 32 certified sick days at a productivity loss of \$3,770.

Training

For the period in review, officers attached to the Division attended the following training courses and seminars in the table below:

Course/Seminars	Number of Officers
Homeland Security Investigations: International Controlled Delivery	2
Crypto Currency Training at Atlantis	1
Cannabis Compendium	3
Forensic Financial Investigation Training	1
Interpol E-evidence Programme for Prosecution Online Training Course	

	1			
Total	7			
In-house Training				
Men's Self - Empowerment Seminar	1			
Total	1			

Social Events

In an effort to create synergy and build camaraderie among all staff members, the Division hosted the following social events during the period.

- Birthday Celebration for Reserve ASP Henry Farrington
- Birthday Celebration for Mrs. Helen Josey
- Birthday Celebration for Chief Superintendent Dr. Rodger Thompson
- Birthday Celebration for W/ Sgt. 3272 Gibson and PC 4535 Bevans
- The Legal Office Day Away
- Birthday Celebration for W/Cpl. 1591Rahming
- Christmas Party
- Police Legal Office End of Year Luncheon



The daily operation of the Fox Hill Division is headed by Chief Superintendent Eugene Strachan, who is assisted by 1 Superintendent, 3 Assistant Superintendents, 2 Inspectors, 3 Sergeants, 3 Corporals and 20 Constables.

Police Activity

For the period in review, the Division arrested 214 persons for various criminal offences. This figure represents a decrease of 17% over 2022 when 258 persons were arrested. As a result, 90 persons were charged and placed before the courts. The table below gives further details on persons arrested, and persons charged.

	Age Group and Gender				Total By Gender		Total
	M	lales	Fema	ales	All Males	All	Males &
	Adult	Juvenile	Adult	Juvenile	All Males	Females	Females
Arrest	186	1	26	1	187	27	214
Charge	69	2	18	1	71	19	90

Traffic

During the period, the Division conducted 45 road checks and 610 Fixed Penalty Notices were issued to motorists for various traffic infractions.

Traffic Accidents	W/O Due Care & Attention	Total Accidents	Total Notices of Intended Prosecution Served
No Injuries	72	72	144
Hit & Run	7	7	7
Total	79	79	151

Productivity Loss

For the period in review, the Division recorded 1,198 certified sick days at a productivity loss of \$164,630.00.

Social Events

In an effort to create synergy and build camaraderie among all staff members, the Division hosted the following social events during the period.

- Christmas Party
- Domino Tournament





Eastern Division



The daily operation of the Eastern Division is headed by Assistant Commissioner Damien Robinson, who is assisted by 1 Superintendent, 3 Assistant Superintendents, 4 Inspectors, 5 Sergeants, 7 Corporals, 18 Constables, and 2 Civilians.

Police Activity

For the period in review, the Division arrested 214 persons for various criminal offence. This figure represents a decrease of 21% over 2022 when 270 persons were arrested. As a result, 114 persons were charged and placed before the courts. The following table below gives further details on persons arrested and charged.

Mr. Damien Robinson Assistant Commissioner of Police O/C Eastern Division

	Age Group and Gender				Total By Gender		Total
	M	lales	Females		All Males	All	Males &
	Adult	Juvenile	Adult	Juvenile		Females	Females
Arrest	163	4	44	3	167	47	214
Charge	82	5	24	3	87	27	114

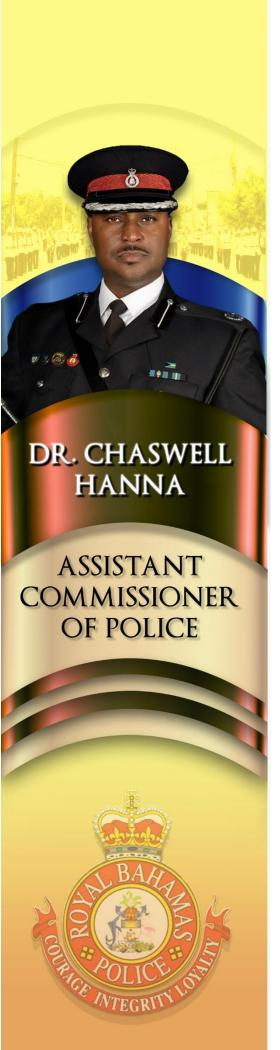
Traffic

During the period, the Division investigated 78 traffic accidents. Additionally, 143 notices of intended prosecution were served on motorists. The table below givers further details on traffic accidents for 2023.

Traffic Accidents	Total Accidents	Total Notices of Intended Prosecution Served	Total Fixed Penalty Notices
No Injuries	50	99	
Minor Injuries	17	33	535
Hit & Run	11	11	555
Total	78	143	

Productivity Loss

For the period in review, the Division recorded 1,998 certified sick days at a productivity loss of \$243,740.00.



Remit of assistant commissioner

SCHOOL BASED POLICING & TRAINING

Police Training College

The daily operation of the Police Training College is headed by Superintendent Audley Peters, who is assisted by 1 Superintendent, 2 Assistant Superintendents, 2 Inspectors, 14 Sergeants, 4 Corporals, 11 Constables and 3 Civilians.

Police Activity

For the period in review, the sick bay recorded the following activities:

Sick Bay Activity	Amount
Number of Persons Seen by the Force Doctor	1185
Number of Persons Seen for Reengagement	416
Number of Recruit seen by Force Doctor	190
Number of Pending Reengagements	572
Number of Blood Pressure Checks	1068
Number of Glucose Checks	76
Number of Dressing Change	13
Number of Drug Screening Specimen Collected	925
Number of Electrocardiogram Conducted	0
Number of Officers involved in Industrials	173
Numbers of Officers hospitalized	41
Numbers of Welfare Check	808
Number of Clinical Calls	420
Number of Funerals/ Functions	56
Number of/on Calls Between 7a.m 4:59 p.m.	336
Number of /on Calls Between 5 p.m. – 6:59 a.m.	618
In-Service Seminars/ Workshops	20

Recruitment Section

For the period in review, the recruitment section recorded the following activities:

Recruitment	Amount
Applications Received	27
Recruitment enquiry (walk in)	0
Candidates update	0
AS400 Checks (New Applications)	380
Entrance Exams (New Providence)	1270
Psychological Screening	0
Physical Assessment	289
Interviews	236
Medical	255
Vetting	133

Cadet Corps Programme

For the period in review, the cadet corps programme recorded the following activities:

Cadet Corps Programme	# Cadets	Collective Hours Worked
January 2023		206
February 2023		418
March 2023		3430
April 2023	95	3560
May 2023		4160
June 2023		4160
July 2023		4016
August 2023		Break
September 2023		3750
October 2023		3750
November 2023		4160
December		3120
Total		34,730

Productivity Loss

For the period in review, the Division recorded 133 certified sick days at a productivity loss of \$16,722.00.

Training

For the period in review, officers attached to the Division attended the following training courses and seminars as outlined in table 7. The table also highlights in-house training conducted by the Division.

Table 7

Course/Seminar	Number of Officers Trained
Fire Appliance/Driving Course	10
SIB VIP Protection Course	50
AS400 Supervisory Training	1
As400- Basic Refresher (CDU)	28
Statement Taking & Report Writing Elizabeth Estates	9
Role & Responsibility of Security Officers –Commonwealth Bank/Wemco	15
As400- Basic Training	7

VIP Protection Course (Multi Agency)	45				
Traffic Cyclist Course	25				
Defensive Driving (Trucks) Saturation Patrol July 2023	50				
BahWEN Environmental Planning and Protection	38				
Defensive Driving (Trucks) Bah-Wen	12				
Tactical Course (SWAT) Prison Officers	10				
School Resource Officers Course	27				
Defensive Driving (Trucks) August 2023	20				
Defensive Driving September 2023	14				
Firearms Instructors Course	10				
Firearms Armour's Course	21				
CBSI Content Creator Course	16				
CBSI Site Administrators Course	3				
Fraud Investigation and Money Laundering	10				
Firearms Instructors Course	10				
Defensive Driving (Trucks) October 2023	2				
Defensive Driving (Trucks) November 2023	16				
AS400	2				
Firearms	30				
Total	481				
In-house Training					
A, B & C Squads 2023	104				
D Squad 2023	34				
A, B & C Squad Reserves 2023	116				
Total	254				

Southern Division



Munroe, who is assisted by 1 Superintendent, 3 Assistant Superintendents, 4 Inspectors, 4 Sergeants, 2 Corporals, 16 Constables and 1 Civilian.

Police Activity

For the period in review, the Division arrested 200 persons for various criminal offences. This figure represents an increase of 52% over 2022, when 132 persons were arrested. As a result, 132 persons were charged and placed before the courts. The following table gives further details on persons arrested and charged.

The daily operation of the Southern Division is headed by Chief Superintendent Antonio

Mr. Antonio Munroe, BA Chief Superintendent of Police O/C Southern Division

	Age Group and Gender				Total By Gender		Total
	Males		Females		All Males	All	Males &
	Adult	Juvenile	Adult	Juvenile		Females	Females
Arrest	134	16	39	11	150	50	200
Charge	98	16	11	7	114	18	132

Traffic

During the period, the Division conducted 178 road checks. Additionally, 1,651 fixed penalty notices were issued to motorists for various traffic infractions.

Traffic Accidents	W/O Due Care & Attention	Total Accidents	Total Notices of Intended Prosecution Served
No Injuries	41	41	86
Minor Injuries	6	6	10
Hit & Run	6	6	8
Total	53	53	104

Productivity Loss

The Division recorded a total of 998 certified sick days at a productivity loss of \$134,196.00.

Training

For the period in review, officers attached to the Division attended the following training courses and seminars as outlined in the following table.

Course/Seminar	Number of Officers Trained
Management & Leadership Training Course	1
School Resource Officer Training	1
Disability Seminar	1
Defensive Driving Course	3
Total	6
In-house Training	
Information needed to prove offences against the persons	25
Investigating Traffic Accidents and the Issuance of Fixed Penalties Importance of Making Proper Diary Entries	25
Money Management Domestic Violence	25
Fire Safety in the Workplace	25
Body Cam/CCTV Training	15
Quality Control in the AS400 System	28
Total	133



South Central Division



The daily operation of the South Central Division is headed by Assistant Commissioner Chaswell Hanna, who is assisted by 2 Superintendents, 1 Assistant Superintendent, 3 Inspectors, 1 Sergeant, 4 Corporals and 13 Constables.

Police Activity

For the period in review, the Division arrested 486 persons. This figure represents a decrease of 1% over 2022, when 489 persons were arrested. As a result, 299 persons were charged and placed before the courts. The following table gives further details on persons arrested and persons charged.

Dr. Chaswell Hanna, PhD Assistant Commissioner of Police O/C South Central Division

	Age Group and Gender				Total By Gender		Total
	Males Females		All Males	All	Males &		
	Adult	Juvenile	Adult	Juvenile		Females	Females
Arrest	381	47	54	4	428	58	486
Charge	224	28	43	4	252	47	299

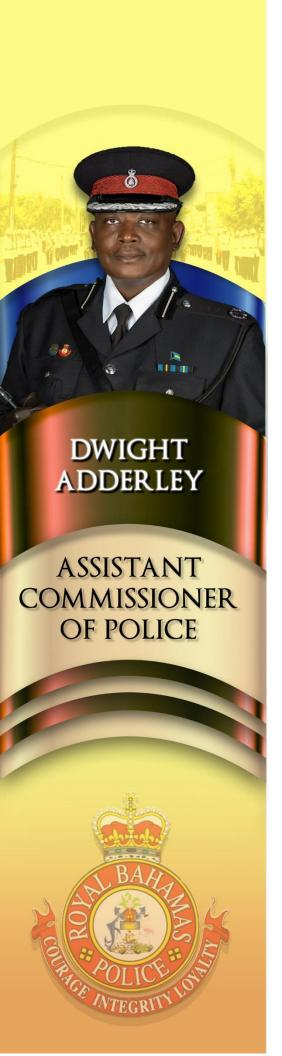
Traffic

During the period in review, the Division conducted numerous road checks and issued 18 fixed penalties notices. The table below gives further details on traffic accidents for the period under review.

Traffic Accidents	Speed Factor	Alcohol or Drug Factor	W/O Due Care & Attention	Mechanical Failure	Total Accidents	Total Notices of Intended Prosecution
No Injuries	54		66		120	240
Minor Injuries	14		16		30	62
Serious Injuries	0					
Fatalities	0					
Hit & Run	34		16		50	30
Total	102		98		200	332

Productivity Loss

The Division recorded a total of 1,378 certified sick days at a productivity loss of \$171,917.00.



Remit of assistant commissioner

INTELLIGENCE

Security & Intelligence Branch

The daily operation of the Security and Intelligence Branch is headed by Assistant Commissioner Dwight Adderley, who is assisted by 1 Chief Superintendent, 6 Superintendents, 4 Assistant Superintendents, 24 Inspectors, 34 Sergeants, 26 Corporals, and 10 Constables.

Police Activity

For the period in review, the Branch is charged with a range of responsibilities, including vetting for other law enforcement organizations. The table below gives details for Criminal Intelligence vetting.

	Security Vetting Received				Gender			
	Category		Vetting Type				Total	
Agency/Department	Positive Received	Normal Received	Employment Enquiries	Criminal Background Enquiries	Males	Females	Vetting	
Government Service	469	1098	2632	1326	1668	2398	428	
	Local Law Enforcement							
Royal Bahamas Police Force	471	27	586	19	379	226	498	
Royal Bahamas Defense Force	357	15	360	12	246	128	386	
Bahamas Customs Department	21	5	21	5	9	17	26	
Department of Immigration	52	84	49	84	67	66	136	
Bahamas Department of Corrections	208	-	208	22	121	82	191	
Permits and Licensing								
Security Companies & Employees	83	673	678	88	540	212	756	
Bahamas Gaming Board		705	705	-	292	552	670	
Firearm Permits	500			437	136	37	500	
External Agencies								
Regional Law Enforcement	17	-	-	17	17	-	17	
International Law Enforcement	-	-	-	-	-	-	-	
Other	=	2488	235	2698	1551	1211	2933	
Total	2178	5095	5474	4708	5026	2554	6541	

	Security Vetting Returns						
Agency/Department Completed	Positive Vetting Completed	Normal Vetting Completed	Employment Enquiries Completed	Criminal Background Enquiries Completed	Employment Enquiries Pending	Criminal Background Enquiries Pending	Total Vetting
Government Service	200	2436	2605	375	-	-	2980

Royal Bahamas Police Force	188	8	192	-	-	-	192
Royal Bahamas Defense Force	343	-	343	-	-	-	343
Bahamas Customs Department	127	2	129	-	-	-	129
Department of Immigration	351	2	353	-	-	-	353
Bahamas Department of Corrections	32	2	34	-	-	-	34
Security Companies & Employees	108	807	842	91	2	-	941
Bahamas Gaming Board	33	519	492	-	-	-	519
Other	1	3532	256	2718	-	-	2843
Total	1383	7308	5246	3184	2	-	7504

Completed Intelligence Report and Advisories

SIB Weekly Intelligence Briefs: 53
SIB Monthly Intelligence Briefs: 12
Weekly Productivity Report: 53
Monthly Productivity Report: 12
Mid-Year Productivity Report: 1
Annual Productivity Report: 1

Productivity Loss

For the period in review, the Division recorded a total of 1,405 certified sick days at a productivity loss of \$187,913.00.

Training

For the period in review, the following officers were engaged in the following training exercises and lectures.

Course/Seminar	Number of Officers
SIB VIP Protection Course 16.05.23-01.06.23	45
Total	45
In-House Training	
My Gateway Digitization Training	3
Security And Intelligence Branch Course (2 Weeks) 02.12.23-13.12.23	15
Productivity Report/Intel Brief (Nov-Dec 23)	2
Total	20