

# **Table of Contents**

Nationwide Crime Analysis 2022 vs 2021 1
Nationwide Crime Statistics 2022 vs 2021
Murder
Sexual Offences
Armed Robbery
Housebreakings13
Stolen Vehicles
New Providence District Reported Crime Statistcs 2022 vs 2021
New Providence District Divisional Breakdown
Grand Bahama & Northern Bahamas District Reported Crime Statistics 2022 vs 202118
Grand Bahama & Northern Bahamas District Divisional Breakdown 19
Family Islands District Reported Crime Statistics 2022 vs 2021
Family Islands Divisional Breakdown Divisional Breakdown
Cybercrime
Crime Scene Investigations
Illegal Firearm Discovery and Seizure Demographics 2022
Dangerous Drugs Discovery, Seizures and Arrests 2022
Missing Persons
Other Police Activities
Complaints Against Police Officers
Fire Calls
Miscellaneous Incidents
Domestic Related Cases
Police Involved Shootings
Suicide Incidents
Drowning Incidents
Sudden Death – Natural Causes
Financial Crimes
Immigration Violations
Trafficking in Persons

Traffic Incidents	
Training	

#### Nationwide Crime Analysis 2022 vs 2021

Preliminary figures for 2022 indicate that major crimes decreased by 2% with 3,979 cases, compared to 4,081 in 2021. There were regional decreases in Grand Bahama and the Northern Bahamas and the Family Islands District at rates of 19% and 3% respectively, compared to 2021. The rate of crime in New Providence remain unchanged when compared to 2021.

Crimes against the property decreased by 9% with 2,907 incidents, compared to 3,211 in 2021. Notably, there were regional decreases in crimes against the property across the board for 2022 at rates of 7% in New Providence, 26% in Grand Bahama and 4% in the Family Islands. Crimes against the person increased by 23%, with 1,072 incidents, compared to 870 in 2021. There were regional increases at rates of 23% in New Providence, 29% in Grand Bahama and 4% in the Family Islands.

**Homicides** increased by 8% with 128 incidents, compared to 119 in 2021. There were 113 murders in New Providence, 12 in Grand Bahama and 3 in the Family Islands District, with an overall solvency rate of 69%. Victims between the ages of 18 and 35 represent 64% of all homicides. Retaliation, gang, drugs and conflict were the most common motives for murder, representing 76% collectively. Based on preliminary figures, homicides were more likely to occur on a Saturday than any other day of the week. Homicides were more prevalent in the **Southern**, **South-Central** and **Southwestern Divisions**, accounting for 52% of the overall total. Firearms were used in the commission of 117 homicides and fatal gunshot wounds remain the leading cause of death in these matters.

**Armed Robberies** increased by 34% with 555 incidents, compared to 415 in 2021. Armed robberies were more prevalent in the **Southwestern**, **Southeastern** and **Northeastern Divisions**, accounting for 48% of the overall total. Based on preliminary figures, armed robberies were more likely to occur on a Monday and Saturday than any other day of the week and these incidents peak between the hours of 5pm and 11pm. Most armed robberies occurred at business establishments, at the street level, and at residences respectively. Firearms continue to be the weapon of choice for the commission of armed robberies. Notably, there were 211 vehicles taken in the commission of armed robbery incidents for 2022. Thirty six percent of vehicles taken during armed robberies were recovered. Males represent the highest percentage of victims of armed robbery at 81%, compared to female victims at 19%.

**Robberies** increased by 29% with 124 incidents, compared to 96 in 2021. Robberies were more prevalent in the **Northeastern** and **South-Central Divisions**, accounting for 35% of the overall total. Based on preliminary figures, robberies were more likely to occur on a Friday and Saturday than any other day of the week and these incidents peak between the hours of 8am and 4pm. Males represent the highest percentage of victims at 67%, compared to female victims at 33%.

**Stolen vehicles** increased by 11% with 330 incidents, compared to 296 in 2021. **Nissans** were the most targeted vehicles of choice, representing 36% of all vehicles stolen. The Nissan Note and March were the predominant models stolen, while residences were the most targeted locations. Stolen vehicles were mostly reported in the **Southwestern Division**, accounting for 17% of the overall total. Thirty-three percent of all stolen vehicles in 2022 were recovered.

**Stealing from vehicles** decreased by 41% with 410 incidents, compared to 690 in 2021. The most frequent items stolen included cash, cellular phones, and vehicles. Nissan Notes were mostly targeted, with Honda Accords trending close behind. Based on preliminary figures, stealing from vehicles were more likely to occur on a Saturday and Sunday than any other day of the week. Stealing from vehicle cases were mostly reported in the **Southwestern** and **Northeastern Divisions**, accounting for 27% of recorded cases.

Housebreakings decreased by 3% with 507 incidents, compared to 522 in 2021. The New Providence District accounted for 345 or 68% of all housebreakings, most of which occurred in the Southwestern Division, accounting for 17% of all cases. Grand Bahama, including Abaco and Bimini, accounted for 73 or 14% of housebreakings, most of which occurred in Abaco and the Southwestern Divisions, accounting for 48 incidents. The Family Islands District accounted for 89 or 18%, most of which occurred in Eleuthera with 43 incidents.

**Shopbreakings** increased by 6% with 524 incidents, compared to 495 in 2021. The **New Providence District** accounted for 395 or 75% of all shopbreakings, most of which occurred in the **Northeastern Division**, accounting for 22% of all cases. **Grand Bahama**, including **Abaco and Bimini**, accounted for 74 or 14% of shopbreakings, most of which occurred in the **Central and Abaco Divisions**, accounting for 55% of all cases. The **Family Islands District** accounted for 55 or 10%, most of which occurred in Eleuthera with 20 incidents. Based on preliminary figures, shopbreakings were more likely to occur on a Monday than any other day of the week.

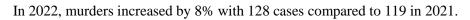
For the period in review, a total of 370 **firearms** and 5,506 rounds of ammunition were discovered and/or seized throughout the Commonwealth of The Bahamas. As a result, 190 persons were charged with possession of illegal firearms. Additionally, **ShotSpotter** detected a total of 656 gunshot incidents, consisting of 466 multiple shots, 159 single shots and 31 probable shot incidents, totaling 2,678 rounds discharged.

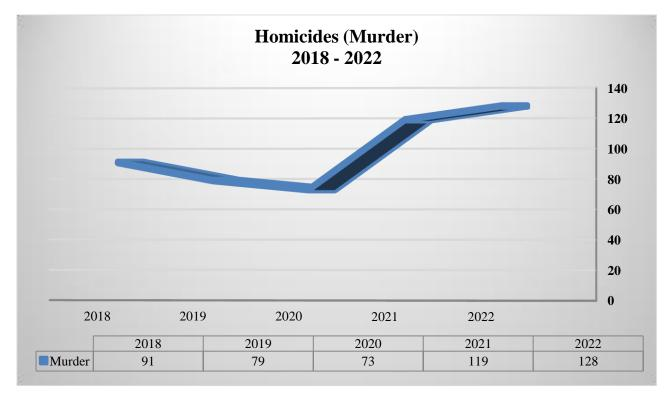
Notably, the officers of the Royal Bahamas Police Force conducted 25,200 field check patrols, 1,631 stop and search profiles, 1,110 road checks and 663 search warrants throughout the Commonwealth of The Bahamas. As a result of these efforts, 14,027 persons were arrested for various major and minor offences. Of this number, 10,112 persons were charged and placed before the Court, representing a 72% charge rate. This figure represents a 41% increase over 2021 when 7,157 persons charged. There were 3,735 court returns from the Magistrates Court including 2,094 convictions, 9 cases were discharged due to the defendant's death, 129 cases were acquitted at the end of trial, 1,073 cases were discharged by the court and 430 cases were withdrawn by the virtual complainant.

# Nationwide Crime Statistics All Bahamas - 2022 vs 2021

Crimes Against the Person	2022	2021	% CHANGE
Murder	128	119	8
Attempted Murder	47	43	9
Manslaughter	4	3	33
Rape	55	48	15
Attempted Rape	10	6	67
Unlawful Sexual Intercourse	139	125	11
Armed Robbery	555	415	34
Robbery	124	96	29
Attempted Robbery	10	15	-33
Sub-Total	1072	870	23
Crimes Against the Property	2022	2021	% CHANGE
Burglary	98	81	21
Housebreaking	507	522	-3
Shopbreaking	524	495	6
Stealing	1038	1127	-8
Stealing from Vehicle	410	690	-41
Stolen Vehicle	330	296	11
Sub-Total	2907	3211	-9
Total	3979	4081	-2

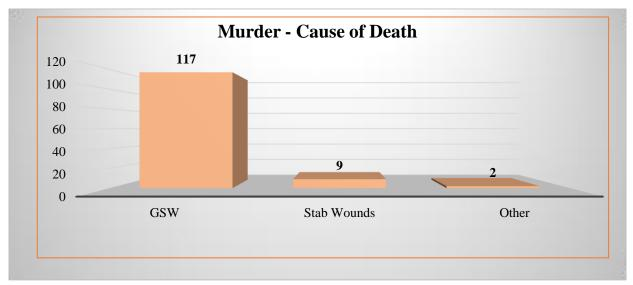
#### Murder

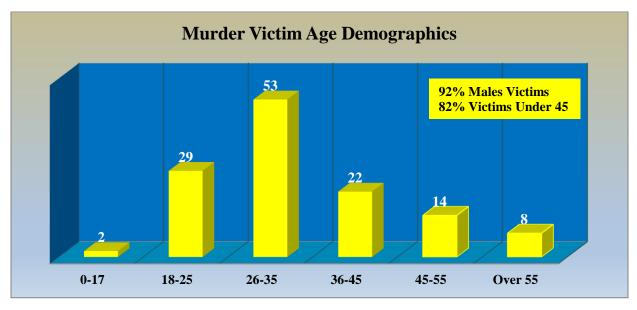






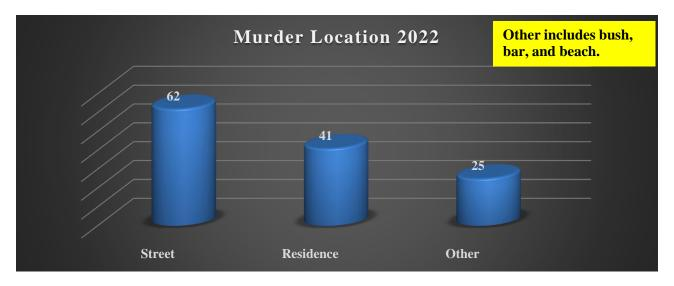








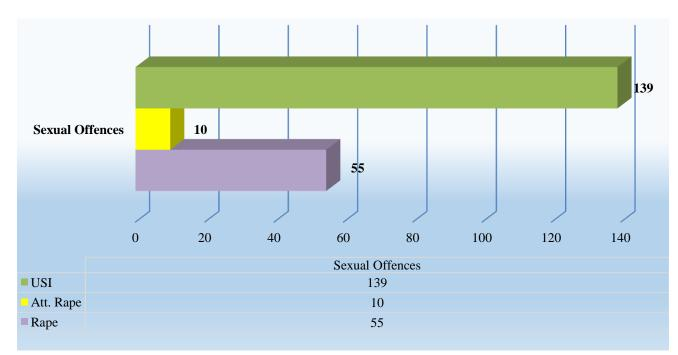
NB. More than one condition maybe true in the 1<sup>st</sup> three bars at the same time in the above table.

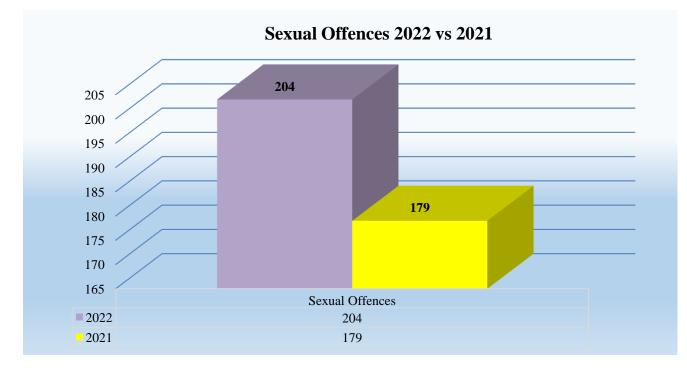


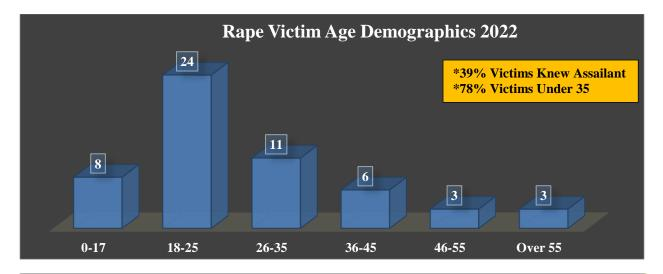


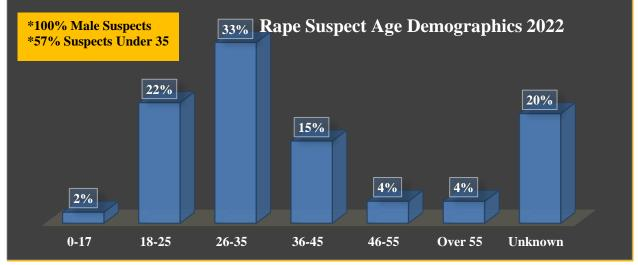
# **Sexual Offences**

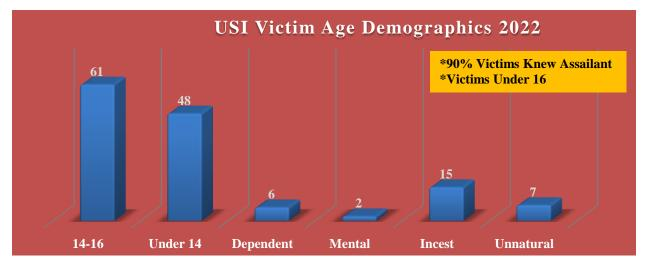
In 2022, reports of sexual offences increased by 14% with 204 cases, compared to 179 in 2021. These offences include rape, unlawful sexual intercourse and attempted rape. (N.B. Unlawful sexual intercourse includes incest).





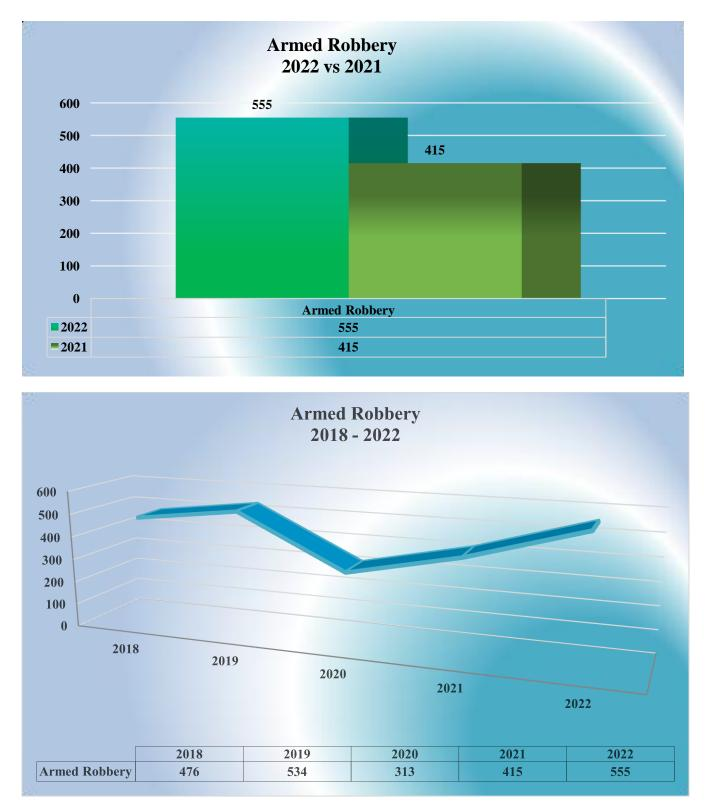


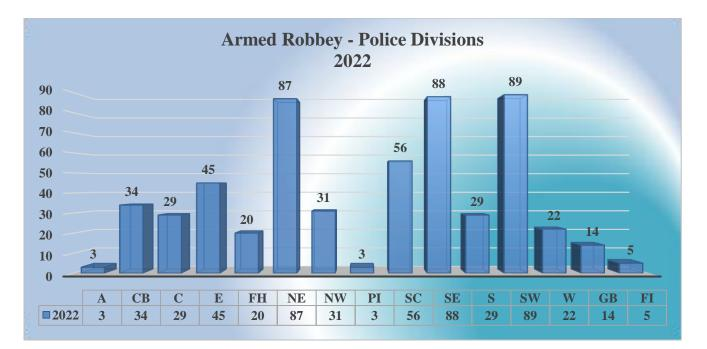


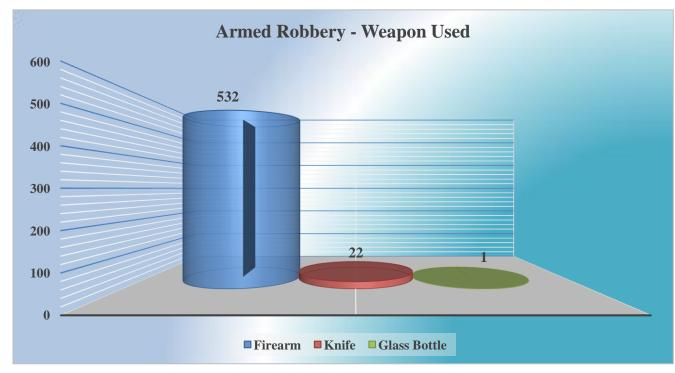


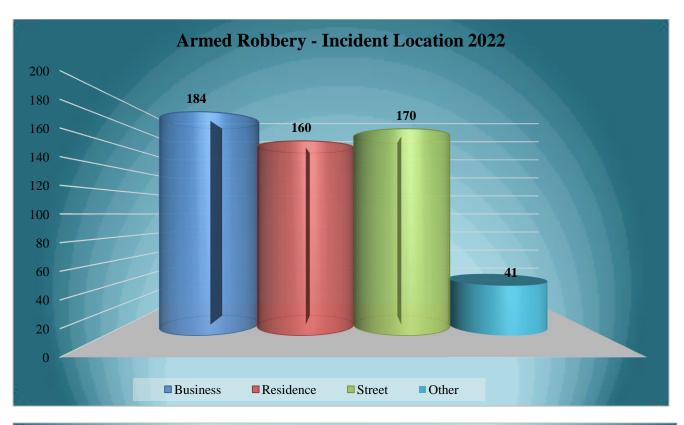
#### **Armed Robbery**

In 2022, armed robberies increased by 34% with 555 incidents, compared to 415 in 2021.

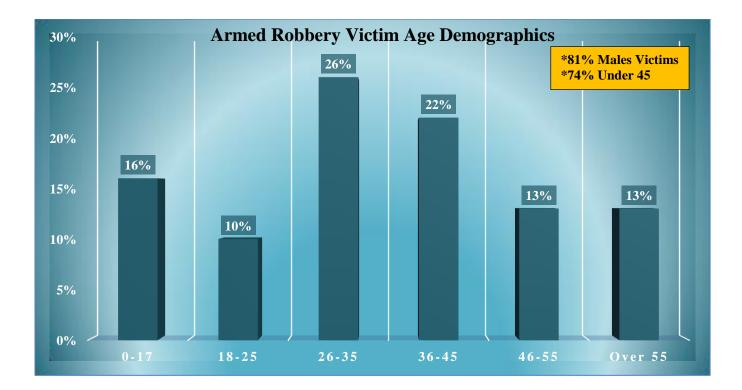


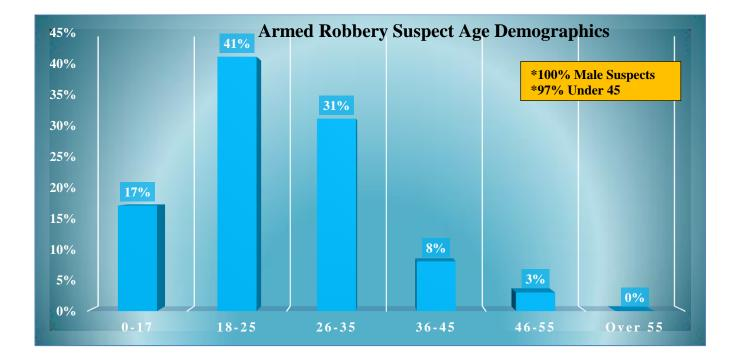




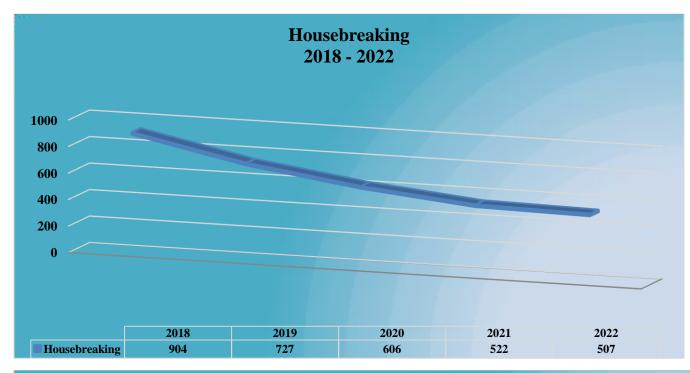




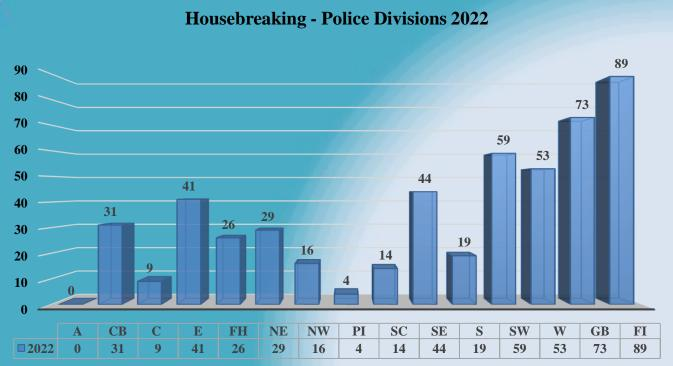




#### Housebreakings

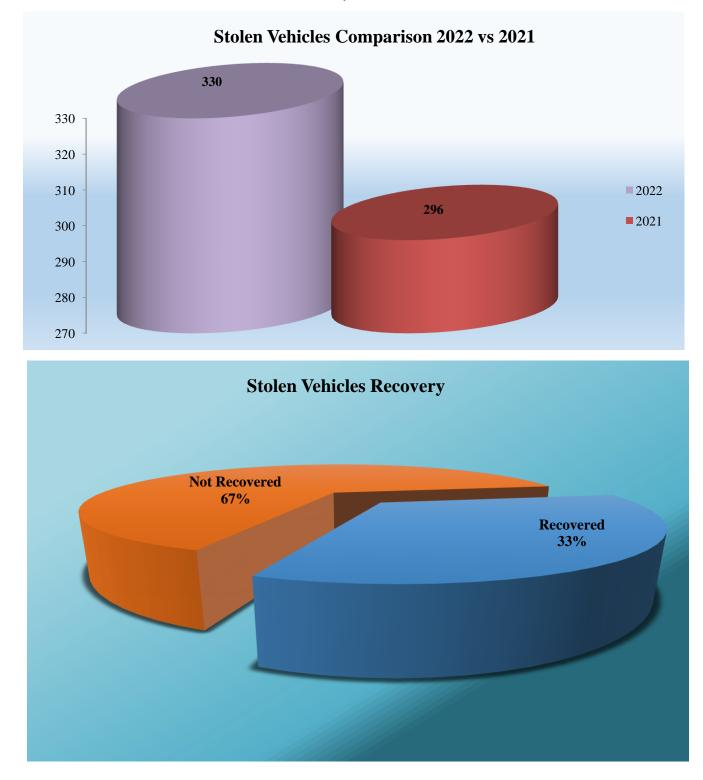


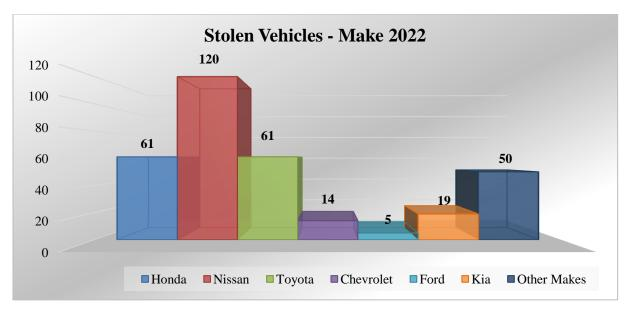
In 2022, housebreakings decreased by 3% with 507 incidents, compared to 522 in 2021.

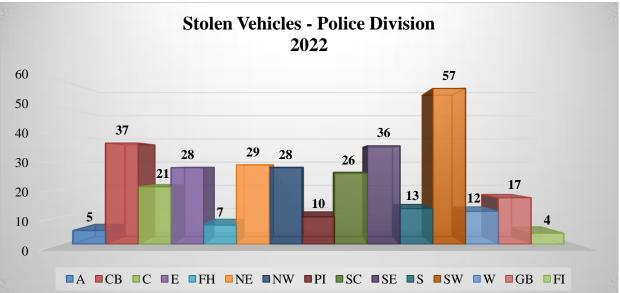


#### **Stolen Vehicles**

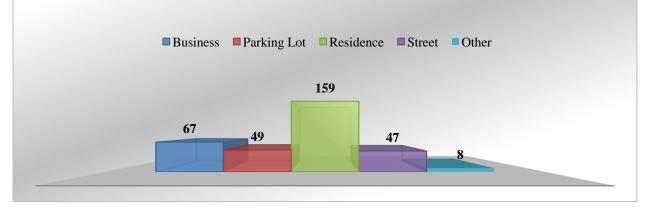
In 2022, stolen vehicles increased by 11% with 330 incidents, compared to 296 in 2021. One hundred and ten or 33% of vehicles stolen for the year were recovered.







# **Stolen Vehicles - Incident Location**



#### New Providence District Reported Crime Statistics 2022 vs 2021

Crimes Against the Person	2022	2021	% CHANGE
Murder	113	104	9
Attempted Murder	42	33	27
Manslaughter	3	3	0
Rape	37	40	-8
Attempted Rape	7	4	75
Unlawful Sexual Intercourse	99	92	8
Armed Robbery	536	407	32
Robbery	118	86	37
Attempted Robbery	10	13	-23
Sub-Total	965	782	23
Crimes Against the Property	2022	2021	% CHANGE
Burglary	75	63	19
Housebreaking	345	338	2
Shopbreaking	395	388	2
Stealing	812	804	1
Stealing from Vehicle	371	625	-41
Stolen Vehicle	309	266	16
Sub-Total	2307	2484	-7
Total	3272	3266	0

#### New Providence District Divisional Breakdown 2022

Crimes Against Person	A	СВ	С	E	FH	NE	NW	PI	SC	SE	S	SW	W	Total
Murder	0	2	3	3	2	12	6	1	20	18	24	21	1	113
Attempted Murder	0	0	2	2	4	5	3	0	6	4	10	5	1	42
Manslaughter	0	0	0	1	0	1	0	0	0	1	0	0	0	3
Rape	0	1	2	2	5	2	5	2	3	4	2	8	1	37
Attempted Rape	0	0	1	0	1	1	0	1	0	1	0	2	0	7
Unlawful Sex	1	0	5	6	2	13	7	0	14	23	12	13	3	99
Armed Robbery	3	34	29	45	20	87	31	3	56	88	29	89	22	536
Robbery	1	7	15	9	3	22	11	0	21	12	4	10	3	118
Attempted Robbery	0	0	1	1	0	0	0	0	0	4	3	1	0	10
Sub Total	5	44	58	69	37	143	63	7	120	155	84	149	31	965
Crimes Against Property	A	СВ	С	Е	FH	NE	NW	PI	SC	SE	S	SW	W	Total
Burglary	0	14	4	3	1	8	2	4	8	5	2	8	16	75
Housebreaking	0	31	9	41	26	29	16	4	14	44	19	59	53	345
Shop breaking	0	8	65	13	11	86	43	1	41	38	29	44	16	395
Stealing	8	48	59	90	45	66	39	36	59	116	40	159	47	812
Stealing from Vehicle	1	33	40	39	18	53	29	2	20	42	12	57	25	371
Stolen Vehicle	5	37	21	28	7	29	28	10	26	36	13	57	12	309
Sub Total	14	171	198	214	108	271	157	57	168	281	115	384	169	2307
TOTAL	19	215	256	283	145	414	220	64	288	436	199	533	200	3272

#### Grand Bahama and the Northern Bahamas District (Abaco & Bimini) Reported Crime Statistics 2022 vs 2021

Crimes Against the Person	2022	2021	% CHANGE
Murder	12	12	0
Attempted Murder	5	9	-44
Manslaughter	0	0	0
Rape	13	4	225
Attempted Rape	3	1	200
Unlawful Sexual Intercourse	29	21	38
Armed Robbery	14	5	180
Robbery	4	9	-56
Attempted Robbery	0	1	N/A
Sub-Total	80	62	29
Crimes Against the Property	2022	2021	%CHANGE
Burglary	16	5	220
Housebreaking	73	106	-31
Shopbreaking	74	53	40
Stealing	126	203	-38
Stealing from Vehicle	30	59	-49
Stolen Vehicle	17	26	-35
Sub-Total	336	452	-26
Total	416	514	-19

#### SW WE AB **Crimes Against the Person EMR** NE BI **Total** Murder Attempted Murder Manslaughter Rape Attempted Rape Unlawful Sex Armed Robbery Robbery Attempted Robbery **Sub Total Crimes Against the EMR** NE SW WE AB BI Total **Property** Burglary Housebreaking Shopbreaking Stealing Stealing from Vehicle Stolen Vehicle

#### Grand Bahama and the Northern Bahamas District (Abaco & Bimini) Divisional Breakdown 2022

**Sub Total** 

TOTAL

#### Family Islands District (Central & Southern Bahamas) Reported Crime Statistics - 2022 vs 2021

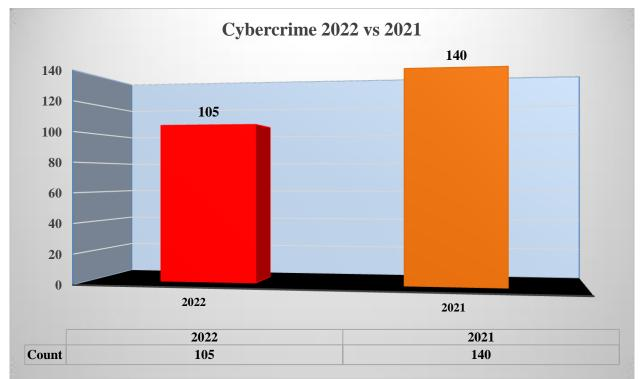
Crimes Against the Person	2022	2021	% CHANGE
Murder	3	3	0
Attempted Murder	0	1	N/A
Manslaughter	1	0	N/A
Rape	5	4	25
Attempted Rape	0	1	N/A
Unlawful Sexual Intercourse	11	12	-8
Armed Robbery	5	3	67
Robbery	2	1	100
Attempted Robbery	0	1	N/A
Sub-Total	27	26	4
Crimes Against the Property	2022	2021	% CHANGE
Burglary	7	13	-46
Housebreaking	89	78	14
Shopbreaking	55	54	2
Stealing	100	120	-17
Stealing from Vehicle	9	6	50
Stolen Vehicle	4	4	0
Sub-Total	264	275	-4
Total	291	301	-3

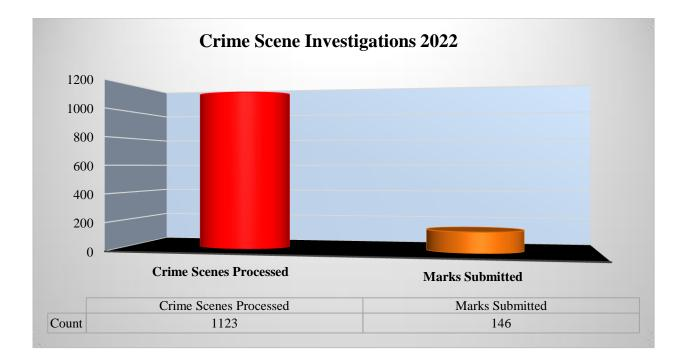
Crimes Against the Person	AC	AN	BE	СІ	EL	EX	IN	LI	М	RC	SS	Total
Murder	0	1	0	0	1	1	0	0	0	0	0	3
Attempted Murder	0	0	0	0	0	0	0	0	0	0	0	0
Manslaughter	0	1	0	0	0	0	0	0	0	0	0	1
Rape	0	2	0	0	3	0	0	0	0	0	0	5
Attempted Rape	0	0	0	0	0	0	0	0	0	0	0	0
Unlawful Sex	0	4	1	0	5	1	0	0	0	0	0	11
Armed Robbery	0	3	0	1	1	0	0	0	0	0	0	5
Robbery	0	0	0	0	2	0	0	0	0	0	0	2
Attempted Robbery	0	0	0	0	0	0	0	0	0	0	0	0
Sub Total	0	11	1	1	12	2	0	0	0	0	0	27
Crimes Against the Property	AC	AN	BE	CI	EL	EX	IN	LI	М	RC	SS	Total
Burglary	0	4	1	0	0	0	0	1	1	0	0	7
Housebreaking	1	17	0	7	43	15	0	6	0	0	0	89
Shopbreaking	0	13	0	3	20	14	2	2	0	0	1	55
Stealing	0	34	1	5	34	21	1	3	0	0	1	100
Stealing from Vehicle	0	2	0	0	3	1	1	1	0	0	1	9
Stolen Vehicle	0	1	0	0	1	1	0	1	0	0	0	4
			_		101	50	4	14	1	0		264
Sub Total	1	71	2	15	101	52	4	14	1	U	3	204

# Family Islands Divisional Breakdown 2022 (Central & Southern Bahamas)

# Cybercrime

In 2022, cybercrimes decreased by 25% with 105 cases, compared to 140 in 2021. These cases include libel, hacking, extortion, computer misuse, threats and so on.





# Illegal Firearm Discovery and Seizure 2022

Illegal Firearm Discovery/Seizure - Firearm Type								
Pistol	Revolver	Rifle	Shotgun	Total				
280	22	38	30	370				

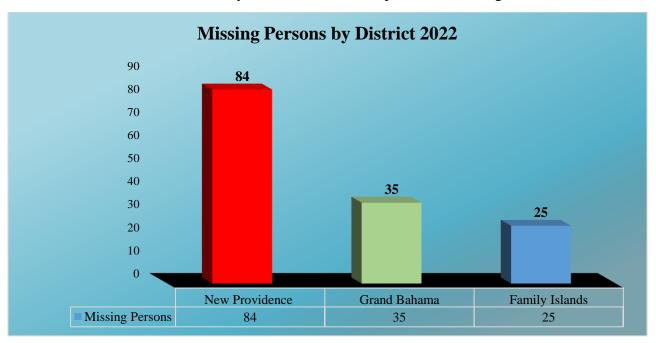
Firearm Discovery/Seizure By Division					
Unit	Firearm				
Airport	3				
Cable Beach	0				
Central	34				
Eastern	15				
Fox Hill	12				
Northeastern	47				
Northwestern	19				
Paradise Island	3				
South Central	53				
Southeastern	31				
Southern	39				
Southwestern	43				
Western	9				
Airport GB	1				
Central GB	10				
Eight Mile Rock GB	3				
Northeastern GB	1				
Southwestern GB	4				
West End GB	7				
Abaco	18				
Bimini	4				
Eleuthera	9				
Exuma	3				
Inagua	1				
DEU	0				
Andros	1				
Total	370				

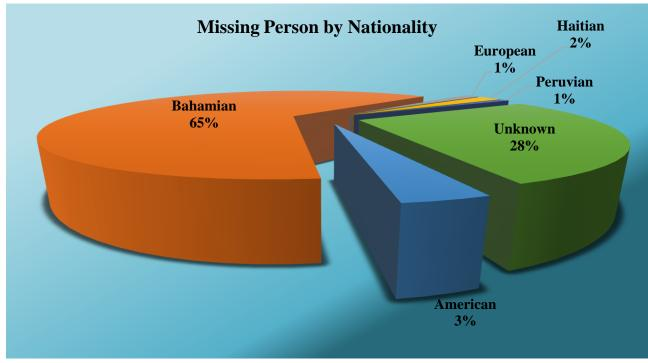
	Type of Drugs	Grand Total
	Cocaine	1,137.10 lbs
	Hashish	12.91 lbs
	Marijuana	9,659.86 lbs
	Hydroponic Marijuana	417.45 lbs
	Marijuana Plants	45,349 plants
	Marijuana Cookies	2 packages 34 loose
	Marijuana Cookie Crumbs	1 oz.
	Marijuana Sugar	<b>1.88 oz.</b>
	Marijuana Candies	4 packages 1 candy bar
53	Marijuana Brownie	15 brownies
- 202	Marijuana Rice Krispies	13 rice krispy
embei	Marijuana Gummie-bears	4 packages 10 loose
January - December 2022	Marijuana Gummies	47 packages 41 loose
ary	Marijuana Cherry Bomber Gummies	26 packages
anu	Marijuana Sour Patch Gummies	9 packages
Ē	Marijuana Cakes	2 cakes
	Marijuana Vape Pen	16 vape pens
	Marijuana Cigarette	8 cigarettes
	Marijuana Nerd Candy	2 packages
	Amphetamine Tablets	114 tablets
	Methamphetamine Tablets	401 tablets
	Ecstasy Tablets	-
	Methylendioxyamphetamine Tablet	4 tablets
	Total Cases	1,197
	Cases Prosecuted	822
	Persons Arrested	1,336
	Persons Charged	1,061
	Persons Not Charged	275

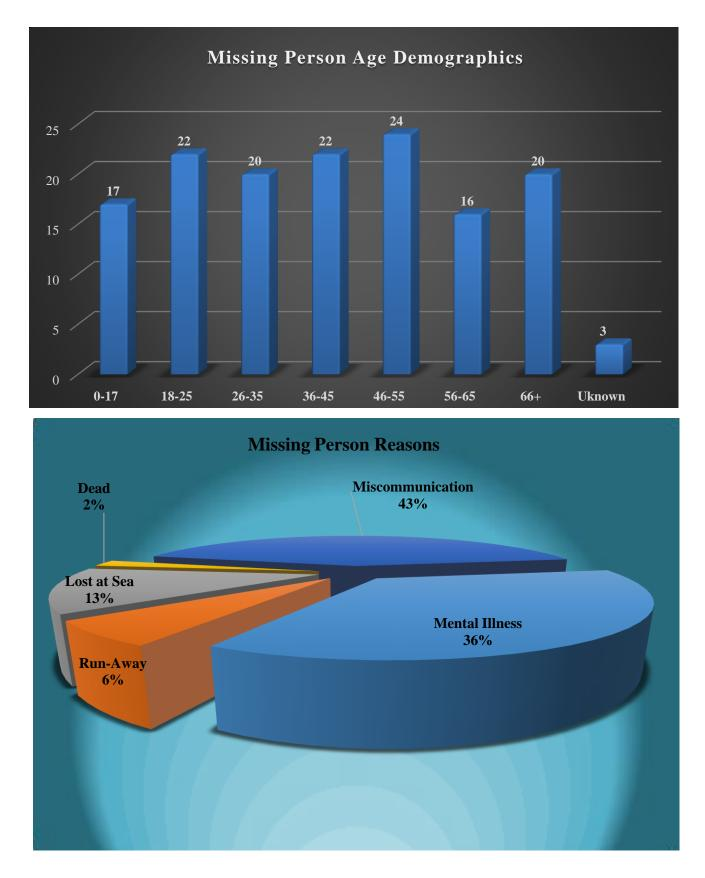
## **Dangerous Drugs Discoveries, Seizures and Arrests 2022**

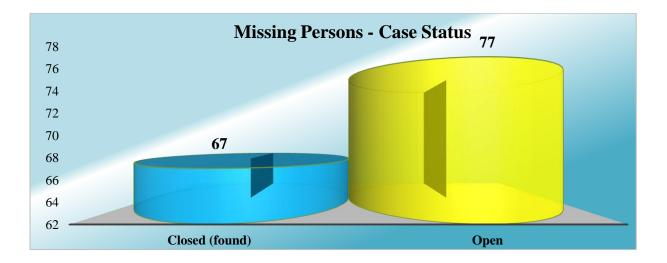
#### **Missing Persons**

The Royal Bahamas Police Force investigated 144 cases of missing persons throughout the Commonwealth of The Bahamas. A total of 67 cases have been solved and the missing individuals were found safe. Seventy-seven cases remain open under investigation.









#### Other Police Activities All Bahamas 2022

Other Activities	2022	2021	% CHANGE
Police Field Check Patrols	25,200	26,625	-5
Assistance Requested	5,582	3,219	73
Persons Searched	261	337	-23
Electronic Monitoring Breach	193	215	-10
Breach of Bail – Witness Tampering	31	1	3000
Breach of Bail – Fail to sign in	0	14	N/A
Police Stop and Search	1,631	1,415	15
Alarm Activation	554	648	-15
Fire Alarms	70	87	-20
Road Checks	1,110	852	30
Search Warrants Executed	663	714	-7
Grand Total	35,295	34,127	3

Other Community Activities	2022	2021	% CHANGE
Police Escorts	2,605	2,144	22
Police Visits	13,282	18,346	-28
School Visits	1,947	1,374	42
Community Policing Initiatives	2,691	2,459	9
Grand Total	20,525	24,323	-16

## **Complaints Against Police Officers 2022**

				Complair	nts Again	st Po	lice Officers					
(	C <mark>ase</mark> I	Гуре		2022			2021	%	% CHANGE			
	Civili	ans		1	70		234	-27				
	Poli	ce		5	58		93		-38			
(	Corrup	otion			7		7		0			
	Total						334		-30			
				Case St	atus - Ci	vilia	n Matters					
Under Investigation		Complaint Unfound		led Subjudice		Civil Action Advised/ Warning		Compensation	Pending Trial	Total		
106		21	28		1			0	8	170		
			Ca	se Statu	s – Polico	e Int	ernal Matte	rs				
Under Investigation		arge / uittal	Withdra No Further	ntorm		nally	Conviction	n Unfounded/ Unsubstantiated Insufficient Evidence	/ Before Tribunal	Total		
15	2	4	3		4	ļ	16	1	15	58		
			Case	e Status -	- Police	Corr	uption Mat	ters				
Under Investigation Complaint Withdrawn				Unfounded/ Unsubstantiated/ Insufficient Evidenc			Before Tribunal	Total				
5 0				0			2	7				

Fire Calls – All Bahamas											
Type of Call	2022	2021	% Change								
Building	145	165	-12								
Vehicles	192	191	1								
Bush	103	164	-37								
Special Service	42	33	27								
False Alarms	255	295	-14								
Boat	13	5	160								
Bomb Threat	1	1	0								
Electrical	57	82	-30								
Rubbish	206	310	-34								
Miscellaneous	22	21	5								
Aircraft	28	0	N/A								
Alarm Activation	71	6	1083								
Total Calls	1,135	1,273	-11								
Total Estimated Damages	\$5,557,780.00	\$23,030,610.00	-76								

Fire Calls –	All Bahamas
--------------	-------------

	Fire Calls – Breakdown												
Category	2022	2021	% Change										
Death by Fire	1	8	-88										
Fire Injuries	14	19	-26										
Investigated Fires	151	200	-25										
Arson Matters	97	112	-13										
Extrication	15	19	-21										
Family Island Fires	11	0	N/A										
Family Island Deaths	1	0	N/A										
Family Island Injuries	0	0	N/A										
Major Fires	0	4	N/A										
Accidental Fires	26	48	-46										
<b>Insured Estimated Damages</b>	\$2,393,910.00	\$17,228,360.00	-86										
Uninsured Estimated Damages	\$3,163,870.00	\$5,802,250.00	-45										

# Miscellaneous Incidents All Bahamas 2022 vs 2021

Miscellaneous Incidents – All Bahamas											
Category	2022	2021	% CHANGE								
Alarm Activation	545	648	-16								
Assault	2,107	1,807	17								
Assault Police Officer	147	133	11								
Attempted Breaking	92	105	-12								
Attempted Stealing	93	119	-22								
Bomb Threat	13	3	333								
Causing Damage	1,705	1,703	0								
Causing Harm	1,148	1,264	-9								
Child Abuse	60	64	-6								
Child Neglect	45	22	105								
Disturbance	1,501	1,276	17								
Gunshot Reports	1,253	1,271	-1								
Lost Passport	1,353	1,256	8								
Loud Music	106	98	8								
Stealing from Vehicle (Minor)	598	1,100	-46								
Stealing (Minor)	1,540	1,610	-4								
Sudden Death (Natural Causes)	1,230	1,445	-15								
Threats of Death	1,180	1,099	7								
Threats of Harm	1,030	935	10								
Wounding	83	80	4								
TOTAL	15,829	16,038	-1								

									7.11							
	A	СВ	С	E N	Aiscell FH	laneous NE	s Incid	ents – PI	- Police SC	e Divisi SE	ons S	SW	W	GB	FI	Total
Category	A	CD	C		<b>FII</b>			11	SC	SE	Ö	5 **	vv	GD	<b>F1</b>	Total
Alarm Activation	1	12	3	3	1	14	5	23	0	2	3	6	5	433	34	545
Assault	4	50	122	132	58	202	109	48	233	157	159	299	52	210	272	2,107
Assault Police Officer	3	1	12	5	2	7	16	4	9	6	3	17	2	47	13	147
Attempted Breaking	0	0	3	8	3	10	9	0	9	10	3	10	4	11	12	92
Attempted Stealing	0	6	5	8	3	7	5	0	4	11	1	23	2	12	6	93
Bomb Threat	0	0	1	0	0	2	2	0	0	0	0	0	0	2	6	13
Causing Damage	8	62	85	101	56	138	83	18	129	183	100	224	40	284	194	1,705
Causing Harm	3	12	45	33	27	71	53	15	145	98	65	112	13	242	214	1,148
Child Abuse	0	0	2	9	3	4	1	0	6	3	1	12	2	7	10	60
Child Neglect	0	3	0	1	0	7	3	1	0	8	1	8	1	5	7	45
Disturbance	7	21	26	70	28	52	54	40	34	75	64	106	28	637	259	1,501
Gunshots Report	0	17	58	39	72	233	96	0	177	136	170	155	27	53	20	1,253
Lost Passport	12	25	36	115	58	68	43	15	91	122	59	225	49	302	133	1,353
Loud Music	0	10	0	5	2	2	5	0	1	3	1	21	13	30	13	106
Stealing from Vehicle (Minor)	2	56	60	62	27	70	30	7	38	53	17	71	20	63	22	598
Stealing (Minor)	15	73	74	113	61	141	77	33	110	251	76	224	34	157	101	1,540
Sudden Death (Natural Causes)	1	29	42	82	50	128	25	6	84	144	50	140	32	236	181	1,230
Threats of Death	5	21	76	94	52	93	57	16	105	127	93	164	37	126	114	1,180
Threats of Harm	1	35	54	85	29	98	43	37	84	94	53	151	19	106	141	1,030
Wounding	0	0	7	18	0	8	8	0	10	7	9	16	0	0	0	83
Total	62	433	711	983	532	1,355	724	263	1,269	1,490	928	1,984	380	2,963	1,752	15,829

# Miscellaneous Incidents – Divisional Breakdown All Bahamas 2022

#### Domestic Related Cases All Bahamas 2022 vs 2021

Domestic Related Cases	2022	2021	% CHANGE
Murder	6	8	-25
Attempted Murder	6	5	20
Assault	553	792	-30
Assault with a deadly weapon	46	71	-35
Assistance Requested	507	321	58
Causing Damage	186	272	-32
Causing Harm	328	466	-30
Disturbance	129	190	-32
Domestic Reports (General)	498	585	-15
Fighting	8	15	-47
Grievous Harm	11	17	-35
Harassment	82	86	-5
Shooting	0	1	N/A
Stabbing	11	16	-31
Threat of Arson	4	13	-69
Threat of Harm	123	161	-24
Threat of Death	197	232	-15
Trespassing	15	16	-6
Wounding	1	16	-94
TOTAL	2711	3283	-17

# Domestic Related Cases Divisional Breakdown

Domestic Related Cases	Α	CB	С	E	FH	NE	NW	PI	SC	SE	S	SW	W	GB	FI	Total
Murder	0	0	0	0	0	0	0	0	0	0	0	6	0	0	0	6
Attempted Murder	0	0	0	0	0	0	0	0	0	0	0	0	0	6	0	6
Assault	5	46	51	182	0	0	0	0	0	0	0	0	0	152	117	553
Assault with a deadly weapon	0	0	0	3	0	0	0	0	0	0	0	0	0	0	43	46
Assistance Requested	0	0	0	0	54	0	0	0	0	0	0	0	0	179	274	507
Causing Damage	0	0	0	0	0	29	80	33	4	0	0	0	0	0	40	186
Causing Harm	0	0	0	0	0	98	0	0	0	0	0	0	0	202	28	328
Disturbance	0	0	0	0	0	0	0	0	129	0	0	0	0	0	0	129
Domestic Reports	0	0	0	0	0	0	0	0	80	289	89	40	0	0	0	498
Fighting	0	0	0	0	0	0	0	0	0	0	0	8	0	0	0	8
Grievous Harm	0	0	0	0	0	0	0	0	0	0	0	11	0	0	0	11
Harassment	0	0	0	0	0	0	0	0	0	0	0	82	0	0	0	82
Shooting	0	0	0	0	0	0	0	0	0	0	0	0	0	0	0	0
Stabbing	0	0	0	0	0	0	0	0	0	0	0	11	0	0	0	11
Threat of Arson	0	0	0	0	0	0	0	0	0	0	0	4	0	0	0	4
Threat of Harm	0	0	0	0	0	0	0	0	0	0	0	123	0	0	0	123
Threat of Death	0	0	0	0	0	0	0	0	0	0	0	174	23	0	0	197
Trespassing	0	0	0	0	0	0	0	0	0	0	0	0	15	0	0	15
Wounding	0	0	0	0	0	0	0	0	0	0	0	0	1	0	0	1
Total	5	46	51	185	54	127	80	33	213	289	89	459	39	539	502	2711

## Police Involved Shootings All Bahamas 2022

Encounters with Armed Suspects							
Incidents 2022 2021 % CHANGE							
Police Involved Shootings	16	20	-20				

	Encounters with Armed Suspects by Division 2022 VS 2021															
Year	YearACBCEFHNENWPISCSESSWWGBFITotal															
2022	0	0	1	2	0	2	2	0	3	4	0	2	0	0	0	16
2021	0	0	0	0	2	1	1	0	5	3	2	3	0	3	0	20

	Status of Armed Suspect 2022								
Status20222021% CHANGE									
Deceased	10	11	-9						
Injured	6	9	-33						

# Suicide Incidents 2022

Category	2022	2021	% CHANGE
Suicide	8	6	33
Attempted Suicide	43	39	10

Category	New Providence	Grand Bahama	Family Island	Total
Suicide	6	1	1	8
Attempted Suicide	35	4	4	43

Suicide by Gender									
Age Range	Males		Females		Total				
nge kunge	2022	2021	2022	2021	2022	2021			
0-17	1	0	0	0	1	0			
18-30	1	3	1	0	2	3			
31-45	0	0	0	0	0	0			
46-60	1	1	1	0	2	1			
61 & Older	1	2	0	0	1	2			
Unknown	2	0	0	0	2	0			
Total	6	6	2	0	8	6			

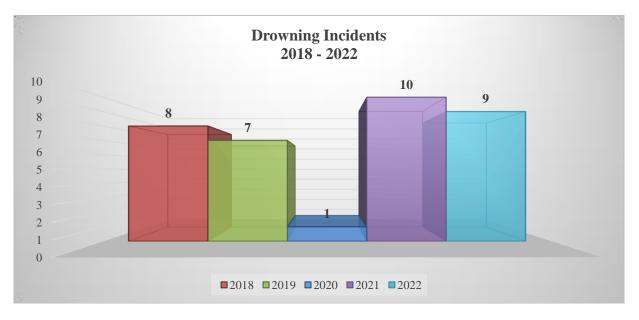
Attempted Suicide by Gender										
Age Range	Males		Fen	ales	Total					
	2022	2021	2022	2021	2022	2021				
0-17	2	2	8	3	10	5				
18-30	8	7	4	10	12	17				
31-45	5	4	1	3	6	7				
46-60	2	5	2	3	4	8				
61 & Older	4	0	0	0	4	0				
Unknown	5	1	2	1	7	2				
Total	26	19	17	20	43	39				

## Drowning Incidents 2022 vs 2021

Category	2022	2021	% Change
Drowning	9	10	-10%

Category	2022	2021	2020	2019	2018
Drowning	9	10	1	7	8

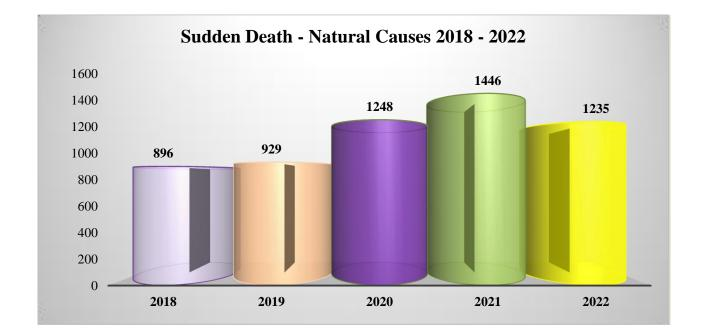
	Drownings by Gender										
	Μ	ales	Fen	nales	Total						
Age Range	2022 2021		2022	2022 2021		2021					
0-17	3	0	0	0	3	0					
18-30	1	2	0	0	1	2					
31-45	0	1	0	0	0	1					
46-60	0	2	0	0	0	2					
61 & Older	1	2	2	1	3	3					
Unknown*	2	2	0	0	2	2					
Total	7	9	2	1	9	10					



# Sudden Death – Natural Causes 2022 vs 2021

Incident	2022	2021	% CHANGE
Sudden Death (Natural Causes)	1,235	1,446	-15

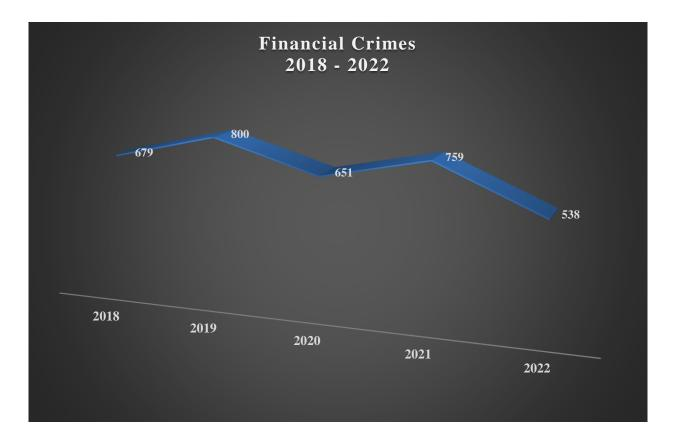
Incident	2022	2021	2020	2019	2018
Sudden Death (Natural Causes)	1,235	1,446	1,248	929	896

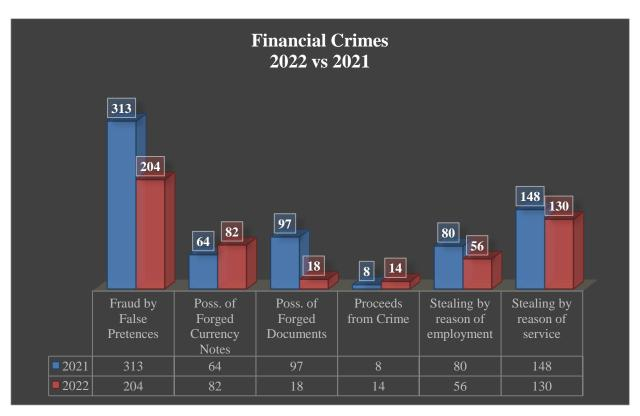


# Financial Crimes 2022 vs 2021

Incident	2022	2021	% Change
Bribery	0	2	N/A
Extortion	10	8	25
Falsification of Accounts	3	3	0
Forgery	15	25	-40
Fraud by False Pretences	204	313	-35
Possession of Forged Currency Notes	82	64	28
Possession of Forged Documents	18	97	-81
Proceeds from Crime	14	8	75
Stealing by reason of employment	56	80	-30
Stealing by reason of service	130	148	-12
Uttering Forged Currency Notes	4	9	-56
Uttering Forged Documents	2	2	0
Sub-Total	538	759	-29

Incident	2022	2021	2020	2019	2018
Bribery	0	2	1	3	1
Extortion	10	8	12	12	6
Falsification of Accounts	3	3	1	1	1
Forgery	15	25	5	10	17
Fraud by False Pretences	204	313	245	281	217
Possession of Forged Currency Notes	82	64	59	92	75
Possession of Forged Documents	18	97	46	32	27
Proceeds from Crime	14	8	12	22	32
Stealing by reason of employment	56	80	60	108	106
Stealing by reason of service	130	148	208	225	191
Uttering Forged Currency Notes	4	9	2	10	2
Uttering Forged Documents	2	2	0	4	4
Sub-Total	538	759	651	800	679

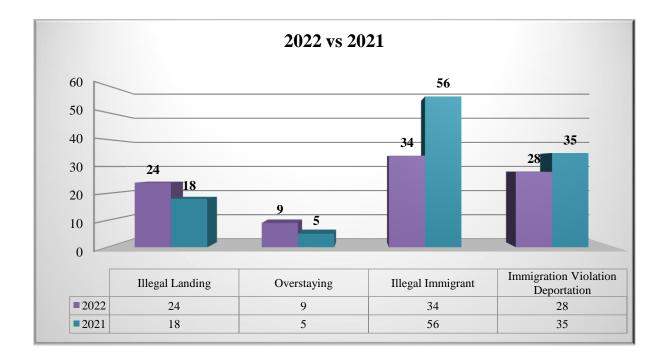




# Immigration Violations 2022 vs 2021

Category	2022	2021	% Change
Illegal Landing	24	18	33
Overstaying	9	5	80
Illegal Immigrant	34	56	-39
Immigration Violation - Deportation	28	35	-20
Total	95	114	-17

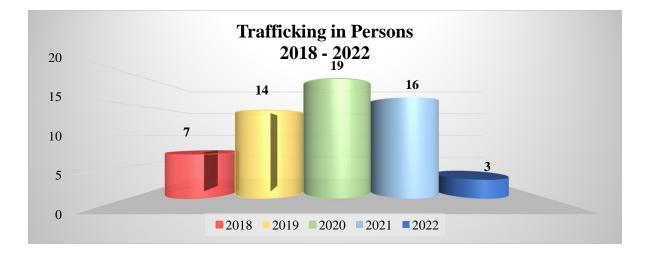
Incident	2022	2021	2020	2019	2018
Illegal Landing	24	18	10	17	3
Overstaying	9	5	3	11	2
Illegal Immigrant	34	56	34	38	31
Immigration Violation - Deportation	28	35	25	40	47
Total	95	114	72	106	83



## Trafficking in Persons 2022 vs 2021

Category	2022	2021	% Change
Trafficking in Persons	3	16	-81

Incident	2022	2021	2020	2019	2018
Trafficking in Persons	3	16	19	14	7





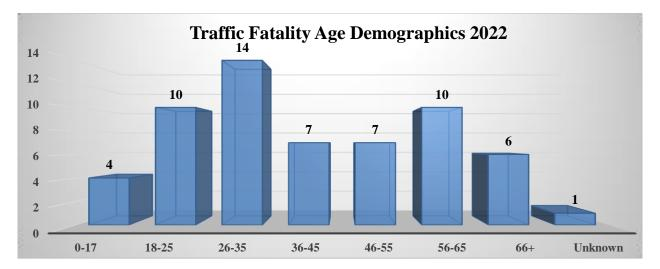
#### Traffic Incidents All Bahamas 2022

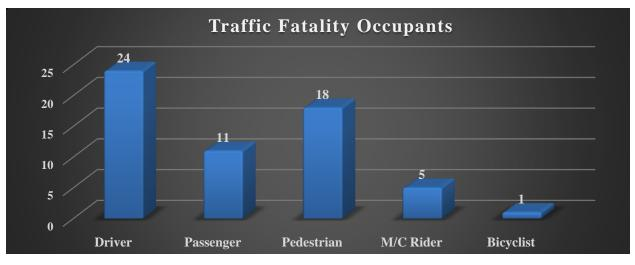
Fixed Penalty Notices – All Bahamas				
Category	2022	2021	% CHANGE	
Fixed Penalty Notices	23,815	31,924	-25	

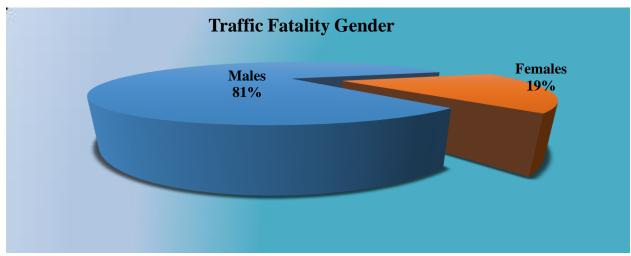
Road Accident Reports					
Category	2022	2021	% CHANGE		
Fatal Accidents	59	46	28		
Damage only	6,947	6,260	11		
Hit & Run	1,377	1,239	11		
Minor Injuries	2,077	1,844	13		
Serious Injuries	126	139	-9		
Total	10,586	9,528	11		

Victims of Fatal Accidents				
Category	2022	2021	% CHANGE	
Fatal Crash Victims	59	46	28	

Road Accident Reports by District					
Accident Type	New Providence	Grand Bahama	Family Islands	Total	
Fatality	34	14	11	59	
Damage only	5,913	749	285	6,947	
Hit & Run	1,257	90	30	1,377	
Minor Injuries	1,660	263	154	2,077	
Serious Injuries	26	43	57	126	







Course/Seminar	Number of Officers
	Trained
IBM 12	39
BAIC Security Officers Training	33
NCIA Course	30
Bahamas Immigration Department Drill	176
Tactical Course	40
Driving Course RBDF	12
Marcos Alert Course	12
Bahamas Department of Immigrations Firearms Training	90
Forensic Financial Investigative Training	14
ATF Seminar	21
Digital Intelligence	10
NIA Seminar	24
FBI Active Shooter Workshop	36
Crimes Against Children/ Child Sex Abuse	17
Non-Lethal Weapon Workshop	25
Solutions and Training for Frontline Officers	24
Probationers Fire Training (F Squad)	19
Security Officers Course (Ministry of Works personnel)	27
Inter-Agency Drill Instructors Course	11
VIP Protection Course	36
Shot Spotter	28
Bahamas Prison Services Recruit Firearms Training	100
School Resource Officers Course	26
Security Officers Course (Ministry of Education)	29
Fire Appliance/ Driving Course	8
Medical and Control Tactics	30
Sub Officers Station Duties & Procedures Seminar (Band)	26
First Aid Seminar	19
Training Techniques Seminar	11
Total	973
In-house Training	
Recruit Training A, B, C, D, E, Squads 2021	100
Recruit Training F Squad 2022	20
Recruit Training B, C, D,E, G, Squads 2022	99
Total	219

### Training 2022 Internal, External & International